

Community Health Needs Assessment

Miami County Medical Center - Primary Service Area



February 2013

VVV Research & Development INC. Olathe, KS

# Community Health Needs Assessment Table of Contents

#### Executive Summary

#### 

- a) CHNA Scope & Purpose
- b) Local Collaborating CHNA parties...the identity of any and all organizations with which the organization collaborated and third parties that engaged to assist with the CHNA.
- c) CHNA & Town Hall Research Process... a description of the process & methods used to conduct the CHNA, a description of how the organization considered the input of persons representing the community, and an explanation of the process/criteria used in prioritizing such needs.
- d) Community Profile (Demographics/Economics)... a description of the community served by the facility and how the community was determined. TABS 1-2

#### **Community Health Status**

- a) Town Hall CHNA Findings: Areas of Strengths & Areas to Change and/or Improve."
- b) County Health Area of Future Focus... a prioritized description of all of the community needs identified by the CHNA.
- c) Historical Health Statistics TAB 3-10

#### **Inventory of Existing County Health Resources**

a) Physician Manpower, Health Service Offerings, Detail Inventory of HC providers and Detail Listing local DOH.... a description of the existing health care facilities and other resources within the community available to meet the needs identified through the CHNA.

#### V Detail Exhibits

- a) Patient Origin & Access to Care
- b) Town Hall Attendees, Notes & Feedback... who those persons are (with qualifications)
- c) Public Notice & News
- d) Primary Research Detail

Shaded lines note IRS requirements

# I. Executive Summary

[VVV Research & Development INC]

#### I. Executive Summary

The following report is the Community Health Needs Assessment (CHNA) prepared on behalf of Miami County Medical Center (Primary Service Area) for Miami & Linn Counties KS.

Creating healthy communities requires a high level of mutual understanding and collaboration with community individuals and partner groups. The development of this assessment brings together community health leaders and providers, along with local residents, to research, prioritize county health needs and to document community health delivery successes. This health assessment will serve as the foundation for community health improvement efforts for the next three years. The Patient Protection and Affordable Care Act (ACA) require non-profit hospitals to conduct a CHNA every three years and adopt an implementation strategy to meet the needs identified by the CHNA.

Year 2013 CHNA brings together a variety of health status information. This assessment was coordinated and produced by VVV Research & Development INC. from Olathe, Kansas under the direction of Vince Vandehaar, MBA. Important CHNA benefits for the sponsoring local hospital and health department, as well as for the community, are as follows: 1) Increases knowledge of community health needs and resources, 2) Creates a common understanding of the priorities of the community's health needs, 3) Enhances relationships and mutual understanding between and among stakeholders, 4) Provides a basis upon which community stakeholders can make decisions about how they can contribute to improving the health of the community, 5) Provides rationale for current and potential funders to support efforts to improve the health of the community, 6) Creates opportunities for collaboration in delivery of services to the community and 7) Provides guidance to the hospital and local health department for how they can align their services and community benefit programs to best meet needs.

#### <u>Town Hall Community Health Strengths Cited – Miami County Medical Center</u> <u>Primary Service Area (PSA) Miami / Linn Counties KS</u>

- Proactive service organizations; (Salvation Army etc.)
- Good hospital / doctors and schools. Progressive collaborates with MC health department, Up to date equipment for mammograms
- EMS services
- Clean air, water, environment
- Bike & walking trails
- Access to mental health care (state hospital, Elizabeth Leighton center)
- Dialysis center opening
- Food banks (some food healthy, some not so healthy)
- Health partnership clinics (not county run, Federally qualified health care center
- Access to gyms, Body Maxx... at least one in every town
- IQ health: You can check lab results out of Olathe Health system
- Long-term care
- Good level of breastfeeding

#### <u>CHNA "Health Priorities" Cited – Miami County Medical Center PSA Miami / Linn</u> <u>Counties KS:</u>

	Miami County, KS (MCM Town Hall Community Health Needs Pr			
#	TOPICS	Votes	%	Accum
1	Urgent care services	22	13.1%	13.1%
2	Affordable pharmaceuticals	18	10.7%	23.8%
3	Obesity % too high	18	10.7%	34.5%
4	Walk-in doctor appointments	17	10.1%	44.6%
5	Offer Home Health South of JO CO KS (PT/OT access)	15	8.9%	53.6%
6	Teen pregnancy/births to unwed mothers	14	8.3%	61.9%
7	Increase Immunization rates for children	13	7.7%	69.6%
8	Increase Access to dental care	10	6.0%	75.6%
9	Expand Health education - diabetic, obesity, behavioral risk factors, chronic diseases	9	5.4%	81.0%
Note:	Other needs receiving votes: School Screenings, Sm Centralized HC Data, Low gymusage, CV Rehab, Do Health, Accident rates and safe kid play areas.	0.	•	

#### Key Community Health Needs Assessment Conclusions (Secondary Research)

- KS HEALTH RANKINGS: According to the 2012 RWJ County Health Rankings study, Miami County's highest State of Kansas ranking (of 105 counties) was in Health Behaviors – Tobacco Use, Diet/Exercise, Alcohol Use, and Sexual Activity Life (14<sup>th</sup>). Miami's lowest ranking was in Physical Environment – Environmental Quality (69<sup>th</sup>).
- TAB 1: Miami County's population has grown last 4 years 6.1% (Years 2006-2010). Miami County's median household income is \$60,539, which is higher than state comparison norms and other Critical Access Hospital (CAH) counties. Similarly, Miami also has a larger percentage of people living 200% above the poverty level (78%).
- TAB 2: Miami County has an unemployment rate of 7.90%, higher than the state norm and other CAH counties. The percentage of homeownership is also higher than the state norm and other CAH counties (73.5%). Finally, the average monthly WIC case load (per 1000) is low compared to other CAH counties (16.8 compared to 25.1).
- TAB 3: The poverty status by school enrollment is above other CAH counties (9.7% as compared to 8.3%). A larger number of students from Miami County are completing some college (68% as compared to 59%).

- TAB 4: Miami County's percentage of mothers who initiate breastfeeding is similar to the state norm and other CAH counties (76%). The percent of births where the mother smoked during pregnancy is also similar (15.7%). The percentage of births in Miami County where prenatal care began in the first trimester is higher than the state norm and other CAH counties (84.7%).
- TAB 5: Total hospital inpatient discharges in Miami County have remained level (approx. 3,050) over past 3 years. Linn County discharges have fallen from 1,337 to 1,132 between years 2009 to 2011.
- TAB 6: The number of persons served for mental health has increased over the past few years. Persons served and dollars spent on food and energy assistance have increased substantially from 2009-2011.
- TAB 7: Adult obesity is on par with the state average (30%). The percentage of excessive drinking (14%) and percentage of adults who are binge drinkers (12.9%) are higher than other CAH counties.
- TAB 8: Miami County has a lower rate of uninsured than the state norm and other CAH counties (13%).
- TAB 9: Mortality rates for Miami County are higher than CAH comparison for chronic lower respiratory diseases. Mortality rates for Linn County are higher than CAH comparison for cancer and heart disease.
- TAB 10: The percentage of infants fully immunized at 24 months is lower than the state and other counties (55.7%). Diabetic (85%) and mammography (62%) screenings are right on par with norms.

# II. Methodology

[VVV Research & Development INC]

# II. Methodology a. CHNA Scope and Purpose

The new federal Patient Protection and Affordable Care Act requires that each registered 501(c)3 hospital conduct a Community Health Needs Assessment (CHNA) at least once every three years and adopt a strategy to meet community health needs. Any hospital who has filed a 990 is required to conduct a CHNA. IRS Notice 2011-52 was released in late fall of 2011 to give notice and request comments.

#### JOB #1: Meet/Report IRS 990 Required Documentation

- **1.** a <u>description of the community served</u> by the facility and how the community was determined:
- **2.** a description of the process and methods used to conduct the CHNA:
- **3.** the <u>identity of any and all organizations</u> with which the organization collaborated and third parties that it engaged to assist with the CHNA;
- **4.** a <u>description of how</u> the organization considered the input of persons representing the community (e.g., through meetings, focus groups, interviews, etc.), who those persons are, and their qualifications;
- **5.** a <u>prioritized description of all of the community needs identified by the CHNA and an explanation of the process and criteria used in prioritizing such needs; and</u>
- **6.** a <u>description of the existing health care facilities and other resources within the community</u> available to meet the needs identified through the CHNA.

Section 501(r) provides that a CHNA must take into account input from persons who represent the broad interests of the community served by the hospital facility, including individuals with special knowledge of or expertise in public health. Under the Notice, the persons consulted must also include: Government agencies with current information relevant to the health needs of the community and representatives or members in the community that are medically underserved, low-income, minority populations, and populations with chronic disease needs. In addition, a hospital organization may seek input from other individuals and organizations located in or serving the hospital facility's defined community (e.g., health care consumer advocates, academic experts, private businesses, health insurance and managed care organizations, etc.).

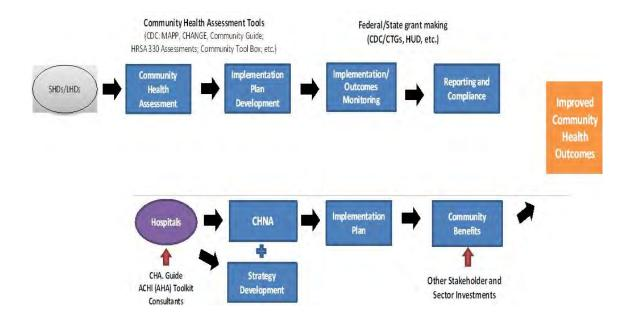
#### JOB #2: Making a CHNA Widely Available to the Public

The Notice provides that a CHNA will be considered to be "conducted" in the taxable year that the written report of the CHNA findings is made widely available to the public. The Notice also indicates that the IRS intends to pattern its rules for **making a CHNA** "widely available to the public" after the rules currently in effect for Form 990. Accordingly, an organization would make a **facility's written report** widely available by posting the final report on its website either in the form of (1) the report itself, in a readily accessible format, or (2) a link to another organization's website, along with instructions for accessing the report on that website. The Notice clarifies that an organization must post the CHNA for each facility until the date on which its subsequent CHNA for that facility is posted.

#### JOB #3: Adopt an Implementation Strategy by Hospital

Section 501(r) requires a hospital organization to adopt an implementation strategy to meet the needs identified through each CHNA. The Notice defines an "implementation strategy" as a written plan that addresses each of the needs identified in a CHNA by either (1) describing how the facility plans to meet the health need, or (2) identifying the health need as one that the facility does not intend to meet and explaining why the facility does not intend to meet it. A hospital organization may develop an implementation strategy in collaboration with other organizations, which must be identified in the implementation strategy. As with the CHNA, a hospital organization that operates multiple hospital facilities must have a separate written implementation strategy for each of its facilities.

Great emphasis has been given to work hand-in-hand with leaders from both hospitals and the local county health department. A common approach has been adopted to create the CHNA, leading to aligned implementation plans and community reporting.



#### IRS Notice 2011-52 Overview

### Applicability of CHNA Requirements to "Hospital Organizations"

The CHNA requirements apply to "hospital organizations," which are defined in Section 501(r) to include (1) organizations that operate one or more state-licensed hospital facilities, and (2) any other organization that the Treasury Secretary determines is providing hospital care as its principal function or basis for exemption.

Under Section 501(r), a hospital organization is required to conduct a CHNA for each of its hospital facilities once every three taxable years. The CHNA must take into account input from persons representing the community served by the hospital facility and must be made widely available to the public. The CHNA requirements are effective for taxable years beginning after March 23, 2012. As a result, a hospital organization with a June 30 fiscal year end must conduct an initial CHNA for each of its hospital facilities by June 30, 2013, either during the fiscal year ending June 30, 2013 or during either of the two previous fiscal years.

#### **Determining the Community Served**

A CHNA must identify and assess the health needs of the **community served** by the hospital facility. Although the Notice suggests that geographic location should be the primary basis for defining the community served, it provides that the organization may also take into account the target populations served by the facility (e.g., children, women, or the aged) and/or the facility's principal functions (e.g., specialty area or targeted disease). A hospital organization, however, will not be permitted to define the community served in a way that would effectively circumvent the CHNA requirements (e.g., by excluding medically underserved populations, low-income persons, minority groups, or those with chronic disease needs).

#### Persons Representing the Community Served

Section 501(r) provides that a CHNA must take into account input from **persons who represent the broad interests of the community** served by the hospital facility, including individuals <u>with special knowledge of or expertise in public health.</u> Under the Notice, the persons consulted must also include: (1) government agencies with current information relevant to the health needs of the community and (2) representatives or members of medically underserved, low-income, and minority populations, and populations with chronic disease needs, in the community. In addition, a hospital organization may seek input from other individuals and organizations located in or serving the hospital facility's defined community (e.g., health care consumer advocates, academic experts, private businesses, health insurance and managed care organizations, etc.).

Required Documentation

The Notice provides that a hospital organization will be required to separately document the CHNA for each of its hospital facilities in a written report that includes the following information: 1) a description of the community served by the facility and how the community was determined; 2) a description of the process and methods used to conduct the CHNA; 3) the identity of any and all organizations with which the organization collaborated and third parties that it engaged to assist with the CHNA; 4) a description of how the organization considered the input of persons representing the community (e.g., through meetings, focus groups, interviews, etc.), who those persons are, and their qualifications; 5) a prioritized description of all of the community needs identified by the CHNA and an explanation of the process and criteria used in prioritizing such needs; and 6) a description of the existing health care facilities and other resources within the community available to meet the needs identified through the CHNA.

#### Making a CHNA Widely Available to the Public

The Notice provides that a CHNA will be considered to be "conducted" in the taxable year that the written report of the CHNA findings is made widely available to the public. The Notice also indicates that the IRS intends to pattern its rules for making a CHNA "widely available to the public" after the rules currently in effect for Forms 990. Accordingly, an organization would make a facility's written report widely available by posting on its website either (1) the report itself, in a readily accessible format, or (2) a link to another organization's website, along with instructions for accessing the report on that website. The Notice clarifies that an organization must post the CHNA for each facility until the date on which its subsequent CHNA for that facility is posted.

#### **How and When to Adopt an Implementation Strategy**

Section 501(r) requires a hospital organization to adopt an implementation strategy to meet the needs identified through each CHNA. The Notice defines an "implementation strategy" as a written plan that addresses each of the needs identified in a CHNA by either (1) describing how the facility plans to meet the health need, or (2) identifying the health need as one that the facility does not intend to meet and explaining why the facility does not intend to meet it. A hospital organization may develop an implementation strategy in collaboration with other organizations, which must be identified in the implementation strategy. As with the CHNA, a hospital organization that operates multiple hospital facilities must have a separate written implementation strategy for each of its facilities.

Under the Notice, an implementation strategy is considered to be "adopted" on the date the strategy is approved by the organization's board of directors or by a committee of the board or other parties legally authorized by the board to act on its behalf. Further, the formal adoption of the implementation strategy must occur by the end of the same taxable year in which the written report of the CHNA findings was made available to the public. For hospital organizations with a June 30 fiscal year end, that effectively means that the organization must complete and appropriately post its first CHNA no later than its fiscal year ending June 30, 2013, and formally adopt a related implementation strategy by the end of the same tax year. This final requirement may come as a surprise to many charitable hospitals, considering Section 501(r) contains no deadline for the adoption of the implementation strategy.

10

# II. Methodology

## b. Collaborating CHNA Parties

Working together to improve community health takes collaboration. Listed below is an in depth profile of the local hospitals and health department CHNA partners:

### **Miami County Medical Center**

2100 Baptiste Drive Paola, Kansas 66071 913-294-2327 COO Jerry Wiesner

Miami County Medical Center (MCMC) is a member of the Olathe Health System (OHS). MCMC's mission and vision is the same as OHS.

#### Mission

MCMC is focused on improving the health of all individuals in the communities we serve by providing compassionate, quality healthcare in an environment of trust and collaboration.

#### **Vision**

MCMC is committed to be the premier healthcare provider and employer throughout the communities we serve.

Miami County Medical Center has a 39-bed license and offers a 24-hour emergency care center staffed by certified emergency professionals. We also specialize in providing quality care in numerous sub-specialties, including general surgery, orthopedics, cardiology, podiatry and family medicine. MCMC was named a Top Performer by The Joint Commission, the nation's leading accreditor for healthcare organizations, for the treatment of conditions like heart attack, heart failure, pneumonia and stroke. MCMC is one of just eight hospitals in Kansas to receive this distinction.

In addition, MCMC has recently earned Emergent Stroke Ready designation from the American Heart Association. This means that we can diagnose, treat and transfer patients, if necessary, who are experiencing stroke-like symptoms. For every minute that a stroke patient does not get to a stroke designated facility, that person loses 1.0 million neurons and ages by three weeks.

Miami County Medical Center believes patients are special. For the third consecutive year, Miami County Medical Center was awarded this honor for its commitment to excellence in patient care.

#### **Services and Specialties**

As a member of Olathe Health System, MCMC has access to numerous health delivery areas such as primary care, cardiac, oncology, surgery, diagnostic imaging, rehabilitation, home health and hospice care.

Allergy & Asthma Neurology
Arthritis & Rheumatology Neurosurgery

Bariatric Surgery (Weight Loss) Obstetrics/Gynecology Blood Disorders (Hematology) Oncology

Breast Care Ophthalmology

Cancer Care (Oncology) Orthopedics & Sports Medicine

Cardiac and Pulmonary Rehab Pain Management Cardiovascular Care (Heart) Pediatrics

Cardiovascular Care (Heart) Pediatrics
Critical / Intensive Care Pharmacy

Dermatology Physical Medicine and Rehabilitation
Diabetes Care Plastic & Reconstructive Surgery

Doctors Who Deliver Babies Podiatry
Ear, Nose & Throat (Otolaryngology) Pulmonology
Emergency Medicine Radiation Oncology

Endocrinology Radiology

Family Medicine Rehabilitation Services (Physical, Occupational, Speech)

Gastroenterology Rheumatology Hand Surgery Sinus Care Hematology Skin Rejuvenation Home Healthcare Sleep Disorders Hospice Stroke Care Infectious Disease Surgery Infertility (Reproductive Endocrinology) Urgent Care Internal Medicine Urology Joint Replacement Vascular Surgery

Joint Replacement Vascular Surgery
Laboratory Vein Care Center
Mammography Women's Health

Migraine Surgery Wound Care and Hyperbaric Medicine

Nephrology

#### **Miami County Health Department**

#### Office Location: Office Hours:

Miami County Health Department 1201 Lakemary Drive Paola, KS 66071 8:00 a.m. to noon & 1:00 p.m. to 4:30 p.m. Monday, Tuesday, Thursday, Friday

8:00 a.m. to noon & 1:00 p.m. to 5:30 p.m.

Director Rita McKoon Wednesday

#### **Contact Information:**

Phone: 913-294-2431 Fax: 913-294-9506

**Department Function:** The role of the Community Health Department is to provide leadership to the public health and medical communities in a coordinated effort to detect, respond to, and prevent illness. Programs administered by the Health Department include

- Family Planning
- Immunizations
- Women, Infant, & Children (WIC)
- Day Care Licensing
- Kan-Be-Healthy Screenings
- Healthy Start

Weekly schedule of services provided:

- Tuesday and Thursday-8:00 a.m. to noon and 1:00 p.m. to 4:00 p.m.
  - o Walk-In Services
    - Blood Pressure and Pulse
    - Hemoglobin
    - Urinalysis
    - Blood Sugar
    - Injections (with doctor's order)
    - General Counseling
    - Immunizations
    - TB testing one ONLY on Tuesday 8-12 and 1-4 and Wednesday 4-5:30
- Wednesday
  - o Walk-In Services 4:00 to 5:30 p.m.
  - o Family Planning Services 4:00 to 5:30 p.m.
- Thursday-8:00 a.m. to noon and 1:00 p.m. to 4:00 p.m.
  - o Walk-In Services; No TB, No Family Planning
- Friday-8:00 a.m. to noon and 1:00 p.m. to 4:00 p.m.
  - o Family Planning Services

#### **WIC Office:**

Phone: 913-294-9520 Fax: 913-294-9506

Office Hours: Tuesday, Wednesday, Thursday 8:00 a.m. to noon and 1:00 p.m. to 4:30 p.m.

### II. Methodology

### **b. Collaborating CHNA Parties (continue)**

#### **Consultant Qualifications**



#### **VVV** Research & Development, Inc.

Company Profile: 601 N. Mahaffie, Olathe, KS 66061-6431 (913) 302-7264

#### **VINCE VANDEHAAR, MBA**

#### Principal Consultant & Owner of VVV Research & Development, Inc.

VVV Research & Development, Inc. was incorporated on May 28<sup>th</sup> 2009. With over 30 years of business & faculty experience in helping both providers, payors, and financial service firms obtain their strategic planning, research & development needs, Vince brings in-depth health industry knowledge, research aptitude, planning expertise, and energy. VVV Research & Development services are organized, formal processes of listening to the voice of the customer. Vince started his consulting business in May of 2009, after working for Saint Luke's Health System (SLHS) of Kansas City for 16 years. Note: Saint Luke's Hospital of Kansas City, SLHS's largest hospital, won the Malcolm Baldrige National Quality Award in March of 2003. The Baldrige examiners cited Vince's department as "Best Practice" in the areas of customer satisfaction, market research, and evaluation efforts (Kansas City Star 3/10/04).

**VVV Research & Development, INC. (Olathe, KS)** consultants have in-depth experience helping hospitals work with local Health Departments to engage community residents & leaders to identify gaps between existing health community resources & needs, and construct detailed strategies to meet those needs - while still adhering to the hospital's mission and budget. Over the past 20 years, Vandehaar has completed 8 comprehensive Baldrige aligned Community Health Needs Assessments for Saint Luke's of Kansas City System facilities (3 campuses) and was contracted to conduct 2 additional independent Dept. of Health consulting projects (prior to IRS 990 regs). Currently in 2012, VVV has 12 CHNA IRS aligned assessments underway for Kansas hospitals & Health Departments.

Vince Vandehaar, MBA is actively involved in the Kansas City community. He is a member the Greater Kansas City Employee Benefits Association, the Society for Healthcare Strategy & Market Development, the American Marketing Association Kansas City Chapter, and Co-Chair of the AMA Kansas City Healthcare Special Interest Group. In addition to these roles, from 2000 to 2008, Vince served as the state chairman for MHA's Data Committee and was a member of KHA's Data Taskforce.

#### **Collaborating Consultants**

Amanda Burian - VVV Research & Development, Inc. Lead Project Coordinator & Planning Analyst

### II. Methodology

#### c. CHNA & Town Hall Research Process

Miami County Medical Center's (MCMC) Community Health Needs Assessment process began in the spring of 2012. At that time an inquiry was made by Mike Jensen, Olathe Health System's (OHS) Chief Operations and Development Officer to VVV Research & Development to explore the possibility of conducting a comprehensive IRS aligned CHNA for Miami County Medical Center, a member of OHS. On July 25<sup>th</sup> of 2012 a meeting was held to learn more about OMC CHNA collaborative options. On that date VVV Research & Development INC reviewed: VVV Research & Development CHNA experience, CHNA requirements (in-depth regulations), CHNA development steps / options to meet IRS requirements, and next steps after option approval.

#### **VVV CHNA Deliverables:**

- Confirm Miami County Medical Center service area meets 75/25 % patient origin rule,
- Uncover/Document Basic Secondary Research Health of County. Organized by 10 TABS,
- Conduct Town Hall Meeting to discuss secondary data and uncover/prioritize county health needs,
- Report CHNA primary Research (with valid N), and
- Prepare and publish IRS-aligned CHNA report to meet requirements.

(NOTE: To ensure proper (75/25%) Town Hall representation, the following patient origin 3 years summary was generated. For MCMC, both Miami and Linn (KS) Counties resident's views need to be collected and reported to determine primary service area (PSA) health needs.)

Miami Cou	nty Med	lical Cer	nter Paola	KS - F	PSA			
<b>Defined ba</b>	Defined based on historical IP/OP/ER patient origin							
	PSA	Totals	Miami Co	%	Lynn Co	%	Others	%
Inpatient								
-FFY 2011	88.1%	520	374	71.9%	84	16.2%	62	11.9%
-FFY 2010	85.4%	624	422	67.6%	111	17.8%	91	14.6%
-FFY 2009	85.4%	691	470	68.0%	120	17.4%	101	14.6%
Source: KS Hos	spital Asso	С						
Zip Draw	Total	66071	66064	66040	66053	66056	66064	66026
City	81.9%	Paola	Osawa tomie	La Cygne	Louis berg	Mound City	Parker	Fon tana
-FFY 2010	511	197	160	53	50	22	16	13
Source: KS Hos	spital Asso	c PO202						

The following chart (calendar of events) outlines approved Miami County Medical Center CHNA roles & responsibilities:

	CHNA	Miami (	County KS Work Plan				
			neline & Roles 2012				
Step	Date (Start-Finish)	LEAD	Task				
		VVV /	Hold Kickoff Conference call with Health Dept and				
1	9/10/2012	MCMC	hospital.				
			Send out REQCoimmInvite Excel file. Olathe Health				
			System Public Relations Dept will take lead on				
			Town Hall names/address. Both HLTH Dept &				
2	9/10/2012	VVV	MCMC will contribute.				
		VVV /	Prepare/send out PR story to local media				
3	TUES 9/25/12 Noon	MCMC	announcing upcoming CHNA work (general story)				
			Request/receive KHA patient origin data to				
	D 1 0/00/40		document service area. Send for IP/OP reports				
	Due by 9/30/12.	pdfs - Years FFY 2011, 2010 and 2009 PO101E,					
4	Send pdfs to VVV	MCMC	PO202E, PO103zip, OP TOT223E.				
_	Due by 9/30/12 .		Send Working Draft of Required Town Hall file to				
5	Send pdfs to VVV	С	VVV for review REQCoimmInvite.xls				
			Prepare/send out PR story to local media announcing upcoming Town Hall. VVV will mock-up				
		VVV /					
6	Friday OCT F Naan	MCMC	with OHS PR Dept send out PR release to media				
0	Friday OCT 5 Noon	IVICIVIC	sources.				
	Tues OCT 8th (at		Prepare/send out Community TOWN HALL invite				
	least 2 weeks prior to	MCMC/OM	letter. (Use MCMC Required data file - joint				
7	meeting)	C	signature (2). Use VVV letter sample format.)				
	meeting)		Conduct CHNA conference call. Review Town Hall				
		VVV /	Secondary Research data (10 TABS) + Town Hall				
8	Mon Oct 22 Time TBD	MCMC	ppt				
		11101110	Conduct CHNA Town Hall. Dinner 5:30-7pm Paola				
			KS) Conduct Community Roundtables - Review				
	Thursday Oat 25	VVV +	Basic CHNA info RANK priorities.				
9	Thursday Oct 25	V V V +	Dasic Griffia Iriio Kaffik priorities.				
	On or before Dec 1,		Complete Analysis - Release Draft 1- seek feedback				
10	2012	VVV	from County Leaders (Hospital & Health Dept.)				
10	Produce & Release final CHNA report. Post CHNA						
11	On or before 12/31/12	VVV	online.				
	OH OF DETOILE 12/31/12	V V V	Hold Board Meetings discuss CHNA needs, adopt an				
			implementation strategy and communicate MCMC				
12	After 1/1/13	MCMC	plan.				
12	AITO 1/1/13	IVICIVIC	μαιι.				

To meet IRS aligned CHNA requirements, a four-phase methodology was reviewed and approved as follows:

**Phase I – Discovery:** Conduct a 30 minute conference call with CHNA hospital client and County Health Department. Review / confirm CHNA calendar of events, explain / coach client to complete required participants database and schedule / organize all Phase II activities.

#### **Phase II – QUALIFY Community Need:**

A) Conduct secondary research to uncover the following historical community health status for PSA. Use KS Health Matters, a joint venture between KHA and KHDE, Vital Statistics, County Health Rankings, etc. to document "current state" of county health organized as follows:



B) Gather historical primary research to uncover public health needs, practices and perceptions for hospital primary service areas.

**Phase III – QUANTIFY Community Need:** Conduct 90 minute Town Hall meeting with required county PSA residents. (Note: At each Town Hall meeting, CHNA secondary data will be reviewed, facilitated group discussion will occur, and a group ranking activity to determine the most important community health needs will be administered.

#### <u>Phase IV - Complete data analysis & create comprehensive Community Health</u> <u>Needs Assessment.</u> Post CHNA report findings to meet IRS CHNA criteria.

After consideration of CHNA stakeholders (sponsoring hospital & local health department) the CHNA Basic option was selected with the following project schedule:

Phase I: Discovery	August 2012
Phase II: Secondary Research	Sept-Oct 2012
Phase III: Town Hall Meeting	October 25, 2012
Phase IV: Prepare / Release CHNA report	February 2013

Detail CHNA development steps include:

	Suggested Development Steps
Step # 1 Commitment	Determine interest level of area healthcare leaders (Hospital, Health Dept, Schools, Churches, Physicians etc), hold community meeting.
Step # 2 Planning	Prepare brief Community Health Needs Assessment Plan - list goals, objectives, purpose, outcome, roles, community involvement, etc. Hold Community Kick-off meeting.
Step # 3 Secondary Research	Collect & Report Community Health Published Facts. Gather data health practice data from published secondary research sources i.e. census, county health records, behavioral risk factors surveillance, etc.
<b>5</b>	
Step # 4a Primary Research	Conduct Community Roundtable (Qualitative Research). Review Secondary Research (Step3) with Community Stakeholders. Gather current opinions and identify health needs.
Step # 4b Primary Research <optional></optional>	Collect Community Opinions. (Quantitative Research). Gather current opinions (Valid sample size) regarding community health needs and healthcare practices. If appropriate, conduct Physician Manpower Assessment to determine FTE Physician need by specialty.
Steps # 5 Reporting	Prepare/Present comprehensive Community Health Needs Assessment report (to community leaders) with Recommended Actions to improve health. < Note: Formal report will follow IRS Notice 2011-52 regs >
	VVV Research & Development INC 913 302-7264

#### **Overview of Town Hall Community Priority Setting Process**

Each community has a wealth of expertise to be tapped for CHNA development. For this reason, a town hall is the perfect forum to gather community insight and provide an atmosphere to objectively consensus build and prioritize county health issues.

All Town Hall priority-setting and scoring processes involve the input of key stakeholders in attendance. Individuals and organizations attending the Town Halls were critically important to the success of the CHNA. The following list outlines partners invited to Town Hall: local hospital, public health community, mental health community, free clinics, community-based clinics, service providers, local residents, community leaders, opinion leaders, school leaders, business leaders, local government, faith-based organizations and persons (or organizations serving them), people with chronic conditions, uninsured community members, low income residents, and minority groups.


Miami County's Town Hall was held over dinner on Thursday October 25th, 2012, at the Town Square. Vince Vandehaar and Amanda Burian facilitated this 1 ½ hour session with forty three community attendees. (Note: a detail roster of Town Hall attendees is listed in Section V a.)

The following Town Hall agenda was conducted:

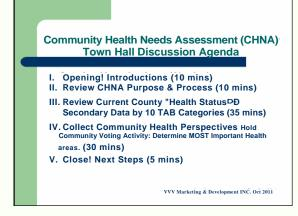
- 1. Welcome & Introductions
- 2. Review purpose for the CHNA Town Hall and roles in the process
- 3. Present / Review of historical County Health Indicators (10 TABS)
- 4. Facilitate Town Hall participant discussion of data (probe health strengths / concerns). Reflect on size and seriousness of any health concerns sited and discuss current community health strengths.
- Engage Town Hall participants to rank health needs (using 4 dots to cast votes on priority issues). Tally & rank top community health concerns cited.
- 6. Close meeting by reflecting on the health needs / community voting results. Inform participants on "next steps".


At the end of each Town Hall session, VVV encouraged all community members to continue to contribute ideas to both hospital and health department leaders via email or personal conversations.

< NOTE: To review detail Town Hall discussion content, please turn to Section V for detail notes of session and activity card content reporting of open end comments.>









#### **Town Hall Participation (You)**

- ALL attendees welcome to share.

  Parking Lot
- There are no right or wrong answers.
- Only one person speaks at a time.
- Please give truthful responses.
- Have a little fun along the way.

# I. Introductions: a conversation with the community. Community members and organizations invited to CHINA Town Hall

Consumers: Uninsured/underinsured people, Members of at-risk populations, Parents, caregivers and other consumers of health care in the community, and Consumer advocates

health care in the community, and Consumer avocases.

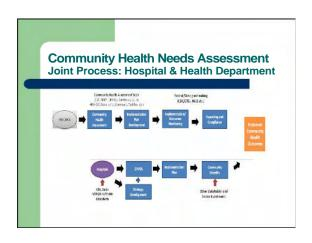
Community leaders and groups: The hospital organization's board members, local dergy and congregational leaders,
Presidents or chairs of civic or service dubs – Chamber of Commerce, veterans' organizations, Lions, Rotary, etc.,
Representatives from businesses – owners/ECO's of large businesses (local or large corporations with local
branches, Business people & merchants (e.g., who self businesco, alcohol or other drugs), Representatives from organized
labor, Polltical, appointed and elected officials, Foundations, United Way organizations. And other 'community leaders.'

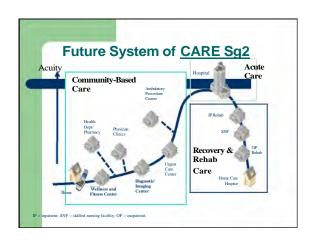
Public and other organizations: Public healthofficials, Directors or stafforhealth and human service organizations, City/Community planners and development officials, Individuals with business and economic development experience, Wolfer and social service agency staff-flowing advocates - administrators of noting reggmen borneles selvets, low-income-family housing and service housing discustionofficials and staff-school superintendents, principals and teachers, Public safetyofficials, Staff from state and area agencies on aging Law enforcement agencies - Chiefs of police, Local colleges and universities, Coulilions working on health or other issues.


Outer J (IVVIETA): A replaced by Leavers in outer not-rep-print result care organizations, such an hospitals, climb, unising homes and home-based and normatively-based services, Leaders from Catholic Charitles and other falth-based service providers, Mental health providers, Oral health providers, Health insurers, Parish and congregational nursing programs Other health protosisonials

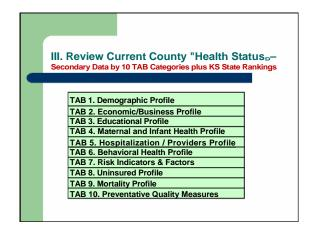
# II. Review CHNA Purpose & Process Why conduct Community Health Needs Assessment?


- To determine health-related trends and issues of the community.
- To understand/evaluate health delivery programs in place.
- To develop strategies to address unmet health needs.
- To meet Federal requirements Đ both local hospital & Health Department.

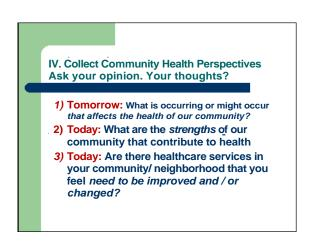












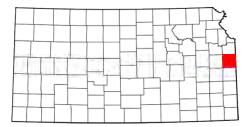




### II. Methodology

### d. Community Profile (a description of community served)

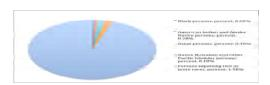
#### **Miami County KS Community Profile**



#### **Demographics**

The population of Miami County was estimated to be 27,484 in 2011, and had a -0.2% change in population from 2010–2011. The county covers 575.66 square miles and this area is home to the Adair Cabin & John Brown Museum & Park, Osawatomie Museum, Swan River Museum, Miami County Library and Louisburg Herald and Miami County Republic. The county has an overall population density of 57.0 persons per square mile, compared to the State average of 34.9 persons per square mile. The county is located in eastern Kansas and its economy is based on Educational, health and social services (18.9%), Construction (13.8%), Manufacturing (12.8%), Retail trade (11.6%). The county was founded in 1855 and the county seat is Paola. The county was founded in 1855 and the county seat is Paola.

#### **Population by Race 2011**



**The major highway transportation** US Highway 69, US Highway 169, US Highway 71 and Route 7 and Route 68.

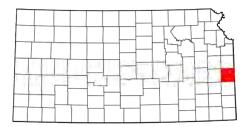
**Homeownership** in Miami County (80.9%) is better than the state average (69.0%). Median price of an owner-occupied home in Miami County is \$166,000 as compared to than the state median value of \$125,500.

**Employment** in Miami County resulted in a median household income of \$59,668 from 2007-2011 versus the state median household income of \$50,594.<sup>5</sup> As of May 2011 the average unemployment rate in Miami was 6.9%.

http://quickfacts.census.gov/qfd/states/20/20121.html http://skyways.lib.ks.us/counties/MI/ http://www.city-data.com/county/Mlami\_County-KS.html#ixzz2EJNbmmB4 http://en.wikipedia.org/wiki/Mlami\_County\_Kanas

<sup>&</sup>lt;sup>5</sup> http://quickfacts.census.gov/qfd/states/20/20179.html

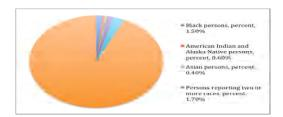
#### **Linn County KS Community Profile**



#### **Demographics**

The population of Linn County was estimated to be 8,985 in 2011, and had a -0.5% change in population from 2010–2011. The county covers 594.06 square miles and this area is home to the Adair Cabin & John Brown Museum & Park, Osawatomie Museum, Swan River Museum, Linn County Library and Louisburg Herald and Linn County Republic. The county has an overall population density of 57.0 persons per square mile, compared to the State average of 34.9 persons per square mile. The county is located in eastern Kansas and its economy is based on Educational, health and social services (18.9%), Construction (13.8%), Manufacturing (12.8%), Retail trade (11.6%). The county was founded in 1855 and the county seat is Paola.

#### **Population by Race 2011**



**The major highway transportation:** US Highway 169, US Highway 71 and Route 7 and Route 68.

**Homeownership** in Linn County (80.9%) is better than the state average (69.0%). Median price of an owner-occupied home in Linn County is \$166,000 as compared to than the state median value of \$125,500.

**Employment** in Linn County resulted in a median household income of \$59,668 from 2007-2011 versus the state median household income of \$50,594.<sup>5</sup> As of May 2011 the average unemployment rate in Linn was 6.9%.

<sup>1</sup> http://quickfacts.census.gov/qfd/states/20/20121.html
<sup>2</sup> http://skyways.lib.ks.us/counties/MI/
<sup>3</sup> http://www.city-data.com/county/Linn\_County-Ks.html#ixzz2EJNbmmB4
<sup>4</sup> http://en.wiki/Linn\_County\_Kansas
<sup>5</sup> http://quickfacts.census.gov/qfd/states/20/20179.html

	Detail Demographic Profile Miami / Linn Counties KS											
			Population:			Household	ds		Per Capita			
ZIP	NAME	County	Yr2011	Yr2016	Chg	Yr2011	Yr2016	Avg Size	Income 11			
66013	BUCYRUS	MIAMI	1798	1899	5.6%	634	673	2.8	\$31,714			
66026	FONTANA	MIAMI	660	673	2.0%	243	247	2.7	\$20,862			
66053	LOUISBURG	MIAMI	7698	8101	5.2%	2804	2957	2.7	\$25,955			
66064	OSAWATOMIE	MIAMI	6334	6657	5.1%	2336	2444	2.6	\$19,858			
66071	PAOLA	MIAMI	12334	12820	3.9%	4734	4950	2.5	\$24,605			
	Totals Miami CO z	ips	28,824	30,150	4.6%	10,751	11,271	2.6	\$22,820			
66010	BLUE MOUND	LINN	540	535	-0.9%	221	221	2.4	\$21,900			
66040	LACYGNE	LINN	3279	3253	-0.8%	1371	1366	2.4	\$21,552			
66056	MOUND CITY	LINN	1735	1739	0.2%	750	761	2.3	\$19,757			
66072	PARKER	LINN	1096	1029	-6.1%	414	391	2.7	\$18,932			
66075	PLEASANTON	LINN	2150	2188	1.8%	914	941	2.3	\$16,943			
66767	PRESCOTT	LINN	528	551	4.4%	217	226	2.3	\$19,151			
Tota	als Miami & Linn Co	Os zips	38,152	39,445	3.4%	14,638	15,177	2.4	\$19,706			

			Population 2	2011:					Females
ZIP	NAME	County	Yr2011	POP65p	%	GenX	MALES	FEMALES	Age20_35
66013	BUCYRUS	MIAMI	1798	215	12.0%	320	909	889	140
66026	FONTANA	MIAMI	660	98	14.8%	126	340	320	57
66053	LOUISBURG	MIAMI	7698	922	12.0%	1686	3795	3903	851
66064	OSAWATOMIE	MIAMI	6334	873	13.8%	1539	3090	3244	752
66071	PAOLA	MIAMI	12334	1825	14.8%	2654	6049	6285	1255
	Totals Miami CO z	ips	28,824	3,933	13.6%	6,325	14,183	14,641	3,055
66010	BLUE MOUND	LINN	540	100	18.5%	122	281	259	56
66040	LACYGNE	LINN	3279	603	18.4%	623	1653	1626	296
66056	MOUND CITY	LINN	1735	399	23.0%	320	864	871	148
66072	PARKER	LINN	1096	177	16.1%	242	571	525	116
66075	PLEASANTON	LINN	2150	420	19.5%	434	1034	1116	220
66767	PRESCOTT	LINN	528	111	21.0%	103	268	260	43
Tota	als Miami & Linn Co	Os zips	38,152	5,743	15.1%	8,169	18,854	19,298	3,934

			Population :	2011:			Average	Hholds	HH \$50K+
ZIP	NAME	County	White	Black	Hisp	Amer IN	HH Inc11	Yr2011	Income
66013	BUCYRUS	MIAMI	1723	14	52	9	\$89,939	634	437
66026	FONTANA	MIAMI	634	4	18	2	\$56,662	243	125
66053	LOUISBURG	MIAMI	7461	28	220	33	\$70,386	2804	1646
66064	OSAWATOMIE	MIAMI	5931	141	162	50	\$50,505	2336	864
66071	PAOLA	MIAMI	11735	184	273	76	\$62,265	4734	2335
	Totals Miami CO z	ips	27,484	371	725	170	\$65,951	10,751	5,407
66010	BLUE MOUND	LINN	525	1	6	1	\$53,511	221	104
66040	LACYGNE	LINN	3161	11	58	31	\$51,546	1371	600
66056	MOUND CITY	LINN	1678	8	27	11	\$44,628	750	239
66072	PARKER	LINN	1070	6	29	2	\$50,120	414	174
66075	PLEASANTON	LINN	2052	14	51	11	\$39,496	914	240
66767	PRESCOTT	LINN	499	3	14	5	\$43,383	217	79
Tota	als Miami & Linn Co	Os zips	36,469	414	910	231	\$49,805	14,638	6,843

Source: ERSA Demographics

# III. Community Health Status

[VVV Research & Development INC]

# III. Community Health Status a. Historical Health Statistics

### <u>Health Status Detail Profile – Miami County KS MCMC PSA</u>

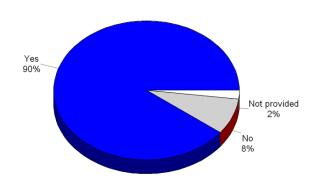
This section of the CHNA reviews published quantitative and qualitative community health indicators and results of our recent CHNA Town Hall. Below is a table documenting MCMC Miami County Town Hall healthcare areas of strength.

	Miami County KS Health Strengths
1	Proactive service organizations; (Salvation Army etc.)
	Good hospital / doctors and schools. Progressive collaborates with MC
2	health department, Up to date equipment for mammograms
3	EMS services
4	Clean air, water, environment
5	Bike & walking trails
6	Access to mental health care (state hospital, Elizabeth Leighton center)
7	Dialysis center opening
8	Food banks (some food healthy, some not so healthy)
	Health partnership clinics (not county run, Federally qualified health
9	care center
	Access to gyms, Body Maxx at least one in every town
11	IQ health: You can check lab results out of Olathe Health system
12	Long-term care
13	Good level of breastfeeding

## **Primary Research Findings**

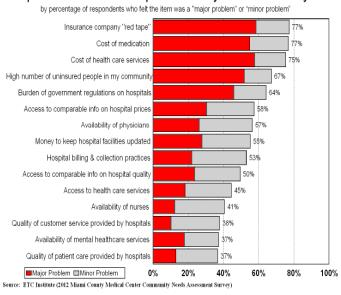
During September through November 2012, ETC Institute administered a CHNA survey on behalf of Olathe Health System. Following are key questions revealing MCMC PSA public feelings (N=429) toward health delivery:



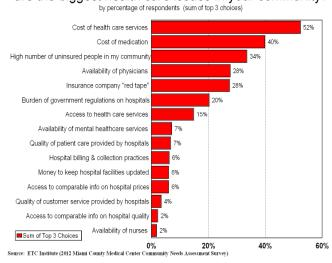


Source: ETC Institute (2012 Miami County Medical Center Community Needs Assessment Survey)

# Please indicate whether you think the issue is a major problem or a minor problem in your community

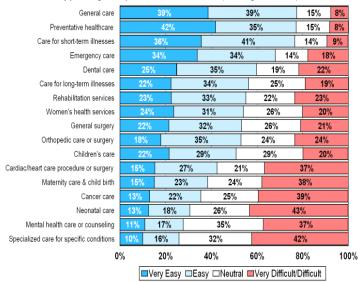


# Which THREE of the issues listed above do you think are the biggest health care issues in your community?



# Please rate how easy/difficult you think it is to get access to the following types of health services in the community where you live

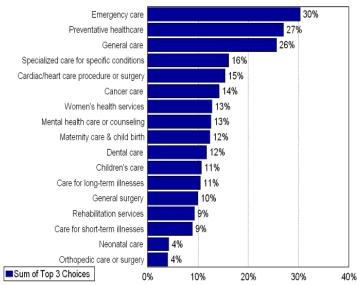
by percentage of respondents who rated the items (excluding "don't know")



Source: ETC Institute (2012 Miami County Medical Center Community Needs Assessment Survey)

# Which THREE of the health services listed above do you think are needed most in the community where you live?

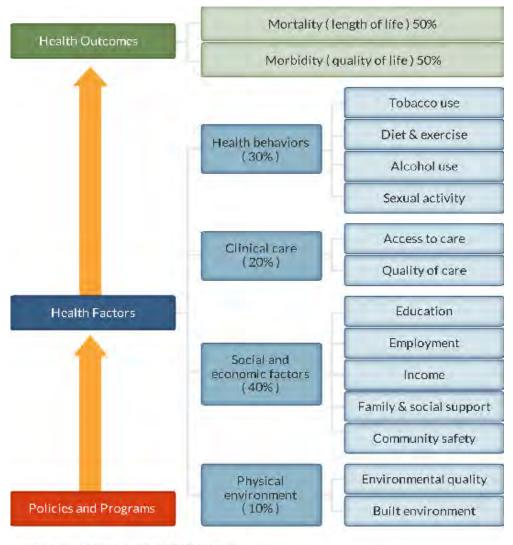
by percentage of respondents (sum of top 3 choices)



Source: ETC Institute (2012 Miami County Medical Center Community Needs Assessment Survey)

### **Secondary Research**

When considering the state of community health, it's important to review published health data by topic area. To produce this profile, VVV Research & Development staff analyzed / organized indicators into ten areas of focus (10 TABS) and reported 2012 County Health Rankings. (Note: The Robert Wood Johnson Foundation collaborates with the University of Wisconsin Population Health Institute to release annual *County Health Rankings*.)



County Health Rankings model ©2012 UWPHI

# 2012 State Health Rankings for MCMC PSA: 2012 State Health Rankings:

	KS Rank of 105						KS
#	counties	Definitions	Miami Co	Trend	Linn Co	Trend	CAH14
1	<b>Physical Environment</b>	<b>Environmental quality</b>	69		97		65
2	Health Factors:		22		97		48
		Access to care / Quality of					
а	Clinical Care	Care	23		59		55
		Education, Employment, Income, Family/Social					
b	Social & Econ Factors	support, Community Safety	43		83		45
3	Health Outcomes:		26		85		47
а	Health Behaviors	Tobacco Use, Diet/Exercise, Alcohol Use, Sexual Activitiy	14		95		48
b	Morbidity	Quality of life	45		69		45
С	Mortality	Length of life	20		91		46
htt	p://www.countyhealthrankings.or	9					
K	KS CAH14 includes Miami, Linn, Franklin, Anderson, Harper, Pottowatomie, Philips, Norton,						
G	ove, Decatur, Pawnee, Kiowa	, Thomas and Trego.					

Tab 1 Demographics Trends

#	Population History Vital Statistics	% Change 2006-2010	YR 2006	YR 2007	YR 2008	YR 2009	YR 2010
	Miami County KS	6.1.	30,900	31,078	30,989	30,969	32,787
	Linn County KS	-3.1.	9,962	9,767	9,616	9,335	9,656
#	People QuickFacts	Miami Co	Trend	Linn Co	Trend	State of KS	KS CAH14
1	Population, 2010	32,787		9,656		2,853,118	10,112
2	Population, percent change, 2000 to 2010	-0.2%		-0.5%		6.1%	-4.7%
4	Persons under 5 years, percent, 2010	6.3%		5.4%		7.2%	6.0%
5	Persons under 18 years, percent, 2010	26.4%		23.0%		25.5%	23.2%
6	Persons 65 years and over, percent, 2010	13.5%		19.6%		13.2%	19.1%
7	Female, percent, 2010	50.6%		50.1%		50.4%	49.5%
8	White persons, percent, 2010 (a)	95.7%		96.8%		83.8%	95.6%
9	Black persons, percent, 2010 (a)	1.5%		0.6%		5.9%	1.2%
10	Persons of Hispanic or Latino origin, percent, 2010 (b)	2.7%		2.1%		10.5%	3.2%
11	Land area in square miles, 2010	576		594		81,758.72	795
12	Persons per square mile, 2010	57		16		35	15
13	Living in same house 1 year & over, 2005-2009	86.2%		90.5%		81.50%	85.1%

Tab 1 Demographics Trends (con't)

#	HealthMatters.com Categories	Miami Co	Trend	Linn Co	Trend	State of KS	KS CAH14
1	Ratio of Children to Adults (% children to adults)	32.7		30.2		31.6	29.9
	Ratio of Elderly Persons to Adults (% elderly to adults)	16.9		27.4		19.7	29.5
3	Ratio of Elderly Persons and Children to Adults (% elderly / children to adults)	49.6		57.6		51.3	59.4
	www.countyhealthrankings.org	Miami Co	Trend	Linn Co	Trend	State of KS	KS CAH14
	Children in single-parent households	23%		21%		28%	22%
#	People QuickFacts	Miami Co	Trend	Linn Co	Trend	State of KS	KS CAH14
1	Households, 2005-2009	11,931		4,306		1,093,694	3,921
2	Persons per household, 2005-2009	2.6		2.3		2.5	2.3
3	Per capita money income in past 12 months (2009 dollars)	\$26,218		\$22,472		\$25,522	\$21,538
4	Median household income, 2009	\$60,539		\$44,379		\$47,709	\$43,647
5	People Living Below Poverty Level (%)	8.0%		10.3%		12.40%	11.5%
6	People Living 200% Above Poverty Level (%)	78.0%		64.0%		68.8%	66.6%
7	People 65+ Living Below Poverty Level (%)	8.0%		11.6%		8.1%	7.1%
8	People 65+ Living Alone (%)	27.4%		33.4%		30.1%	28.1%

Source U.S. Census Bureau: State and County QuickFacts. Data derived from Population Estimates, American Community Survey, Census of Population and Housing, Small Area Income and Poverty Estimates, State and County Housing Unit Estimates, County Business Patterns, Nonemployer Statistics, Economic Census, Survey of Business Owners, Building Permits, Consolidated Federal Funds Report

Tab 2 Economics Trends

#	Business QuickFacts www.healthmatters.com	Miami Co	Trend	Linn Co	Trend	State of KS	KS CAH14
1	Private nonfarm establishments, 2009	718		179		746,981	275
2	Private nonfarm employment, 2009	6,529		1,152		11,462,631	2,827
3	Private nonfarm employment, percent change 2000-2009	-4.9%		-16.6%		1.60%	-4.5%
4	Nonemployer establishments, 2009	2,336		690		173,946	719
5	Total number of firms, 2007	3,211		642		237,040	1,177
6	Households with Public Assistance (%)	2.2%		3.9%		2.3%	1.9%
7	Homeownership (%)	73.5%		68.4%		62.6%	60.3%
8	Foreclosure Rate (%)	3.6%		5.1%		3.5%	4.1%
	http://www.countyhealthrankings.org	Miami Co	Trend	Linn Co	Trend	State of KS	KS CAH14
1	Unemployment %	7.9%		10.6%		7.0%	5.6%
#	HealthMatters.com Categories	Miami Co	Trend	Linn Co	Trend	State of KS	KS CAH14
1	Average Monthly WIC Caseload (per 1,000 pop)	16.8		27.1		29.1	25.1
2	Rate of Violent Crime (per 1,000 population)	1.6		3.6		4.0	1.9
3	Liquor Store Density (per 1,000 population)	21.3		10.4		22.0	31.5
4	Low-Income and >1 Mile from Grocery Store	10.0		20.5		NA	19.3
5	Households without a Vehicle (%)	3.1%		4.3%		5.2%	3.9%
6	Families Living Below Poverty Level (%)	5.7%	•	7.1%		8.4%	6.4%
7	Children Living Below Poverty Level (%)	11.9%		12.1%		15.5%	12.0%

**Tab 3 Public Schools Health Delivery Profile.** Currently school districts are providing on site primary health screenings and basic care.

#	Indicators (Data coming from each district)	Paola	Louisberg	Osawatomie	Praire View	JHawk Linn	
**	Indicators (Data coming from each district)	Schools	Schools	Schools	Schools	Schools	
1	Total # Public School Nurses	2	3	1 RN / 1 Med Asst	1	NA	
_2	School Nurse is part of the IEP team	Yes	Yes	Yes	YES	NA	
3	School Wellness Plan in place (Active)	Yes	Yes	Yes	YES	NA	
4	VISION: # Screened / Referred to Prof / Seen by Professional	1412 / 125 / 0	NA	686 / 86 / 33	802 / 173 / 97	NA	
5	HEARING: # Screened / Referred to Prof / Seen by Professional	1067 / 18 / 0	NA	687 / 26 / 14	673 / 25 / 11	NA	
٥	ORAL HEALTH: # Screened / Referred to Prof / Seen by Professional	151 / 3rd Grade only	NA	514 / 26 13	703 / 208 / 80	NA	
7	SCOLIOSIS: # Screened / Referred to Prof / Seen by Professional	None	NA	None	100 / 5 / 0	NA	
8	# of Students served with no identified chronic health concerns	736	NA	1060	824	NA	
9	School has a suicide prevention program	No	No	No	YES	NA	
10	Compliance on required vaccinations (%)	98%	100%	89%	100%	NA	
#	Healthmatters.com Categories	Miami Co	Trend	Linn	Trend	State of KS	CAHKS 14
1	Student-to-Teacher Ratio (% Student / Teacher)	15.6%		12.7%		13.7%	11.9%
2	Students Eligible for the Free Lunch Program (%)	25.6%		39.6%		47.4%	29.1%
_3	Poverty Status by School Enrollment (%)	9.7%		8.8%		NA	8.3%
	Indicator http://www.countyhealthrankings.org	Miami	Trend	Linn	Trend	KS	CAHKS 14
1	High school graduation	90%		95%		80%	90%
_2	Some college	68%		57%		66%	59%

**TAB 4 Maternal and Infant Health Profile.** Tracking maternal & infant care patterns are vital in understanding the foundation of family health.

Indicator http://www.countyhealthrankings.org	Miami	Trend	Linn	Trend	State of KS	CAHKS 14
1 Low birthweight	6.9%		7.9%		7.2%	7.3%
# Vital Statistics: Maternal and Infant Health Profile, 2010	Miami	Trend	Linn	Trend	State of KS	CAHKS 11
1 Total Live Births, 2006	398		103		40,896	
2 Total Live Births, 2007	387		128		41,951	
3 Total Live Births, 2008	392		114		41,815	
4 Total Live Births, 2009	411		101		41,388	
5 Total Live Births, 2010	384		92		40,439	
6 Total Live Births, 2006-2010 - Five year Rate (%)	13.0%		11.0%		14.7%	13.2%
7 Percent Premature (<37 weeks)	7.0%		10.0%		8.8%	9.7%
8 Percentage of Mothers Who Initiate Breastfeeding	76.0%		74.0%		77.2%	73.6%
#   HealthMatters.com Categories	Miami	Trend	Linn	Trend	State of KS	CAHKS 14
1 Number of Births per 1,000 Population (per 1000 pop)	12.5		10.7		14.6	11.9
2 Births Occurring to Teens per 1,000 Pop	8.5		10.7		10.1	9.7
3 Percent of WIC Mothers Breastfeeding Exclusively (%)	11.1%		10.6%		29.1%	15.5%
4 Percent of Births with Low Birth Weight (%)	6.7%		7.8%		7.2%	7.8%
5 Percent of Births with Inadequate Birth Spacing (%)	10.7%		12.2%		12.4%	13.6%
6 % of Births Where Prenatal Care began in First Trimester	84.7%		79.5%		74.1%	76.0%
7 Percent of births Where Mother Smoked During Pregnancy	15.7%		21.5%		15.4%	19.0%
8 Percent of Births Occurring to Unmarried Women (%)	29.0%		35.8%		37.7%	31.0%

**TAB 5 Hospitalization/Provider Profile** Understanding provider access and disease patterns are fundamental in healthcare delivery. Listed below are several vital county statistics.

#	HealthMatters.com Categories	Miami	Trend	Linn	Trend	State of KS	CAHKS 14
1	Injury Hospital Admission Rate (per 100,000						
	pop)	746.6		1117.0		546.3	970.27
	Heart Disease Hospital Admission Rate (per						
	100,000 Pop)	338.6		473.4		625.6	390.01
,	Congestive Heart Failure Hospital Admission						
	Rate (per 100,000 Pop)	171.1		298.3		308.1	278.16
	Chronic Obstructive Pulmonary Disease						
-	(COPD) Hospital Admission Rate (per 100.00)	134.5		170.7		189.3	245.09
	Bacterial Pneumonia Hospital Admission Rate						
	(per 100,000)	208.0		325.2		372.2	618.47
7	Ratio of Population to Primary Care						
	Physicians (Pop per Physician)	3519		3292		1751	4093
8	Staffed Hospital Bed Ratio (per 1,000 Pop)	6.3		NA		3.5	12.2

**TAB 5 Hospitalization/Provider Profile** (Continue)

#	KS Hospital Assoc PO103	Miami County (Total)				Linn County (Total)				
	103 Hospital Assoc PO103	FFY2009	FFY2010	FFY2011	Trend	FFY2009	FFY2010	FFY2011	Trend	
1	Total Discharges	3015	3154	3027		1337	1236	1132		
2	Total IP Discharges-Age 0-17	150	163	144		60	58	38		
3	Total IP Discharges-Age 18-44	314	361	313		164	143	101		
4	Total IP Discharges-Age 45-64		712	721		299	282	288		
5	Total IP Discharges-Age 65-74	411	455	452		231	222	198		
6	Total IP Discharges-Age 75+	691	610	679		328	311	287		
7	Psychiatric		124	102		32	39	31		
8	Obstetric	348	376	320		117	96	96		
9	Newborn		353	296		106	85	93		
10	Surgical %	32.8%	30.3%	27.8%		29.7%	30.7%	31.1%		
#	Kansas Hospital Assoc PO101			ical Cente						
#	Kalisas Hospital Assoc PO101	FFY2009	FFY2010	FFY2011	Trend					
1	Total Discharges	691	624	520						
2	Total IP Discharges-Age 0-17	15	13	7						
3	Total IP Discharges-Age 18-44	115	85	41						
4	Total IP Discharges-Age 45-64	206	194	156						
5	Total IP Discharges-Age 65-74	99	117	111						
6	Total IP Discharges-Age 75+	251	202	202						
7	Psychiatric	5	11	3						
8	Obstetric	0	2	0						
9	Newborn	0	0	0						
10	Surgical %	39.1%	36.7%	29.0%						

**TAB 6** Social & Rehab Services Profile. Behavioral health and rehabilitation care provide another important indicator of community health status. Below is a summary of the previous 3 years assistance:

			1	liami Coun	ty KS		
Source: Kansas Dept of	Pers	Persons Served Annual Service Dollars			ollars		
Social & Rehab Services	FY 09	FY 10	FY 11	FY 2009	FY 2010	FY 2011	Trend
Substance Abuse (PIHP)	33	44	36	\$42,694	\$78,187	\$22,539	
Mental Health (PAHP)	541	570	607	\$1,634,869	\$1,581,464	\$1,588,750	
Major Services (Average per MM)							
Temporary Assistance for Families	296	366	371	\$417,514	\$493,515	\$476,535	
TANF Employment Services	117	135	164	\$170,938	\$186,198	\$180,221	
Child Care Assistance	233	241	250	\$972,104	\$1,045,027	\$1,018,296	
Food Assistance	1,921	2,352	2,762	\$2,338,427	\$3,376,724	\$3,998,418	
Energy Assistance (persons)	781	1,017	1,220	\$255,952	\$213,277	\$292,921	
				Linn Count	y KS		
Source: Kansas Dept of	Pers	ons Se	rved	Ann	ual Service Do	ollars	
Social & Rehab Services	FY 09	FY 10	FY 11	FY 2009	FY 2010	FY 2011	Trend
Substance Abuse (PIHP)	17	13	16	\$7,150	\$3,148	\$9,570	
Mental Health (PAHP)	202	215	244	\$398,113	\$422,173	\$423,715	
Major Services (Average per MM)							
Temporary Assistance for Families	143	154	151	\$192,146	\$201,747	\$190,221	
TANF Employment Services	37	52	58	\$46,494	\$42,107	\$27,521	
Child Care Assistance	47	54	46	\$141,120	\$165,385	\$123,200	
Food Assistance	816	1,036	1,173	\$985,790	\$1,455,692	\$1,671,887	
Energy Assistance (persons)	500	518	622	\$187,943	\$114,767	\$173,560	

**TAB 7 Health Risk Profiles.** Knowing community health risk factors and disease patterns can aid in the understanding "next steps" to improve health. Being overweight/obese; smoking, drinking in excess, not exercising etc can lead to poor health.

	http://www.countyhealthrankings.org	Miami	Trend	Linn	Trend	KS	CAHKS 14
1	Adult obesity	30%		35.0%		30.0%	32.0%
2	Adult smoking	15%		27.0%		18.0%	18.0%
3	Excessive drinking	14%		8.0%		15.0%	12.0%
4	Inadequate social support	16%		18.0%		16.0%	16.0%
5	Physical inactivity	26%		31.0%		24.0%	28.0%
6	Poor mental health days	2.5		2.8		2.8	2.6
7	Poor physical health days	3.2		2.9		3.0	2.8
#	HealthMatters.com Categories	Miami	Trend	Linn	Trend	KS	CAHKS 14
1	Increased Lead Risk in Housing Rate (%)	28.4%		34.4%		NA	43.0%
2	Percentage of Adults Who are Binge Drinkers (%)	12.9%		6.7%		14.5%	11.1%
3	Percentage of Adults Who are Obese (%)	22.3%		35.2%		28.8%	28.5%
4	Percentage of Adults Who Currently Smoke Cigarettes (%)	17.9%		20.5%		17.8%	23.5%
#	HealthMatters.com Categories	Miami	Trend	Linn	Trend	State of KS	CAHKS 14
1	Age-Adjusted Years of Potential Life Lost - Diabetes (per 100,000)	22.0		NA.		168	136.4
2	Age-Adjusted Years of Potential Life Lost - Suicide	426.1		606.5		467.1	695.8
3	Age-Adjusted Years of Potential Life Lost - Traffic Injury	843.7		1052.8		546.9	1385.3
4	Age-Adjusted Years of Potential Life Lost - Unintentional Injuries (Yrs p/ 100,000 Pop)	1243.6		1758.7		1106.2	2062.3

**TAB 8 Uninsured Profiles.** Based on synthetic estimations, the number of insured is documented below. Also, the amount of charity care (last 3 years of free care) from area providers is trended below.

	http://www.countyhealthrankings.org	Miami	Trend	Linn	Trend	State of KS	CAHKS 14
1	Uninsured	13%		16%		15%	16%
	Miami County Medical Center	YR09	YR10	YR11			
2	Bad Debt Have Insurance Cant' Pay Bill	\$523,000	\$518,000	\$453,000			
		YR09	YR10	YR11			
3	Charity Care Free Care given	\$640,000	\$878,000	\$542,000			

**TAB 9 Mortality Profile.** The leading causes of county deaths are listed below. Areas of higher than expected are so noted.

	Indicator						
	http://www.countyhealthrankings.org	Miami	Trend	Linn	Trend	KS	CAHKS 14
1	Premature death	6405		9,442		7,012	7,608
#	HealthMatters.com Categories	Miami	Trend	Linn	Trend	State of KS	CAHKS 14
1	Number of Infant Deaths per 1,000 Births	6.1		NA		6.5	8.1
2	Average Age at Death	75		73		74.1	NA
	Was Tobacco Contribute to this Death? Yes +						
3	Probably as Percent of Known	24%		40%		24.4%	NA
#	Causes of Death by County of Resi	dence, KS 2	2010				
	Selected Causes of Death (ICD-10)	Miami	Trend	Linn	Trend	State of KS	
	TOTALS	312		141		25,511	
1	Major Cardio-vascular Disease	83		34		7,504	
2	All Malignant Neoplasms	66		34		5,359	
3	Disease of Heart	64		29		5,404	
4	Ischemic Heart Disease	39		21		3,169	
5	All Other Causes	39		15		3,961	
	Malignant Neoplasms of Respiratory and						
6	Intrathoracic Organs	19		15		1,539	
7	Other Heart Diseases	25		8		2,070	
8	Chronic Lower Respiratory Diseases	26		6		1,581	
9	Other Malignant Neoplasms	16		9		1,138	
10	Malignant Neoplasms of Digestive Organs	18		4		1,290	

**TAB 10 Preventive Health Profile.** The following table reflects future health of county. This information also is an indicator of community awareness of preventative measures.

	http://www.countyhealthrankings.org	Miami	Trend	Linn	Trend	KS	CAHKS 14
1	Diabetic screening	85%		85%		85%	83%
2	Limited access to healthy foods	10%		20%		7%	12%
3	Mammography screening	62%		61%		67%	62%
#	HealthMatters.com Categories	Miami	Trend	Linn	Trend	State of KS	CAHKS 14
1	Percent of Infants Fully Immunized at 24 Months (%)	55.7%		71.9%		71.8%	78.0%
	Percentage of Adults Ages 18 Years and Older Who Received A Hu Shot During the Past 12 Months (%)	32.4%		38.5%		41.9%	35.9%
3	Annual check-up visit to PCP (past year)	NA.		NA.		NA	NA
4	Annual check-up visit to Dentist (past year)	NA		NA.		NA.	NA
5	Annual check-up visit to Eye Doctor (past year)	NA.		NA.		NA.	NA.

# IV. Inventory of Community Health Resources

[VVV Research & Development INC]

Inventory of Health Services 2012 - Miami County KS						
Cat	HC Services Offered in county: Yes / No	Hospital	HLTH Dept	Other		
Clinic	Primary Care	YES				
Hosp	Alzheimer Center					
•	Ambulatory Surgery Centers					
Hosp	Arthritis Treatment Center					
	Bariatric/weight control services					
Hosp	Birthing/LDR/LDRP Room					
Hosp	Breast Cancer	YES				
Hosp	Burn Care					
Hosp	Cardiac Rehabilitation					
Hosp	Cardiac Surgery					
Hosp	Cardiology services	YES				
•	Case Management	YES				
•	Chaplaincy/pastoral care services					
Hosp	Chemotherapy					
	Colonoscopy	YES				
	Crisis Prevention					
•	CTScanner	YES				
	Diagnostic Radioisotope Facility	YES				
	Diagnostic/Invasive Catheterization					
	Electron Beam Computed Tomography (EBCT)					
	Enrollment Assistance Services					
	Extracorporeal Shock Wave Lithotripter (ESWL)					
	Fertility Clinic					
	FullField Digital Mammography (FFDM)	YES				
	Genetic Testing/Counseling					
	Geriatric Services	YES				
Hosp		YES				
	Hemodialysis					
•	HIV/AIDSServices					
•	Image-Guided Radiation Therapy (IGRT)					
	Inpatient Acute Care - Hospital services	YES				
	Intensity-Modulated Radiation Therapy (IMRT) 161					
	Intensive Care Unit					
	Intermediate Care Unit					
	Interventional Cardiac Catherterization					
•	Isolation room	YES				
	Kidney	YES				
Hosp		YES				
Hosp		YES				
	MagneticResonance Imaging (MRI)	YES	ļ <u></u>			
	Mammograms	YES	<u> </u>			
	Mobile Health Services	N/Esc	<u> </u>			
Hosp	Multislice Spiral Computed Tomography (<64 slice CT)	YES				
Hosp	Multislice Spiral Computed Tomography (<64+ slice CT)					
Hosp	Neonatal					
Hosp	Neurological services					
Hosp	Obstetrics					
Hosp	Occupational Health Services					
Hosp	Oncology Services	<u> </u>				
Hosp	Orthopedic services	YES				
Hosp	Outpatient Surgery	YES				
Hosp	Pain Management	YES				
Hosp	Palliative Care Program	1				
Hosp	Pediatric	YES	YES			
Hosp	Physical Rehabilitation	YES				
Hosp	Positron Emission Tomography (PET) Positron Emission Tomography/CT (PET/CT)					

	Inventory of Health Services 2012 - Miami County KS						
Cat	HC Services Offered in county: Yes / No	Hospital	HLTH Dept	Other			
Hosp	Psychiatric Services						
Hosp	Radiology, Diagnostic	YES					
Hosp	Radiology, Therapeutic						
Hosp	Reproductive Health						
Hosp	Robotic Surgery						
Hosp	Shaped Beam Radiation System 161						
Hosp	Single Photon Emission Computerized Tomography						
Hosp	Sleep Center	YES					
Hosp	Social Work Services	YES					
Hosp	Sports Medicine	YES					
Hosp	Stereotactic Radiosurgery						
Hosp	Swing Bed Services						
Hosp	Transplant Services						
Hosp	Trauma Center -Level IV	pending					
Hosp	Ultrasound	YES					
Hosp	Women's Health Services		YES				
Hosp	Wound Care	YES					
SR	Adult Day Care Program						
SR	Assisted Living						
SR	Home Health Services						
SR	Hospice						
SR	LongTerm Care						
SR	Nursing Home Services						
SR	Retirement Housing						
SR	Skilled Nursing Care						
ER	Emergency Services	YES					
ER	Urgent Care Center	TES					
ER	Ambulance Services			YES			
				1123			
	Alcoholism-Drug Abuse						
_	Blood Donor Center						
	Chiropractic Services						
	Complementary Medicine Services						
	Dental Services						
_	Fitness Center						
	Health Education Classes	YES					
	Health Fair (Annual)	YES					
	Health Information Center						
SERV	Health Screenings	YES	YES				
SERV	Meals on Wheels						
SERV	Nutrition Programs	YES	YES				
SERV	Patient Education Center						
SERV	Support Groups						
SERV	Teen Outreach Services						
SERV	Tobacco Treatment/Cessation Program						
SERV	Transportation to Health Facilities						
SERV	Wellness Program						

	Inventory of Health Services 2012 - L	inn Cou	inty KS	
Cat	HC Services Offered in county: Yes / No	Hospital	HLTH Dept	Other
Clinic	Primary Care	1		Yes-OMSI
11	Alebairon Carrier			
•	Alzheimer Center			
	Ambulatory Surgery Centers Arthritis Treatment Center			
	Bariatric/weight control services			
	Birthing/LDR/LDRP Room Breast Cancer			
	Burn Care			
_	Cardiac Rehabilitation			
	Cardiac Surgery			
	Cardiology services			
•	Case Management			
•	Chaplaincy/pastoral care services			
•	Chemotherapy			
	Colonoscopy			
	Crisis Prevention			
	CTScanner	1		
	Diagnostic Radioisotope Facility			
	Diagnostic/Invasive Catheterization			
•	Electron Beam Computed Tomography (EBCT)			
	Enrollment Assistance Services			
	Extracorporeal Shock Wave Lithotripter (ESWL)			
	Fertility Clinic			
	FullField Digital Mammography (FFDM)			
Hosp	Genetic Testing/Counseling			
Hosp	Geriatric Services			
Hosp	Heart			
	Hemodialysis			
	HIV/AIDSServices			
•	Image-Guided Radiation Therapy (IGRT)			
•	Inpatient Acute Care - Hospital services			
•	Intensity-Modulated Radiation Therapy (IMRT) 161			
	Intensive Care Unit			
	Intermediate Care Unit			
	Interventional Cardiac Catherterization			
	Isolation room			
	Kidney			
	Liver			
Hosp	•			
	MagneticResonance Imaging (MRI)	-		
	Mammograms Mobile Health Services			
Hosp	Multislice Spiral Computed Tomography (<64 slice CT)	1		
iiosp		1		
Hosp	Multislice Spiral Computed Tomography (<64+ slice CT)			
Hosp	Neonatal	-		
	Neurological services	1		
	Obstetrics	1		
	Occupational Health Services			
Hosp	Oncology Services			
Hosp	Orthopedic services			
	Outpatient Surgery			
	Pain Management			
Hosp	Palliative Care Program			
Hosp	Pediatric			
Hosp	Physical Rehabilitation			
Hosp	Positron Emission Tomography (PET)			
Hosp	Positron Emission Tomography/CT (PET/CT)			

	Inventory of Health Services 2012 -	Linn Cou	nty KS	
Cat	HC Services Offered in county: Yes / No	Hospital	HLTH Dept	Other
Hosp	Psychiatric Services			
Hosp	Radiology, Diagnostic			
	Radiology, Therapeutic			
Hosp	Reproductive Health			
Hosp	Robotic Surgery			
Hosp	Shaped Beam Radiation System 161			
Hosp	Single Photon Emission Computerized Tomography			
	Sleep Center			
	Social Work Services			
Hosp	Sports Medicine			
Hosp	Stereotactic Radiosurgery			
Hosp	Swing Bed Services			
Hosp	Transplant Services			
Hosp	Trauma Center			
Hosp	Ultrasound			
Hosp	Women's Health Services			
Hosp	Wound Care			
SR	Adult Day Care Program			
	Assisted Living			
SR	Home Health Services			
SR	Hospice			
SR	LongTerm Care			
SR	Nursing Home Services			
SR	Retirement Housing			
SR	Skilled Nursing Care			
ER	Emergency Services			
	Urgent Care Center			
	Ambulance Services			
SERV	Alcoholism-Drug Abuse			
	Blood Donor Center			
	Chiropractic Services			
	Complementary Medicine Services			
	Dental Services			YES
	Fitness Center			YES
_	Health Education Classes			120
	Health Fair (Annual)			YES
	Health Information Center			
	Health Screenings			
	Meals on Wheels			YES
	Nutrition Programs			
	Patient Education Center			
	Support Groups			
	Teen Outreach Services			
	Tobacco Treatment/Cessation Program			
	Transportation to Health Facilities			
	Wellness Program	-	-	

Providers Delivering Care							
in Maimi & Linn Counties KS							
		FTE	Miami County	Medical Center *			
	County	Visting					
# of FTE Providers working in county	Based	DRs *	MDs / DOs	PA/NP			
Primary Care:							
Family Practice	10.8	0.0	11.0	4.0			
Internal Medicine / Geriatrician	1.0	0.0	2.0	0.0			
Obstetrics/Gynecology	2.0	0.1	1.0	0.0			
Pediatrics	2.0	0.0	3.0	0.0			
Medicine Specialists:							
Allergy/Immunology	0.0	0.0	0.0				
Cardiology	1.0	0.0	13.0				
Dermatology	0.0	0.0	0.0				
Endocrinology	0.0	0.0	0.0				
Gastroenterology	0.0	0.0	0.0				
Oncology/RADO	0.0	0.0	0.0				
Infectious Diseases	0.0	0.0	0.0				
Nephrology	0.0	0.0	0.0				
Neurology	0.0	0.0	0.0				
Psychiatry	3.0	0.0	0.0				
Pulmonary	0.0	0.0	4.0				
Rheumatology	0.0	0.0	0.0				
Kneumatology	0.0	0.0	0.0				
Surgery Specialists:							
General Surgery / Colon / Oral	2.0	0.0	2.0				
Neurosurgery	0.0	0.0	0.0				
Ophthalmology	0.0	0.1	2.0				
Orthopedics	2.0	0.0	6.0	4.0			
Otolaryngology (ENT)	0.0	0.1	2.0				
Plastic/Reconstructive	0.0	0.1	1.0				
Thoracic/Cardiovascular/Vasc	0.0	0.0	0.0				
Urology	2.0	0.1	2.0				
3)							
Hospital Based:							
Anesthesia/Pain	0.0	0.0	11.0	4.0			
Emergency	4.2	0.0	16.0				
Radiology	0.0	0.0	41.0				
Pathology	0.0	0.0	17.0				
Hospitalist	0.0	0.0	0.0				
Neonatal/Perinatal	0.0	0.0	0.0				
Physical Medicine/Rehab	0.0	0.0	1.0				
Occ Medicine	0.0	0.0	0.0				
Podiatry	1.0	0.0	1.0				
Chiropractor	0.0	0.0	0.0				
Optometrist OD	10.0	0.1	0.0				
Dentists	11.0	0.0	0.0				
TOTALS			136.0	12.0			
IUIALO	52.0	0.6	136.0	12.0			

\* Total credentialed doctors, physician assistants & nurse practioners with MCMC

Visiting Specialist to Miami County Medical Center							
SPECIALTY - DR GROUP NAME CITY, STATE	SCHEDULE	LOCATION OF OUTREACH CLINIC					
<b>Cardiology</b> - Cardiology Services Dr. William Emmott Paola, KS	Five Days/Week	Miami County Medical Ctr. 2102 Baptiste Dr.					
<b>Gynecology</b> - Dr Sara Krueger Paola, KS	1st and 3rd Thursday	Miami County Medical Ctr. 2102 Baptiste Dr.					
<b>Opthalmology</b> - Dr Aaron Florkowski Paola, KS	2nd and 4th Wednesday	Miami County Medical Ctr. 2102 Baptiste Dr.					
<b>Otolaryngology</b> - Midwest ENT Dr. Brian Metz Paola, KS	1st Monday	Miami County Medical Ctr. 2102 Baptiste Dr.					
<b>Pain</b> - Johnson County Anesthesiologists Dr. Joseph Danda Paola, KS	Every Wednesday	Miami County Medical Ctr. 2102 Baptiste Dr.					
Plastic Surgery - Dr. Juan Nosti Paola, KS	1st, 3rd, and 5th Tuesday	Miami County Medical Ctr. 2102 Baptiste Dr.					

# **General Online Healthcare Resources**

# **Doctors and Dentists--General**

<u>AMA Physician Select: Online Doctor Finder</u> (American Medical Association) <u>DocFinder</u> (Administrators in Medicine) <u>Find a Dentist</u> (Academy of General Dentistry) <u>Find a Dentist: ADA Member Directory</u> (American Dental Association) <u>Physician Compare</u> (Centers for Medicare & Medicaid Services)

# **Hospitals and Clinics--General**

<u>Find a Health Center</u> (Health Resources and Services Administration) <u>Find a Provider: TRICARE Provider Directories</u> (TRICARE Management Activity) <u>Hospital Quality Compare</u> (Centers for Medicare & Medicaid Services)

# **Doctors and Dentists--Specialists**

ACOG's Physician Directory (American College of Obstetricians and Gynecologists) ACR: Geographic Membership <u>Directory</u> (American College of Rheumatology) <u>American College of Surgeons Membership Directory</u> (American College of Surgeons) American Osteopathic Association D.O. Database (American Osteopathic Association) ASGE: Find a Doctor (American Society for Gastrointestinal Endoscopy) Cancer Genetics Services Directory (National Cancer Institute) Child and Adolescent Psychiatrist Finder (American Academy of Child and Adolescent Psychiatry) Dystonia: Find a Health Care Professional (Dystonia Medical Research Foundation) Expert Locator: Immunologists (Jeffrey Modell Foundation) Find a Dermatologic Surgeon (American Society for Dermatologic Surgery) Find a Dermatologist (American Academy of Dermatology) Find a Gastroenterologist (American College of Gastroenterology) Find a Gynecologic Oncologist (Society of Gynecologic Oncologists) Find a Hand Surgeon (American Society for Surgery of the Hand) Find a Hematologist (American Society of Hematology) Find a Neurologist (American Academy of Neurology) Find a Pediatric Dentist (American Academy of Pediatric Dentistry) Find a Pediatrician or Pediatric Specialist (American Academy of Pediatrics) Find a Periodontist (American Academy of Periodontology) Find a Physical Medicine & Rehabilitation Physician (American Academy of Physical Medicine and Rehabilitation) Find a Plastic Surgeon (American Society of Plastic Surgeons) Find a Podiatrist (American Podiatric Medical Association) Find a Thyroid Specialist (American Thyroid Association) Find a Urologist (American Urological Association) Find an ACFAS Physician (American College of Foot and Ankle Surgeons) Find an Allergist/Immunologist: Search (American Academy of Allergy, Asthma, and Immunology) Find an Endocrinologist (Hormone Health Network) Find an Eye M.D. (American Academy of Ophthalmology) Find an Interventional Radiologist (Society of Interventional Radiology) Find an Oncologist (American Society of Clinical Oncology) Find an Oral and Maxillofacial Surgeon (American Association of Oral and Maxillofacial Surgeons) Find an Orthopaedic Foot and Ankle MD (American Orthopaedic Foot and Ankle Society) Find an Otolaryngologist (ENT) (American Academy of Otolaryngology--Head and Neck Surgery) Finding an Eye Care Professional (National Eye Institute) GI Locator Service (American Gastroenterological Association)

# **Other Healthcare Providers**

AMTA's Find a Massage Therapist (American Massage Therapy Association) Cancer Genetics Services Directory (National Cancer Institute) Find a Diabetes Educator (American Association of Diabetes Educators) Find a Genetic Counselor (National Society of Genetic Counselors) Find a Midwife (American College of Nurse-Midwives) Find a Nurse Practitioner (American Academy of Nurse Practitioners) Find a Physical Therapist (American Physical Therapy Association) Find a Professional: Online Directory of Audiology and Speech-Language Pathology Programs (American Speech-Language-Hearing Association) Find a Registered Dietitian (Academy of Nutrition and Dietetics) Find a Therapist (Anxiety Disorders Association of America) Find an Audiologist (American Academy of Audiology) Manual Lymphatic Drainage Therapists (National Lymphedema Network) National Register of Health Service Providers in Psychology (National Register of Health Service Providers in Psychology) NCCAOM: Find Nationally Certified Practitioners (National Certification Commission for Acupuncture and Oriental Medicine) Search for an Emergency Contraception Provider in the United States (Princeton University, Office of Population Research)

# **Hospitals and Clinics--Specialized**

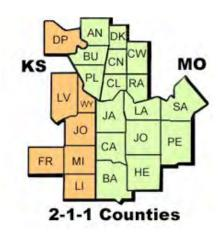
Accredited Birth Centers (Commission for the Accreditation of Birth Centers) Alzheimer's Disease Research Centers (National Institute on Aging) Cystic Fibrosis Foundation: Find a Chapter (Cystic Fibrosis Foundation) Cystic Fibrosis Foundation: Find an Accredited Care Center (Cystic Fibrosis Foundation) Dialysis Facility Compare (Centers for Medicare & Medicaid Services) FDA Certified Mammography Facilities (Food and Drug Administration) Find a Free Clinic (National Association of Free Clinics) Find an Indian Health Service Facility (Indian Health Service) Find Treatment Centers (American Cancer Society) Genetics Clinic Directory Search (University of Washington) Locate a Sleep Center in the United States by Zip Code (American Academy of Sleep Medicine) MDA ALS Centers (Muscular Dystrophy Association) Mental Health Services Locator (Substance Abuse and Mental Health Services Administration) NCI Designated Cancer Centers (National Cancer Institute) Neurofibromatosis Specialists (Children's Tumor Foundation) Post-Polio Directory 2011: Post-Polio Clinics, Health Professionals, Support Groups (Post-Polio Health International including International Ventilator Users Network) Spina Bifida Clinic Directory (Spina Bifida Association of America) Substance Abuse Treatment Facility Locator (Substance Abuse and Mental Health Services Administration) Transplant Center Search Form (BMT InfoNet) U.S. NMDP Transplant Centers (National Marrow Donor Program) VA Health Care Facilities Locator & Directory (Veterans Health Administration) Where to Donate Blood (AABB) Where to Donate Cord Blood (National Marrow Donor Program)

# Other Healthcare Facilities and Services

Alzheimer's Disease Resource Locator (Fisher Center for Alzheimer's Research Foundation) American College of Radiology Accredited Facility Search (American College of Radiology) APA District Branch / State Association Directory (American Psychiatric Association) Directory of Organizations (Deafness and Communication Disorders) (National Institute on Deafness and Other Communication Disorders) Dog Guide Schools in the United States (American Foundation for the Blind) Eldercare Locator (Dept. of Health and Human Services) Find a Hospice or Palliative Care Program (National Hospice and Palliative Care Organization) Find Services (for People with Vision Loss) (American Foundation for the Blind) Find Urgent Care Centers by State (Urgent Care Association of America) Genetic Testing Laboratory Directory (University of Washington) Home Health Compare (Centers for Medicare & Medicaid Services) Medicare: Helpful Contacts (Centers for Medicare & Medicaid Services) Muscular Dystrophy Association Clinics and Services (Muscular Dystrophy Association) National Foster Care and Adoption Directory Search (Children's Bureau) Nursing Home Compare (Centers for Medicare & Medicaid Services) Organizations That Offer Support Services (National Cancer Institute) Poison Control Centers (American Association of Poison Control Centers) Resources and Information for Parents about Braille (American Foundation for the Blind) State-Based Physical Activity Program Directory (Centers for Disease Control and Prevention) TSA Chapters in the USA (Tourette Syndrome Association) Violence against Women: Resources by State (Dept. of Health and Human Services, Office on Women's Health) Where to Find Hair Loss Accessories and Breast Cancer Products (American Cancer Society)

**SOURCE**: MedlinePlus provides links to directories to help you find libraries, health professionals, services and facilities. NLM does not endorse or recommend the organizations that produce these directories, nor the individuals or organizations that are included in the directories.

# United Way 2-1-1 Get Help. Give Help. My resource connection <a href="http://ims.jocogov.org/rc/">http://ims.jocogov.org/rc/</a>



Need to find counseling? A health clinic? Job training? A food pantry? Want to volunteer or donate goods? Don't waste valuable time trying to find the right resource. By simply dialing 2-1-1 on your phone, you can make just one call to find or give help.

United Way 2-1-1 spans a 23-county area, including 7 counties in Kansas and 16 in Missouri, and has access to literally thousands of resources. And that comprehensive database is constantly being updated so you'll have accurate information. Plus, United Way 2-1-1 saves 9-1-1 for life and death emergencies.

United Way 2-1-1 is an easy-to-remember central phone number connecting people with available community resources and volunteer opportunities. You'll reach a trained, caring professional 7 days a week, 24 hours a day, 365 days a year. All for free, all confidential.

issues, particularly those requiring advocacy. The health care advocate can help with prescription assistance, medical supplies and equipment, medical transportation, referrals to community clinics, in-home health aid, support groups, immunizations and more.

For additional information about United Way's 2-1-1 services, call (816) 474-5112 or toll free at (866) 320-5764.

# Miami County Area Health Services Directory Table of Contents

# **Emergency Numbers**

Police/Sheriff 911

Fire 911

Ambulance 911

# **Non-Emergency Numbers**

Miami County Sheriff 294-4444

Miami County Ambulance 294-5010

# **Municipal Non-Emergency Numbers**

	Police/Sheriff	<u>Fire</u>
Bucyrus	294-4444	755-2121
Fontana	294-4444	849-3123
Hillsdale	294-4444	755-2121
Louisburg	837-3191	837-4700
Osawatomie	755-2101	755-2121
Paola	259-3631	783-4756

To provide updated information or to add new health and medical services to this directory, please contact:

Miami County Extension

104 South Brayman (Paola)

913-294-4306

www.miami.ksu.edu

#### **Other Emergency Numbers**

Kansas Child/Adult Abuse and Neglect **Hotline** 

800-922-5330

www.srskansas.org/hotlines.html

**Domestic Violence Hotline** 

800-799-7233 www.ndvh.org

**Emergency Management (Topeka)** 

785-274-1409

www.accesskansas.org/kdem

**Federal Bureau of Investigation** 

866-483-5137

www.fbi.gov/congress/congress01/caruso100

301.htm

Kansas Arson/Crime Hotline

800-KS-CRIME 800-572-1763

www.accesskansas.org/kbi

Kansas Bureau of Investigation (Topeka)

785-296-8200

www.accesskansas.org/kbi

**Kansas Crisis Hotline (Domestic** Violence/Sexual Assault)

888-END-ABUSE www.kcsdv.org

**Kansas Road Conditions** 

866-511-KDOT

511

www.ksdot.org

**Poison Control Center** 

800-222-1222

www.aapcc.org

**Suicide Prevention Hotline** 

800-SUICIDE

http://hopeline.com

800-273-TALK

www.suicidepreventionlifeline.com

**Toxic Chemical and Oil Spills** 

800-424-8802

www.epa.gov/region02/contact.htm

#### **Health Services**

# **Hospitals**

**Miami County Medical Center** 

2100 Baptiste Drive (Paola)

294-2327

www.olathehealth.org/About-Us/Mjami-

County-Medical-Center

Miami County Medical Center Services

Include:

Cardiology General Surgery Gynecology Otolaryngology Orthopedic Surgery Pain Management Plastic Surgery Podiatry

## **Health Department**

**Miami County Health Department** 

1201 Lakemary Drive (Paola)

294-2431

www.miamicountyks.org/health\_dept.html

Miami County Health Department Services

Include:

Day Care Licensing Family Planning Health Start **Immunizations** 

Kan-Be-Healthy Screenings

WIC

Walk-In Services

Blood Pressure Blood Sugar General Counseling Hemoglobin Immunizations Injections TB Testing Urinalysis

#### **Mental Health**

**Elizabeth Layton Center** 

505 South Hospital Drive (Paola)

557-9096

www.laytoncenter.org

# **Medical Professionals**

#### Chiropractors

**Fulk Chiropractic Acupuncture** 

1313 Baptiste Drive (Paola)

294-3851

**Miami County Chiropractic Office** 

11 South Broadway (Paola)

837-2910

#### Clinics

#### **Associates in Family Care**

100 Main Street (Osawatomie) 755-3044 2102 Baptiste Drive (Paola) 557-5678 www.olathehealth.org

#### **Louisburg Family Care**

102 W. Crestview Circle (Louisburg) 837-4299 www.olathehealth.org

#### **Donald Banks, MD**

705 Baptiste Drive (Paola) 294-2305

### **Kansas Orthopedic Specialist**

2102 Baptiste Drive (Paola) 557-3800

www.olathehealth.org

### **Heartland Podiatry**

2102 Baptiste Drive (Paola) 557-2300 www.olathehealth.org

#### **Miami County Surgical Associates**

2102 Baptiste Drive (Paola) 557-0700

www.olathehealth.org

#### **Cardiology Services**

2102 Baptiste Drive (Paola) 557-9113 www.olathehealth.org

#### **Dentists**

#### **Douglas M Slawson**

22 South Silver (Paola) 294-4321

#### Sam Bowden

1258 W. Amity Road (Louisburg) 837-3096

### **Hannah Orthodontics**

4 South Berkley (Louisburg) 837-3500

#### Jay M Oltjen

24 South Silver Street (Paola) 294-4848

# **Sanders Family Dentistry**

28 West Peoria Street (Paola) 294-5377

#### **Optometrists**

# The Eyecare Associates of Osawatomie Kari L Burchett and Dr's Harriot (2)

524 Brown Avenue (Osawatomie) 256-2176

#### www.oseyecare.com

### **The Eyedoctors Optometrists**

14 East Peoria Street (Paola) 294-4342 www.theeyedoctors.net

#### **Pharmacies**

### **Auburn Pharmacy**

311 North Hospital Drive (Paola) 294-3516

### **Rockers Pharmacy**

2 East Peoria Street (Paola) 294-2715

#### **Rehabilitation Services**

# Louisburg Healthcare & Rehabilitation Center

1200 South Broadway (Louisburg) 837-2916

#### **Louisburg Rehabilitation**

102 West Crestview Circle (Louisburg) 837-1600 www.olathehealth.org

#### **Osawatomie Rehabilitation**

539 Main Street (Osawatomie) 755-2078 www.olathehealth.org

## Miami County Medical Center Rehabilitation

2100 Baptiste Dr. (Paola) 294-6679 www.olathehealth.org

### **Other Health Care Services**

#### **General Health Services**

# Home Health Services of Olathe Medical Center

20333 West 151st Street (Olathe) 913-324-8515

#### Miami County Health Department

1201 Lakemary Drive (Paola) 294-2431 <u>www.miamicountyks.org/h</u>ealth\_dept.html

# Assisted Living/Nursing Homes/TLC

# Louisburg Healthcare & Rehabilitation Center

1200 South Broadway (Louisburg) 837-2916

#### Vintage Park

601 North East Street (Paola) 557-0202

#### Vintage Park

1520 Parker Ave. (Osawatomie) 755-2167

#### Vintage Park

202 Rogers Road (Louisburg) 837-5133

### **Country Club Estates**

2 Lewis Dr. (Paola) 294-4531

#### Diabetes

#### **Arriva Medical**

800-375-5137

#### **Diabetes Care Club**

888-395-6009

#### Miami County Medical Center Diabetes Education

2100 Baptiste Dr. (Paola) 294-6638

#### **Disability Services**

# **American Disability Group**

877-790-8899

#### **Kansas Department on Aging**

800-432-3535

www.agingkansas.org/index.htm

### **Lakemary Center**

100 Lakemary Drive (Paola) 557-4000 501 South Hospital, Suite 400 (Paola) 294-4343

www.lakemaryctr.org

# **Domestic/Family Violence**

#### Child/Adult Abuse Hotline

800-922-5330

http://www.srskansas.org/services/child\_protective\_services.htm

# **Family Crisis Center**

(Great Bend) Hotline: 792-1885 Business Line: 793-1965

#### Safe Home

24-Hour Hotline: 913-262-2868

#### **General Information – Women's Shelters**

#### www.WomenShelters.org

#### **Kansas Crisis Hotline**

Manhattan 785-539-7935

#### **Sexual Assault/Domestic Violence**

**Center** (Hutchinson) Hotline: 800-701-3630 Business Line: 663-2522

#### **Educational Training Opportunities**

#### **Association of Continuing Education**

620-792-3218

### **Food Programs**

#### Kansas Food 4 Life

4 Northwest 25<sup>th</sup> Road (Great Bend) 793-7100

#### **Kansas Food Bank**

1919 East Douglas (Wichita) 316-265-4421 www.kansasfoodbank.org

#### **Government Healthcare**

#### Kansas Department on Aging (KDOA)

503 S. Kansas Avenue Topeka, KS66603 785-296-4986 or 1-1-800-432-3535 www.agingkansas.org/

# Kansas Department of Health and Environment (KDHE)

CurtisStateOfficeBuilding 1000 SW Jackson Topeka, KS66603 785-296-1500 www.kdheks.gov/contact.html

#### MEDICAID

Kansas Department of Social & Rehabilitation Services (SRS) 3000 Broadway Hays, KS 67601 785-628-1066

#### **MEDICARE**

Social Security Administration 1212 East 27<sup>th</sup> Street Hays, KS 67601 785-625-3496

# East Central Kansas Area Agency on Aging

117 South Main Street Ottawa, KS 66067 785-242-7200 www.eckaaa.org

## Social & Rehabilitation Services (SRS)

3000 Broadway Hays, KS 67601 785-628-1066

**Social Security Administration** 

1212 East 27<sup>th</sup> Street Hays, KS 67601 785-625-3496

#### **Health and Fitness Centers**

#### **BodyMaxx Fitness**

708 Baptiste Drive (Paola) 294-1000 www.bodymaxxfitness.com

Intellicare Network

909 North Pearl Street (Paola) 294-8404

Louisburg Athletic Club

401 South Metcalf Road (Louisburg) 837-1400 www.louisburgathleticclub.com

**Miami County Family YMCA** 

300 11<sup>th</sup> Street (Osawatomie) 755-3622

### **Home Health**

#### Home Health Services of Olathe Medical Center

20333 West 151st Street (Olathe) 913-324-8515

## Hospice

# Hospice Services of Olathe Medical Center

20333 West 151st Street (Olathe) 913-324-8515

### **Hospice Care of Kansas**

212 North Hospital Drive (Paola) 294-2300

### **Massage Therapy**

# Sheila's Spa

8A South Broadway Street (Louisburg) 837-2242

www.sheilafarrow-cmt.com

### **Medical Equipment and Supplies**

#### **American Medical Sales and Repair**

866-637-6803

#### **Westrock Incorporated**

909 North Pearl Street (Paola)

294-5200

#### **School Nurses**

### **Holy Rosary-Wea Catholic Church**

School of Religion 22779 Metcalf Avenue (Bucyrus) 533-2462

www.holyrosarywea.org

### Louisburg Public Schools - USD 416

Rockville Ēlementary School
977 North Rockville Road (Louisburg)
837-1970
Broadmoor Elementary School
105 South 5<sup>th</sup> Street East (Louisburg)
837-1900
Louisburg Middle School
505 East Amity (Louisburg)
837-1800
Louisburg High School
202 Aquatic Drive (Louisburg)
837-1720
www.usd416.org

#### Osawatomie Public Schools - USD 367

Trojan Elementary School
1901 Parker Avenue (Osawatomie)
755-4133
Osawatomie Middle School
428 Pacific Avenue (Osawatomie)
755-4155
Osawatomie High School
1200 Trojan Drive (Osawatomie)
755-2191
www.usd367.k12.ks.us

#### Paola Public Schools - USD 368

Cottonwood Elementary School
709 Hedge Lane (Paola)
294-8050
Sunflower Elementary School
1401 East 303<sup>rd</sup> Street (Paola)
294-8040
Paola Middle School
405 North Hospital Drive (Paola)
294-8030
Paola High School
401 North Angela Drive (Paola)
294-8010
www.usd368.org

#### **Senior Services**

# East Central Kansas Area Agency on Aging

117 South Main Street Ottawa, KS 66067 785-242-7200 www.eckaaa.org

#### Elder Care, Inc.

PO Box 1364 (Great Bend) 792-5942

#### **Senior Citizens Center**

121 West Wea Street (Paola) 294-4630

### **Veterinary Services**

#### **Animal Care Clinic**

600 Pacific Avenue (Osawatomie) 755-3832

#### Fred M DeHoff

(Louisburg) 837-5341

# **Louisburg Animal Clinic**

704 West Amity Street (Louisburg) 837-5341

#### **Miami Veterinary Clinic**

602 Baptiste Drive (Paola) 294-3250

#### **Novartis Animal Health**

23805 Antioch Road (Bucyrus) 533-4102

#### **Osawatomie Pet Clinic**

309 Eastgate Drive (Osawatomie) 755-6754

#### **Red Oak Animal Hospital**

22345 Antioch Road (Bucyrus) 533-2370

www.redoakanimalhospital.com

# **Town & Country Equine Hospital**

27965 Beaver Creek Road (Louisburg) 837-4707

www.townandcountryequinehospital.com

# **Local Government, Community, and Social Services**

#### **Adult Protection**

# **Adult Protective Services (SRS)**

800-922-5330

www.srskansas.org/ISD/ees/adult.htm

### **Elder Abuse Hotline**

800-842-0078

www.elderabusecenter.org

Kansas Department of Social and Rehabilitation Services West Region Protection Reporting Center

800-922-5330

### **Alcohol and Drug Treatment**

**Alcohol and Drug Abuse Services** 

800-586-3690

http://www.srskansas.org/services/alcdrug\_assess.htm

#### **Alcohol Detoxification 24-Hour Helpline**

877-403-3387

www.ACenterForRecovery.com

#### **Center for Recovery**

877-403-6236

#### **G&G Addiction Treatment Center**

866-439-1807

#### **Road Less Traveled**

866-486-1812

#### **Seabrook House**

800-579-0377

#### **The Treatment Center**

888-433-9869

#### **Child Protection**

Kansas Department of Social and Rehabilitation Services West Region Protection Reporting Center – i.e. PROTECTION REPORT CENTER FOR ABUSE

1-1-800-922-5330 Available 24 hours/7 days per week – including holidays

# **Children and Youth**

#### Children's Alliance

627 Southwest Topeka Boulevard (Topeka) 235-5437

www.childally.org

### Kansas Children's Service League

800-332-6378 www.kcsl.org

#### **Community Centers**

#### Community Center

19 East Peoria Street (Paola) 259-3650

#### **Crime Prevention**

#### **Kansas Highway Patrol**

27960 Beaver Creek Road (Louisburg) 837-5621

#### **Louisburg Police Department**

209 South Metcalf Road (Louisburg)

# **Miami County Crime Stoppers**

118 South Pearl Street (Paola) 294-8477

# **Paola Police Department**

805 North Pearl Street (Paola) 259-3631

# Day Care Providers – Adult

### **Miami County Medical Center**

2100 Baptiste Drive (Paola) 294-2327 www.olathehealth.org/About-Us/Miami-County-Medical-Center

# **Day Care Providers - Children**

**Buttons & Bows Home Day Care** 9 North Metcalf Terrace (Louisburg) 837-4648

# **Kiddie Kampus Daycare**

5 East Piankishaw Street (Paola) 294-9060

#### **Kiddie Lane Day Care**

1101 East Industrial Park Road (Paola) 294-4111

# **Kreative Korner**

31710 Old Kansas City Road (Paola) 294-3310

# **Little Lambs Preschool Childcare**

1016 North Pearl Street (Paola) 294-5198

#### **Sonshine Preschool**

401 East Piankshaw Street (Paola) 294-5925

# **Extension Office**

### **Miami County Extension**

104 South Brayman (Paola) 294-4306 www.miami.ksu.edu

#### **Funeral Homes**

#### **Eddy-Birchard**

203 Main St. (Osawatomie) 755-2114

#### **Penwell-Gabel Funeral Homes & Crematory**

120 South Broadway (Louisburg) 837-4310 305 North Pearl (Paola) 294-2372 605 O'Neal Ave. (Osawatomie) 755-6500 www.penwellgabel.com

#### **Head Start**

#### **Paola Head Start**

302 North Oak Street (Paola) 294-4880 608 10<sup>th</sup> St. (Osawatomie) 755-2018

#### Housing

#### **Corp Housing Equity**

14482 West 118<sup>th</sup> Terrace (Olathe) 261-8067

#### **Paola Housing Authority**

310 South Iron Street (Paola) 294-4731

#### **Legal Services**

#### **Barkis Law Office**

1007 West Amity (Louisburg) 837-5353 112 South Pearl (Paola) 294-2501

#### Clyde & Wood

259-1700

### **Domoney Law Office**

131 South Pearl Street (Paola) 294-2800

#### East Central Kansas Area Agency on Aging

117 South Main Street Ottawa, KS 66067 785-242-7200 www.eckaaa.org

#### Hartley & Hartley

16206 W 319<sup>th</sup> St. (Paola) 294-4512

### **Nicholson Law Office**

26 West Peoria Street (Paola) 294-4512

#### Sheila M Schultz

131 South Pearl Street (Paola) 294-2800

#### Steven A Jenson

13 South Pearl Street (Paola) 294-2200

#### **Amy Winterscheid**

13 South Pearl Street (Paola) 294-3400

#### Lee H. Tetwiler

133 South Pearl Street (Paola) 294-2339

#### **Shawver & Shawver**

18 East Wea Street (Paola) 294-2400

#### Libraries, Parks and Recreation

#### **Cedar Gove Feline Conservation Park**

3783 Highway K68 (Louisburg) 837-5515

#### **Dance Expressions**

2 ½ East Peoria Street (Paola) 294-3440

www.destudios.com

#### Hillsdale State Park

26001 West 255<sup>th</sup> Street (Paola) 783-4507

# Louisburg Library

206 South Broadway Street (Louisburg) 837-2217 www.louisburglibrary.org

### **Louisburg Swimming Pool**

2 Aquatic Drive (Louisburg) 837-3555

#### **Miami County Family YMCA**

300 11<sup>th</sup> Street (Osawatomie) 755-3622

# **Paola City Library**

101 East Peoria Street (Paola) 259-3655 www.paolalibrary.org

#### \_\_\_\_\_

**Osawatomie Public Library** 527 Brown Avenue (Osawatomie) 755-2136 www.osawatomie.orq

# **Osawatomie Swimming Pool**

110 11<sup>th</sup> Street (Osawatomie) 755-4211

#### **Paola Swimming Pool**

10 Wallace Park Drive (Paola) 259-3660

#### **Powell Pumpkin Patch**

25695 Spring Valley Road (Louisburg) 837-2212

www.powellpumpkinpatch.com

#### Water Sports

25825 Edgemore Road (Paola) 783-4300 www.kcwatersports.com

#### **Pregnancy Services**

### **Adoption is a Choice**

877-524-5614

#### **Adoption Network**

888-281-8054

#### **Adoption Spacebook**

866-881-4376

#### **Graceful Adoptions**

888-896-7787

#### Kansas Children's Service League

877-530-5275 www.kcsl.org

### **Miami County Health Department**

1201 Lakemary Drive (Paola) 294-2431

www.miamicountyks.org/health\_dept.html

#### **Public Information**

# **Louisburg Chamber of Commerce**

5 Peoria Street, #103 (Louisburg) 837-2826

www.fnblouisburg.com

#### **Osawatomie Chamber of Commerce**

628 Main Street (Osawatomie) 755-4114

www.osawatomiechamber.org

## **Paola Chamber of Commerce**

3 West Wea Street (Paola) 294-4335

www.paolachamber.org

#### Rape

# **Domestic Violence and Rape Hotline**

888-874-1499

#### **Family Crisis Center**

1806 12<sup>th</sup> Street (Great Bend) 793-1885

#### Kansas Crisis Hotline

Manhattan 785-539-7935 800-727-2785

#### **Red Cross**

#### American Red Cross

1600 Washington Boulevard (Kansas City) 913-321-6314 www.kck.redcross.org

#### **Social Security**

#### **Social Security Administration**

800-772-1213 800-325-0778 www.ssa.gov

#### **Transportation**

#### **General Public Transportation**

121 West Wea Street 294-4630

# **Miami County Airport**

32580 Airport Road (Paola) 755-2345

#### **Paola Taxi Service**

109 N. Silver St. 294-2266

# 24/7 Ride Anytime Miami County

Paola 294-5226

# State and National Information, Services, Support

#### **Adult Protection**

#### **Adult Protection Services**

1-800-922-5330

www.srskansas.org/SD/ees/adult.htm

# Domestic Violence and Sexual Assault (DVACK)

1-800-874-1499 www.dvack.org

# Elder Abuse Hotline

800-842-0078

www.elderabusecenter.org

#### **Elder and Nursing Home Abuse Legal**

www.resource4nursinghomeabuse.com/index.html

# Kansas Coalition Against Sexual and Domestic Violence

1-888-END-ABUSE (363-2287)

www.kcsdv.org/ksresources.html

**Kansas Department on Aging Adult Care Complaint Program** 

1-800-842-0078

**Metropolitan Organization to Counter** Sexual Assault Advocacy (MOCSA)

913-642-0233

**National Center on Elder Abuse** 

(Administration on Aging)

www.ncea.gov/NCEAroot/Main Site?Find Help/Hel

p Hotline.aspx

**National Domestic Violence Hotline** 

1-800-799-SAFE(799-7233) 1-800-787-3224 (TTY)

www.ndvh.org

**National Sexual Assault Hotline** 

1-800-994-9662

1-888-220-5416 (TTY)

www.4woman.gov/fag/sexualassualt.htm

**National Suicide Prevention Lifeline** 

1-800-273-8255

**Poison Center** 

1-800-222-1222

Rape Hotline

1-800-656-4673

**Sexual Assault and Domestic Violence Crisis** Line

1-800-701-3630

Social and Rehabilitation Services (SRS)

1-888-369-4777 (HAYS)

www.srskansas.org

Suicide Prevention Helpline

1-785-841-2345

**Alcohol and Drug Treatment Programs** 

A 1 A Detox Treatment

1-800-757-0771

HAAAAA

1-800-993-3869

**Abandon A Addiction** 

1-800-405-4810

**Able Detox-Rehab Treatment** 

1-800-577-2481 (NATIONAL)

**Abuse Addiction Agency** 

1-800-861-1768

www.thewatershed.com

AIC (Assessment Information Classes)

1-888-764-5510

**Al-Anon Family Group** 

1-888-4AL-ANON (425-2666) www.al-anon.alateen.org

**Alcohol and Drug Abuse Hotline** 

800-ALCOHOL

**Alcohol and Drug Abuse Services** 

800-586-3690

http://www.srskansas.org/services/alc-

drug assess.htm

**Alcohol and Drug Addiction Treatment** 

**Programs** 

1-800-510-9435

**Alcohol and Drug Helpline** 

1-800-821-4357

**Alcoholism/Drug Addiction Treatment** 

Center

800-477-3447

**Elizabeth Layton Center** 

Paola

913-557-9096

**Kansas Alcohol and Drug Abuse Services** Hotline

800-586-3690

http://www.srskansas.org/services/alc-

drug assess.htm

**Lighthouse Presbyterian Church** 

1402 E. 303<sup>rd</sup> St. (Paola)

294-2400

**Louisburg Baptist Temple** 

6961 W. 271st St. (Louisburg)

837-2979

**Mothers Against Drunk Driving** 

1-800-GET-MADD (438-6233)

www.madd.org

**National Council on Alcoholism and Drug** 

Dependence, Inc.

1-800-NCA-CALL (622-2255)

www.ncadd.org

**Recovery Connection** 

www.recoveryconnection.org

**Regional Prevention Centers of Kansas** 

1-800-757-2180

www.smokyhillfoundation.com/rpc-locate.html

**Cross Points Assembly of God** 

1016 N. Pearl St. (Paola)

294-2429

**Better Business Bureau** 

**Better Business Bureau** 

328 Laura (Wichita)

316-263-3146

http://www.wichita.bbb.org

#### **Children and Youth**

#### Adoption

800-862-3678

http://www.adopt.org/

#### **Boys and GirlsTown National Hotline**

1-800-448-3000

www.girlsandboystown.org

#### Child/Adult Abuse and Neglect Hotline

800-922-5330

http://www.srskansas.org/

#### **Child Abuse Hotline**

1-800-922-5330

### **Child Abuse National Hotline**

800-422-4453

800-222-4453 (TDD)

http://www.childhelpusa.org/home

#### **Child Abuse National Hotline**

1-800-4-A-CHILD (422-4453)

www.childabuse.com

#### **Child Find of America**

1-800-426-5678

#### **Child Help USA National Child Abuse Hotline**

1-800-422-4453

#### **Child Protective Services**

800-922-5330

www.srskansas.org/services/child protective servi

#### **HealthWave**

P.O. Box 3599

Topeka, KS66601 1-800-792-4884

1-800-792-4292 (TTY)

www.kansashealthwave.org

# **Heartspring (Institute of Logopedics)** 8700 E. 29<sup>TH</sup> North

Wichita, KS67226

www.heartspring.org

#### Kansas Big Brothers/Big Sisters

1-888-KS4-BIGS

www.ksbbbs.org

### Kansas Children's Service League (Hays)

785-625-2244 1-877-530-5275

www.kcsl.org

# Kansas Department of Health and

**Environment** 

785-296-1500 www.kdheks.gov

e-mail: info@kdheks.gov

#### **Kansas Society for Crippled Children**

106 W. Douglas, Suite 900 Wichita, KS67202 1-800-624-4530

316-262-4676

www.kssociety.org

#### **National Runaway Switchboard**

1-800-RUNAWAY

www.1800runaway.org/

# **National Society for Missing and Exploited**

1-800-THE-LOST (843-5678)

www.missingkids.com

#### **Parents Anonymous Help Line**

800-345-5044

http://www.parentsanonymous.org/paIndex10.ht

#### **Runaway Line**

800-621-4000

800-621-0394 (TDD)

http://www.1800runaway.org/

#### **Talking Books**

800-362-0699

http://skyways.lib.ks.us/KSL/talking/ksl\_bph.html

#### **Community Action**

#### **Peace Corps**

800-424-8580

www.peacecorps.gov

#### **Public Affairs Hotline (Kansas Corporation** Commission)

800-662-0027

www.kcc.state.ks.us

### Counseling

#### Care Counseling

Family counseling services for Kansas and Missouri

1-888-999-2196

### **Carl Feril Counseling**

608 North Exchange (St. John)

620-549-6411

#### CastlewoodTreatmentCenter for Eating Disorders

1-888-822-8938

www.castlewoodtc.com

#### **Catholic Charities**

1-888-468-6909

www.catholiccharitiessalina.org

### **Center for Counseling**

5815 West Broadway (Great Bend)

800-875-2544

#### **Central Kansas Mental HealthCenter**

1-800-794-8281

Will roll over after hours to a crisis number.

#### **Consumer Credit Counseling Services**

800-279-2227

http://www.kscccs.org/

#### **Kansas Problem Gambling Hotline**

866-662-3800

http://www.ksmhc.org/Services/gambling.htm

#### **National Hopeline Network**

1-800-SUICIDE (785-2433)

www.hopeline.com

### **National Problem Gambling Hotline**

1-800-552-4700

www.npgaw.org

#### **Samaritan Counseling Center**

1602 N. Main Street Hutchinson, KS67501 620-662-7835

http://cmc.pdswebpro.com/

#### **Self-Help Network of Kansas**

1-800-445-0116

www.selfhelpnetwork.wichita.edu

# **Senior Health Insurance Counseling**

1-800-860-5260

www.agingkansas.org

#### **Sunflower Family Services, Inc.**

(adoption, crisis pregnancy, conflict solution center)

1-877-457-5437

www.sunflowerfamily.org

# **Disability Services**

# American Association of People with Disabilities (AAPD)

www.aapd.com

#### **American Council for the Blind**

1-800-424-8666

www.acb.org

# Americans with Disabilities Act Information Hotline

1-800-514-0301

1-800-514-0383 (TTY)

www.ada.gov

# Disability Advocates of Kansas, Incorporated

1-866-529-3824

www.disabilitysecrets.com

#### **Disability Group, Incorporated**

1-888-236-3348

www.disabilitygroup.com

#### DisabilityRightsCenter of Kansas (DRC)

Formerly Kansas Advocacy & Protective Services

1-877-776-1541 1-877-335-3725 (TTY)

www.drckansas.org

#### **Hearing Healthcare Associates**

800-448-0215

# Kansas Commission for the Deaf and Hearing Impaired

1-800-432-0698

www.srskansas.org/kcdhh

### Kansas Relay Center (Hearing Impaired service)

1-800-766-3777

www.kansasrelay.com

#### **NationalCenter for Learning Disabilities**

1-888-575-7373

www.ncld.org

# National Library Services for Blind & Physically Handicapped

www.loc.gov/nls/ 1-800-424-8567

1-800-424-8567

#### **Parmele Law Firm**

 $8623\ East\ 32^{nd}\ Street\ North\ Suite\ 100\ (Wichita)$  877-267-6300

# Environment

#### **Environmental Protection Agency**

1-800-223-0425 913-321-9516 (TTY)

www.epa.gov

# Kansas Department of Health and Environment

Salina785-827-9639

Hays 785-625-5663 Topeka785-296-1500

www.kdheks.gov

#### Food and Drug

#### **Center for Food Safety and Applied Nutrition**

1-888-SAFEFOOD (723-3366)

www.cfsan.fda.gov/

www.healthfinder.gov/docs/doc03647.htm

#### **US Consumer Product Safety Commission**

800-638-2772

800-638-8270 (TDD)

www.cpsc.gov

# **USDA Meat and Poultry Hotline**

1-888-674-6854

1-800-256-7072 (TTY)

www.fsis.usda.gov/

#### **U.S. Food and Drug Administration**

1-888-INFO-FDA 1-888-463-6332

www.fsis.usda.gov/

#### **Poison Hotline**

1-800-222-1222

#### **Health Services**

#### **American Cancer Society**

800-227-2345 www.cancer.org

#### **American Diabetes Association**

800-DIABETES (342-2383) www.diabetes.org

#### AIDS/HIV Center for Disease Control and Prevention

800-CDC-INFO 888-232-6348 (TTY) http://www.cdc.gov/hiv/

#### **AIDS/STD National Hot Line**

800-342-AIDS 800-227-8922 (STD line)

#### **American Health Assistance Foundation**

800-437-2423 www.ahaf.org

#### **American Heart Association**

800-242-8721

www.americanheart.org

#### **American Lung Association**

800-586-4872

#### **American Stroke Association**

1-888-4-STROKE www.american heart.org

#### **Center for Disease Control and Prevention**

800-CDC-INFO 888-232-6348 (TTY) http://www.cdc.gov/hiv/

#### **Elder Care Helpline**

www.eldercarelink.com

#### **Eye Care Council**

800-960-EYES www.seetolearn.com

#### **Kansas Foundation for Medical Care**

800-432-0407 www.kfmc.org

# **National Health Information Center**

800-336-4797 www.health.gov/nhic

#### **National Cancer Information Center**

800-227-2345 866-228-4327 (TTY) www.cancer.org

#### **National Institute on Deafness and Other Communication Disorders Information**

Clearinghouse

800-241-1044 800-241-1055 (TTY) www.nidcd.nih.gov

#### Hospice

#### **Hospice-Kansas Association**

800-767-4965

#### **Kansas Hospice and Palliative Care** Organization

888-202-5433

www.lifeproject.org/akh.htm

### Southwind Hospice, Incorporated

www.southwindhospice.com

785-483-3161

#### Housing

#### **Kansas Housing Resources Corporation**

785-296-2065 www.housingcorp.org

#### **US Department of Housing and Urban** Development

Kansas Regional Office 913-551-5462

#### **Legal Services**

#### East Central Kansas Area Agency on Aging

117 South Main Street Ottawa, KS 66067 785-242-7200 www.eckaaa.org

#### **Kansas Attorney General**

800-432-2310 (Consumer Protection) 800-828-9745 (Crime Victims' Rights) 800-766-3777 (TTY) http://www.ksag.org/

#### **Kansas Bar Association**

785-234-5696 www.ksbar.org

# **Kansas Department on Aging**

800-432-3535

www.agingkansas.org/index.htm

#### **Kansas Legal Services**

800-723-6953

www.kansaslegalservices.org

# **Medicaid Services**

#### **First Guard**

888-828-5698 www.firstguard.com

**Kansas Health Wave** 

800-792-4884 or 800-792-4292 (TTY) www.kansashealthwave.org

# **Kansas Medical Assistance Program**

**Customer Service** 800-766-9012 www.kmpa-state-ks.us/

#### **Medicare Information**

800-MEDICARE www.medicare.gov

#### U.S. Department of Health and Human Services

Centers for Medicare and Medicaid Services 800-MEDICARE (800-633-4227) or 877-486-2048 (TTY) www.cms.hhs.gov

#### **Mental Health Services**

#### **Alzheimer's Association**

1-800-272-3900 or 1-866-403-3073 (TTY) www.alz.org

#### **Developmental Services of Northwest** Kansas

1-800-637-2229

### Kansas Alliance for Mentally Ill(Topeka, KS)

785-233-0755 www.namikansas.org

#### Make a Difference

1-800-332-6262

#### **Mental Health America**

1-800-969-6MHA (969-6642)

#### **National Alliance for the Mentally Ill** Helpline

1-800-950-NAMI (950-6264) or 703-516-7227 (TTY) www.nami.org

#### **National Institute of Mental Health**

1-866-615-6464 or 1-866-415-8051 (TTY) www.nimh.nih.gov

#### **National Library Services for Blind and Physically Handicapped**

1-800-424-8567

www.loc.gov/nls/music/index.html

#### **National Mental Health Association**

800-969-6642 800-433-5959 (TTY) www.nmha.org

#### **Osawatomie State Hospital**

### **Pawnee Mental Health**

# State Mental Health Agency

KS Department of Social and Rehabilitation Services

915 SW Harrison Street Topeka, KS66612 785-296-3959 www.srskansas.org

#### **Suicide Prevention Hotline**

1-800-SUICIDE [784-2433] www.hopeline.com

#### Nutrition

#### **American Dietetic Association**

1-800-877-1600 www.eatright.org

#### **American Dietetic Association Consumer Nutrition Hotline**

800-366-1655

### **Department of Human Nutrition**

KansasStateUniversity 119 Justin Hall Manhattan, KS66506 785-532-5500 www.humec.k-state.edu/hn/

#### **Eating Disorders Awareness and Prevention**

1-800-931-2237 www.nationaleatingdisorders.org

#### **Food Stamps**

Kansas Department of Social and Rehabilitation Services (SRS) 1-888-369-4777 or Local SRS office www.srskansas.org/ISD/ees/food\_stamps.htm

#### Kansas Department of Health and **Environment**

1000 SW Jackson, Suite 220 Topeka, KS66612 785-296-1320 www.kdheks.gov/news-wic/index.html

#### **Road and Weather Conditions**

#### **Kansas Road Conditions**

866-511-KDOT http://kdot1.ksdot.org/divplanning/roadrpt/

#### **Senior Services**

#### Alzheimer's Association

1-800-487-2585

#### **American Association of Retired Persons** (AARP)

1-888-OUR-AARP (687-2277) www.aarp.org

# **Americans with Disabilities Act Information**

1-800-514-0301 or 1-800-514-0383 [TTY] www.usdoj.gov/crt/ada

#### **American Association of Retired Persons**

888-687-2277

www.aarp.org

#### Area Agency on Aging

800-432-2703

#### **Eldercare Locator**

1-800-677-1116

www.eldercare.gov/eldercare/public/home.asp

#### **Home Buddy**

1-866-922-8339

www.homebuddy.org

#### **Home Health Complaints**

Kansas Department of Social and Rehabilitation Services (SRS)

1-800-842-0078

#### Kansas Advocates for Better Care Inc.

Consumer Information 1-800-525-1782

www.kabc.org

#### **Kansas Department on Aging**

1-800-432-3535 or 785-291-3167 (TTY)

www.agingkansas.org/index.htm

#### Kansas Foundation for Medical Care, Inc.

Medicare Beneficiary Information 1-800-432-0407

### **Kansas Tobacco Use Quitline**

1-866-KAN-STOP (526-7867)

www.kdheks.gov/tobacco/cessation.html

# Older Kansans Employment Programs (OKEP)

785-296-7842

www.kansascommerce.com

#### Older Kansans Hotline

800-742-9531

#### Older Kansans Information Reference Sources on Aging (OKIRSA)

1-800-432-3535

#### Senior Health Insurance Counseling for Kansas

1-800-860-5260

www.agingkansas.org/SHICK/shick\_index.html

#### SHICK

1-800-860-5260

www.agingkansas.org/SHICK

#### **Social Security Administration**

785-296-3959 or 785-296-1491 (TTY)

www.srskansas.org

# **SRS Rehabilitation Services Kansas**

785-296-3959

785-296-1491 (TTY)

www.srskansas.org

#### **Suicide Prevention**

#### **Suicide Prevention Services**

800-784-2433

www.spsfv.org

#### **Veterans**

#### FederalInformationCenter

1-800-333-4636

www.FirstGov.gov

#### **U.S. Department of Veterans Affairs**

1-800-513-7731

www.kcva.org

Education (GI Bill)

1-888-442-4551

#### HealthResourceCenter

877-222-8387

#### InsuranceCenter

800-669-8477

#### **Veteran Special Issue Help Line**

Includes Gulf War/Agent Orange Helpline

800-749-8387

#### **U.S. Department of Veterans Affairs**

#### **Mammography Helpline**

888-492-7844

#### **Other Benefits**

800-827-1000

# **Memorial Program Service** [includes

status of headstones and markers]

800-697-6947

# Telecommunications Device for the Deaf/Hearing Impaired

800-829-4833 (TTY)

www.vba.va.gov

### **Veterans Administration**

### **Veterans Administration Benefits**

800-669-8477

Life Insurance

800-669-8477

Education (GI Bill)

888-442-4551

**Health Care Benefits** 

877-222-8387

**Income Verification and Means** 

# Testing

800-929-8387

Mammography Helpline

888-492-7844

Gulf War/Agent Orange Helpline

800-749-8387

# Status of Headstones and Markers 800-697-6947

### **Telecommunications Device for the** Deaf

800-829-4833

www.vba.va.gov

# **Benefits Information and Assistance**

800-827-1000

# **Debt Management** 800-827-0648

# Life Insurance Information and Service

800-669-8477

# **Welfare Fraud Hotline**

### **Welfare Fraud Hotline**

800-432-3913

# Linn County Health Services Directory

# **Emergency Numbers**

Police/Sheriff 911

Fire 911

Ambulance 911

# **Non-Emergency Numbers**

Linn County Sheriff 913-795-2666

Linn County Ambulance 913-757-2050

# **Municipal Non-Emergency Numbers**

	Police/Sheriff	Fire
Blue Mound	913-795-2666	913-756-2300
LaCygne	913-795-2666	913-757-3473
Mound City	913-795-2666	913-795-2472
Parker	913-795-2666	913-352-6480
Pleasanton	913-795-2666	913-352-8334
Prescott	913-795-2666	913-471-4300

Prepared by Kansas State University Cooperative Extension Service, Manhattan, Kansas.

### **Linn County Health Department**

902 Main Street (Pleasanton)

913-352-6640

www.linncountyks.com/DetailFrames/Departments/Health/Health.html

# <u>Linn County Health Department Services</u> <u>Include:</u>

Community Health Screenings & Services Disease Follow-Up & Containment Family Planning Healthy Start Program Immunizations

International Travel

Other Health Services
Physical Assessments
Public Health & Emergency Response
WIC

Women's Clinic

#### **Mental Health**

#### **Southeast Kansas Mental Health Center**

806 West 15<sup>th</sup> (Pleasanton) 913-352-8214

# **Medical Professionals**

Chiropractors

# **Carpenter Chiropractic Health Center**

714 Main Street (Pleasanton) 913-352-8344

# **Cook Chiropractic**

416 East Market Street, Unit B (LaCynge) 913-757-4044

Clinics

# **LaCygne Family Care**

1017 E. Market St. 913-757-4575

# **Mercy Medical Clinic**

11155 Tucker Road (Pleasanton) 913-352-8379 www. mercy. net

# **Mound City Family Care**

302 South 1<sup>st</sup> Street (Mound City0 913-795-2203

Dentists

# **Dental Arts Building**

510 Main Street (Mound City) 913-795-2208

### Michael C Knierim

805 Main Street (Pleasanton) 913-352-8503

#### William J McKee

113 Broadway Street (LaCygne) 913-757-4429

**Optometrists** 

# **Eyecare Associates**

524 Brown Avenue (Osawatomie) 913-256-2176 www.oseyecare.com

Pharmacies

#### **Auburn Pharmacy**

625 Main St. (Mound City) 913-795-4435

### **Silver Creek Pharmacy**

601 Market Street (LaCygne) 913-757-4744

Physicians

# **Anthony R Justesen**

1017 East Market Street (LaCygne) 913-757-4575 302 N. 1<sup>st</sup> St. (Mound City) 913-795-2203

#### Ross Kimball

11155 Tucker Road (Pleasanton) 913-352-8379

Rehabilitation Services

#### **Kendra L Peery**

811 Locust Street (Mound City) 913-837-0646

#### Southeast Kansas Mental Health Center

806 West 15<sup>th</sup> (Pleasanton) 913-352-8214

# Other Health Care Services

### **General Health Services**

# **Linn County Health Department**

902 Main Street (Pleasanton) 352-6640 www.linncountyks.com/DetailFrames/Departm

<u>ent</u> s/Health/Health .html

### Assisted Living/Nursing Homes/TLC

# **Prescott County View Nursing Home**

301 East Miller Street (Prescott) 913-471-4315 www.prescottcountryviewnh.com

### **Walnut View Estates**

300 West 14<sup>th</sup> Street (Pleasanton) 913-352-6555

### **Food Programs**

### **Blue Mound Nutrition Project**

214 Main Street (Mound City) 913-795-2203

#### Kansas Food 4 Life

4 NW 25<sup>th</sup> Road (Great Bend) 620-793-7100

#### **Kansas Food Bank**

1919 East Douglas (Wichita) 316-265-4421 www.kansasfoodbank.org

# **Linn County Congregate Meals**

211 West 13<sup>th</sup> Street (Pleasanton) 913-352-8896

### **Health and Fitness Centers**

### Jacq's Fitnes Studio

104 South 4<sup>th</sup> Street (LaCygne) 913-731-2424

#### **Home Health**

### **Anderson County**

421 South Maple (Garnett) 785-448-3131 www.saintlukeshealthsystem.org

### **Massage Therapy**

### **Cedar Crest Lodge**

25939 East 1000 Road (Pleasanton) 913-352-6533 www.cedarcrestlodge.com

### **Medical Equipment and Supplies**

# American Medical Sales and Repair

1-866-637-6803

# **Medical Building Dispensary**

104 East 1 5<sup>th</sup> Street (Pleasanton) 913-352-8887

#### **School Nurses**

# Jayhawk Public Schools - USD 346

Elementary School 531 Locust (Mound City) 913-795-2519

Jayhawk-Linn Junior/Senior High School 14675 Kansas Highway 52 (Mound City) 913-795-2224 www.usd346.org

#### Pleasanton Public Schools - USD 344

Elementary School 1205 Ash Street (Pleasanton) 913-352-8531

High School 1001 Ash Street (Pleasanton) 913-352-8701 www.usd344.org

#### Prairie View Schools – USD 362

Fontana Elementary
208 East North Avenue (Fontana)
913-849-3141
LaCygne Elementary
710 Walnut Street (LaCygne)
913-757-4417
Parker Elementary
421 North Center Avenue (Parker)
913-898-3160
Middle School
13667 Kansas Highway 152 (LaCygne)
913-757-4497
High School

13731 Kansas Highway 152 (LaCygne)

# **Senior Services**

913-757-4447

www.pv362.org

# East Central Kansas Area Agency on Aging

117 South Main Street (Ottawa) 785-242-7200

#### www.eckaaa.org

# Elder Care, Inc.

PO Box 1364 (Great Bend) 620-792-5942

#### **Linn County Elderly**

603 Main Street (Mound City) 913-795-2605

#### **Prescott Senior Citizens**

228 East Main Street (Prescott) 913-471-4528

### **Senior Citizen's Center**

211 West 13<sup>th</sup> Street #167 (Pleasanton) 913-352-8896

# Local Government, Community, and Social Services

#### **Adult Protection**

**Adult Protective Services (SRS)** 1-800-922-5330 www.srskansas.org/ISD/ees/adult.htm

#### **Elder Abuse Hotline**

1-800-842-0078 www.elderabusecenter.org

Kansas Department of Social and Rehabilitation Services West Region Protection Reporting Center

1-800-922-5330

#### **Alcohol and Drug Treatment**

# **Alcohol and Drug Abuse Services**

1-800-586-3690

http://www.srskansas.org/services/alcdrug assess.htm

# **Alcohol Detoxification 24-Hour Helpline**

1-877-403-3387

www.ACenterForRecovery.com

### **Center for Recovery**

1-877-403-6236

#### **G&G Addiction Treatment Center**

1-866-439-1807

### **Road Less Traveled**

1**-**866-486-1812

### **Seabrook House**

1-800-579-0377

#### The Treatment Center

1-888-433-9869

### **Child Protection**

# Kansas Department of Social and Rehabilitation Services West Region Protection Reporting Center – i.e. PROTECTION REPORT CENTER FOR ABUSE

1-800-922-5330 Available 24 hours/7 days per week – including holidays

# **Children and Youth**

# Children's Alliance

627 SW Topeka Boulevard (Topeka) 785-235-5437 www.childally.org

# Kansas Children's Service League

1-800-332-6378 www.kcsl.org

# **Community Centers**

# **LaCygne Community Building**

204 Commercial Street (LaCygne)

913-757-4711

#### **Crime Prevention**

### **Linn County Sheriff's Department**

312 Main Street (Mound City)

913-795-2666

## Day Care Providers - Adult

# **Anderson County Hospital**

421 South Maple (Garnett) 785-448-3131 www.saintlukeshealthsystem.org

# **Day Care Providers - Children**

### **Brenda's Child Care**

18978 County Road 1095 (LaCygne) 913-757-3352

### **Bridgets Kids**

86 North Park Drive (Mound City) 913-795-2122

#### Connie's Kidz

620 North 5<sup>th</sup> Street (LaCygne) 913-757-2294

#### **Extension Office**

# **Linn County Extension**

115 South 6<sup>th</sup> Street (Mound City) 913-795-2829

www.linn.ksu.edu

# Housing

## **Corp Housing Equity**

14482 West 11 8<sup>th</sup> Terrace (Olathe) 913-261-8067

# **Pleasanton Housing Authority**

902 Palm Street (Pleasanton) 913-352-6289

# **Pregnancy Services**

# **Adoption is a Choice**

1-877-524-5614

# **Adoption Network**

1-888-281-8054

### **Adoption Spacebook**

1-866-881-4376

### **Graceful Adoptions**

1**-**888-896-7787

## Kansas Children's Service League

1-877-530-5275 www.kcsl.org

#### **Red Cross**

## **American Red Cross**

116 South Main Street (Fort Scott) 620-223-0980 www.redcross.org

### **Social Security**

# **Social Security Administration**

1-800-772-1213 1-800-325-0778 <u>www.ssa.gov</u>

# **Transportation**

### **Gilmore Airport**

(Pleasanton) 913-352-8219

### **Linn County Transportation**

23420 Valley Road (LaCygne) 913-757-3354

## **Transportation Department**

210 South 9<sup>th</sup> Street (Mound City) 913-795-2498

#### **Adult Protection**

#### **Adult Protection Services**

1-800-922-5330 www.srskansas.org/SD/ees/adult.htm

# Domestic Violence and Sexual Assault (DVACK)

1-800-874-1499 www.dvack.org

### **Elder Abuse Hotline**

1-800-842-0078 www.elderabusecenter.org

### **Elder and Nursing Home Abuse Legal**

www.resource4nursinghomeabuse.com/index.ht
ml

# Kansas Coalition Against Sexual and Domestic Violence 1-888-END-ABUSE

(363-2287)

www.kcsdv.org/ksresources.html

# Kansas Department on Aging Adult Care Complaint Program 1-800-842-0078

#### **National Center on Elder Abuse**

(Administration on Aging)
<a href="https://www.ncea.gov/NCEAroot/Main Site?FindHelp/">www.ncea.gov/NCEAroot/Main Site?FindHelp/</a>
Help Hotline.aspx

#### National Domestic Violence Hotline 1-800-

799-SAFE (799-7233) 1-800-787-3224 (TTY) www.ndvh.org

# National Sexual Assault Hotline 1-800-

994-9662 1-888-220-5416 (TTY) www.4woman.gov/faq/sexualassualt.htm

# National Suicide Prevention Lifeline 1-800-

273-8255

### **Poison Center**

1-800-222-1222

# Sexual Assault and Domestic Violence Crisis

### Line

1-800-701-3630

#### Social and Rehabilitation Services (SRS)

1-888-369-4777 (HAYS) www.srskansas.org

**Suicide Prevention Helpline** 785-841-2345

#### **Alcohol and Drug Treatment Programs**

#### A 1 A Detox Treatment

1-800-757-0771

#### AAAAAH

1-800-993-3869

#### **Abandon A Addiction**

1-800-405-4810

#### **Able Detox-Rehab Treatment** 1

-800-577-2481 (NATIONAL)

# **Abuse Addiction Agency**

1-800-861-1768

www.thewatershed.com

#### AIC (Assessment Information Classes)

1-888-764-5510

# **Al-Anon Family Group**

1 -888-4AL-ANON (425-2666) www.al-anon.alateen.org

# **Alcohol and Drug Abuse Hotline**

1-800-ALCOHOL

# **Alcohol and Drug Abuse Services**

1-800-586-3690 www.srskansas.org/services/alcdrug assess.htm

# Alcohol and Drug Addiction Treatment Programs

1-800-510-9435

### **Alcohol and Drug Helpline**

1-800-821-4357

# Alcoholism/Drug Addiction Treatment Center

1-800-477-3447

# Kansas Alcohol and Drug Abuse Services Hotline

1-800-586-3690 www.srskansas.org/services/alcdrug assess.htm

### **Mothers Against Drunk Driving**

1 -800-GET-MADD (438-6233) www.madd.org

# National Council on Alcoholism and Drug Dependence, Inc.

1 -800-NCA-CALL (622-2255) www.ncadd.org

#### **Recovery Connection**

www.recoveryconnection.org

#### **Regional Prevention Centers of Kansas**

1-800-757-2180

www.smokyhillfoundation.com/rpc-locate.html

#### **Better Business Bureau**

#### **Better Business Bureau**

328 Laura (Wichita) 316-263-3146

www.wichita.bbb.org

#### **Children and Youth**

#### **Adoption**

1-800-862-3678 www.adopt.org/

#### **Boys and Girls Town National Hotline**

1-800-448-3000

www.girlsandboystown.org

#### **Child/Adult Abuse and Neglect Hotline**

1-800-922-5330

www.srskansas.org/

#### **Child Abuse Hotline**

1-800-922-5330

#### **Child Abuse National Hotline**

1-800-422-4453

1-800-222-4453 (TDD)

www.childhelpusa.org/home

#### **Child Abuse National Hotline**

1-800-4-A-CHILD (422-4453)

www.childabuse.com

#### **Child Find of America**

1-800-426-5678

#### **Child Help USA National Child Abuse**

#### Hotline

1-800-422-4453

#### **Child Protective Services**

1-800-922-5330

www.srskansas.org/services/childprotective

<u>ser</u>

vices. htm

#### **Health Wave**

P.O. Box 3599 (Topeka) 1-800-792-4884 1-800-792-4292 (TTY) www.kansashealthwave.org

#### Heartspring (Institute of Logopedics)

8700 E 29<sup>TH</sup> N (Wichita) www.heartspring.org

#### Kansas Big Brothers/Big Sisters

1 -888-KS4-BIGS www.ksbbbs.org

#### Kansas Children's Service League (Hays)

785-625-2244

1-877-530-5275

www.kcsl.org

# Kansas Department of Health and Environment

785-296-1500

www.kdheks.gov

e-mail: info@kdheks.gov

#### **Kansas Society for Crippled Children**

106 W. Douglas, Suite 900 (Wichita)

1-800-624-4530

316-262-4676

www.kssociety.org

#### **National Runaway Switchboard**

1-800-RUNAWAY

www.1800runaway.org/

#### National Society for Missing and Exploited Children

1-800-THE-LOST (843-5678) www.missingkids.com

#### **Parents Anonymous Help Line**

1-800-345-5044 <a href="https://www.parentsanonymous.org/paIndex10.html">www.parentsanonymous.org/paIndex10.html</a>

#### **Runaway Line**

1-800-621-4000 1-800-621-0394 (TDD) www.1800runaway.org/

#### **Talking Books**

1-800-362-0699 www.skyways.lib.ks.us/KSL/talking/kslbph.ht ml

#### **Community Action**

#### **Peace Corps**

1-800-424-8580 www.peacecorps.gov

#### Public Affairs Hotline (Kansas Corporation Commission)

1-800-662-0027 www.kcc.state.ks.us

#### Counseling

#### **Care Counseling**

Family counseling services for Kansas and Missouri
1-888-999-2196

#### **Carl Feril Counseling**

608 N Exchange (St. John) 620-549-641 1

# Castlewood Treatment Center for Eating Disorders

1-888-822-8938

www.castlewoodtc.com

#### **Catholic Charities**

1-888-468-6909 www.catholiccharitiessalina.org

#### **Center for Counseling**

5815 W Broadway (Great Bend) 1-800-875-2544

#### **Central Kansas Mental Health Center**

1-800-794-8281

Will roll over after hours to a crisis number.

#### **Consumer Credit Counseling Services**

1-800-279-2227 www.kscccs.org/

#### **Kansas Problem Gambling Hotline**

1-866-662-3800

www.ksmhc.org/Services/gambling.htm

#### **National Hopeline Network**

1-800-SUICIDE (785-2433) www.hopeline.com

#### **National Problem Gambling Hotline**

1-800-552-4700 www.npgaw.org

#### **Samaritan Counseling Center**

1602 N Main Street (Hutchinson) 620-662-7835 cmc.pdswebpro.com/

#### Self-Help Network of Kansas

1-800-445-0116 www.selfhelpnetwork.wichita.edu

#### **Senior Health Insurance Counseling**

1-800-860-5260 www.agingkansas.org

#### **Sunflower Family Services, Inc.**

(adoption, crisis pregnancy, conflict solution center)

1-877-457-5437

www.sunflowerfamily.org

#### **Disability Services**

# American Association of People with Disabilities (AAPD)

www.aapd.com

#### **American Council for the Blind**

1-800-424-8666 www.acb.org

# Americans with Disabilities Act Information

#### **Hotline**

1-800-514-0301 1-800-514-0383 (TTY) www.ada.gov

# Disability Advocates of Kansas, Incorporated

1-866-529-3824

www.disabilitysecrets.com

#### **Disability Group, Incorporated**

1-888-236-3348

www.disabilitygroup.com

#### **Disability Rights Center of Kansas (DRC)**

Formerly Kansas Advocacy & Protective Services 1-877-776-1541 1-877-335-3725 (TTY) www.drckansas.org

#### **Hearing Healthcare Associates**

1-800-448-0215

#### Kansas Commission for the Deaf and Hearing Impaired

1-800-432-0698

#### www.srskansas.org/kcdhh

#### Kansas Relay Center (Hearing Impaired

service)

1-800-766-3777 www.kansasrelay.com

#### **National Center for Learning Disabilities**

1-888-575-7373 www.ncld.org

# National Library Services for Blind & Physically Handicapped

www.loc.gov/nls/ 1-800-424-8567

#### **Environment**

#### **Environmental Protection Agency**

1-800-223-0425 913-321-9516 (TTY) www.epa.gov

## Kansas Department of Health and Environment

Salina 785-827-9639 Hays 785-625-5663 Topeka 785-296-1500 www.kdheks.gov

#### **Food and Drug**

## Center for Food Safety and Applied Nutrition

1-888-SAFE FOOD (723-3366) www.cfsan.fda.gov/ www.healthfinder.gov/docs/doc03647.htm

#### **US Consumer Product Safety Commission**

1-800-638-2772 1-800-638-8270 (TDD) www.cpsc.gov

#### **USDA Meat and Poultry Hotline**

1-888-674-6854 1-800-256-7072 (TTY) www.fsis.usda.gov/

#### **U.S. Food and Drug Administration**

1-888-INFO-FDA 1-888-463-6332

www.fsis.usda.gov/

#### **Poison Hotline**

1-800-222-1222

#### **Health Services**

#### **American Cancer Society**

1-800-227-2345 www.cancer.org

#### **American Diabetes Association**

1-800-DIABETES (342-2383) www.diabetes.org

# AIDS/HIV Center for Disease Control and

#### **Prevention**

1-800-CDC-INFO 1-888-232-6348 (TTY) www.cdc.gov/hiv/

#### **AIDS/STD National Hot Line**

1-800-342-AIDS 1-800-227-8922 (STD line)

#### **American Health Assistance Foundation**

1-800-437-2423 www.ahaf.org

#### **American Heart Association**

1-800-242-8721 www.americanheart.org

#### **American Lung Association**

1-800-586-4872

#### **American Stroke Association**

1-888-4-STROKE www.americanheart.org

#### Center for Disease Control and Prevention

1-800-CDC-INFO 1-888-232-6348 (TTY) www.cdc.gov/hiv/

#### **Elder Care Helpline**

www.eldercarelink.com

#### **Eye Care Council**

1-800-960-EYES

www.seetolearn.com

#### **Kansas Foundation for Medical Care**

1-800-432-0407 www.kfmc.org

#### **National Health Information Center**

1-800-336-4797 www.health.gov/nhic

#### **National Cancer Information Center**

1-800-227-2345 1-866-228-4327 (TTY) www.cancer.org

## National Institute on Deafness and Other

#### **Communication Disorders Information**

Clearinghouse 1-800-241-1044 1-800-241-1055 (TTY) www.nidcd.nih.gov

#### **Hospice**

#### **Hospice-Kansas Association**

1-800-767-4965

#### Kansas Hospice and Palliative Care Organization

1-888-202-5433

www.lifeproject.org/akh.htm

#### **Southwind Hospice, Incorporated**

www.southwindhospice.com

785-483-3161

#### Housing

#### **Kansas Housing Resources Corporation**

785-296-2065

www.housingcorp.org

# US Department of Housing and Urban Development

Kansas Regional Office 913-551-5462

#### **Legal Services**

#### **Kansas Attorney General**

1-800-432-2310 (Consumer Protection) 1-800-828-9745 (Crime Victims' Rights) 1-800-766-3777 (TTY) www.ksaq.org/

#### **Kansas Bar Association**

785-234-5696 www.ksbar.org

#### **Kansas Department on Aging**

1-800-432-3535

www.agingkansas.org/index.htm

#### **Kansas Legal Services**

1-800-723-6953

www.kansaslegalservices.org

# East Central Kansas Area Agency on Aging

117 South Main Street (Ottawa) 785-242-7200 www.eckaaa.org

#### **Medicaid Services**

#### **Kansas Health Wave**

1-800-792-4884 or 1-800-792-4292 (TTY) www.kansashealthwave.org

#### **Kansas Medical Assistance Program**

Customer Service 1-800-766-9012 www.kmpa-state-ks.us/

#### **Medicare Information**

1-800-MEDICARE www.medicare.gov

## U.S. Department of Health and Human Services

Centers for Medicare and Medicaid Services 1-800-MEDICARE (1-800-633-4227) or 1-877-486-2048 (TTY) www.cms.hhs.gov

#### **Mental Health Services**

#### **Alzheimer's Association**

1-800-272-3900 or 1-866-403-3073 (TTY) www.alz.org

#### Developmental Services of Northwest Kansas

1-800-637-2229

#### Kansas Alliance for Mentally III

(Topeka, KS) 785-233-0755 www.namikansas.org

#### Make a Difference

1-800-332-6262

#### **Mental Health America**

1 -800-969-6MHA (969-6642)

#### **National Alliance for the Mentally Ill**

#### **Helpline**

1-800-950-NAMI (950-6264) or 703-516-7227 (TTY)

www.nami.org

#### **National Institute of Mental Health**

1-866-615-6464 or 1-866-415-8051 (TTY) www.nimh.nih.gov

# National Library Services for Blind and Physically Handicapped

1-800-424-8567

www.loc.gov/nls/music/index.html

#### **National Mental Health Association**

1-800-969-6642 1-800-433-5959 (TTY) www.nmha.org

#### State Mental Health Agency

KS Department of Social and Rehabilitation Services 915 SW Harrison Street (Topeka) 785-296-3959 www.srskansas.org

#### **Suicide Prevention Hotline**

1-800-SUICIDE [784-2433] www.hopeline.com

#### Nutrition

#### **American Dietetic Association**

1-800-877-1600 www.eatright.org

#### American Dietetic Association Consumer Nutrition Hotline

1-800-366-1655

#### **Department of Human Nutrition**

Kansas State University 119 Justin Hall (Manhattan) 785-532-5500 www.humec.k-state.edu/hn/

## Eating Disorders Awareness and Prevention

1-800-931-2237

www.nationaleatingdisorders.org

#### **Food Stamps**

Kansas Department of Social and Rehabilitation Services (SRS) 1-888-369-4777 or Local SRS office www.srskansas.org/ISD/ees/food stamps.htm

#### Kansas Department of Health and

#### Environment

1000 SW Jackson, Suite 220 (Topeka) 785-296-1320 www.kdheks.gov/news-wic/index.html

#### **Road and Weather Conditions**

Kansas Road Conditions 1-866-51 1 -KDOT 511 www.ksdot.org

#### **Senior Services**

#### **Alzheimer's Association**

1-800-487-2585

# American Association of Retired Persons (AARP)

1 -888-OUR-AARP (687-2277) www.aarp.org

# Americans with Disabilities Act Information

#### Line

1-800-514-0301 or 1-800-514-0383 [TTY] www.usdoj.gov/crt/ada

#### **American Association of Retired Persons**

1-888-687-2277 www.aarp.org

#### **Area Agency on Aging**

1-800-432-2703

#### **Eldercare Locator**

1-800-677-1116

www.eldercare.gov/eldercare/public/home.asp

#### **Home Buddy**

1-866-922-8339 www.homebuddy.org

#### **Home Health Complaints**

Kansas Department of Social and Rehabilitation Services (SRS) 1-800-842-0078

#### Kansas Advocates for Better Care Inc.

Consumer Information 1-800-525-1782 www.kabc.org

#### **Kansas Department on Aging**

1-800-432-3535 or 785-291-3167 (TTY) www.agingkansas.org/index.htm

### Kansas Foundation for Medical Care,

Medicare Beneficiary Information 1-800-432-0407

#### Kansas Tobacco Use Quitline

1 -866-KAN-STOP (526-7867) www.kdheks.gov/tobacco/cessation.html

# Older Kansans Employment Programs (OKEP)

785-296-7842

www.kansascommerce.com

#### **Older Kansans Hotline**

1-800-742-9531

#### Older Kansans Information Reference Sources on Aging (OKIRSA)

1-800-432-3535

#### Senior Health Insurance Counseling for Kansas

1-800-860-5260

www.agingkansas.org/SHICK/shickindex.html

#### **SHICK**

1-800-860-5260 www.agingkansas.org/SHICK

#### **Social Security Administration**

785-296-3959 or 785-296-1491 (TTY) www.srskansas.org

#### **SRS Rehabilitation Services Kansas**

785-296-3959 785-296-1491 (TTY) www.srskansas.org

#### **Suicide Prevention**

#### **Suicide Prevention Services**

1-800-784-2433 www.spsfv.org

#### **Veterans**

#### **Federal Information Center**

1-800-333-4636 www.FirstGov.gov

#### **U.S. Department of Veterans Affairs**

1-800-513-7731 www.kcva.org

#### **Education** (GI Bill)

1-888-442-4551

#### **Health Resource Center**

1-877-222-8387

#### **Insurance Center**

1-800-669-8477

#### **Veteran Special Issue Help Line**

Includes Gulf War/Agent Orange Helpline 1-800-749-8387

#### **U.S. Department of Veterans Affairs**

#### **Mammography Helpline**

1-888-492-7844

#### **Other Benefits**

1-800-827-1000

#### **Memorial Program Service**

[includes status of headstones and markers]

1-800-697-6947

# **Telecommunications Device for the Deaf/Hearing Impaired** 1-800-829-4833

(TTY)

www.vba.va.gov

#### **Veterans Administration**

#### **Veterans Administration Benefits**

1-800-669-8477

#### **Life Insurance**

1-800-669-8477

#### **Education (GI Bill)**

1-888-442-4551

#### **Health Care Benefits**

1-877-222-8387

#### **Income Verification and Means Testing**

1-800-929-8387

#### **Mammography Helpline**

1-888-492-7844

#### **Gulf War/Agent Orange Helpline**

1-800-749-8387

#### Status of Headstones and Markers

1-800-697-6947

#### **Telecommunications Device for the Deaf**

1-800-829-4833 www.vba.va.gov

#### **Benefits Information and Assistance**

1-800-827-1000

#### **Debt Management**

1-800-827-0648

#### Life Insurance Information and Service

1-800-669-8477

#### **Welfare Fraud Hotline**

1-800-432-3913

# V. Detail Exhibits

Patient Origin & Access



#### Miami County Medical Center Inc. - Paola, KS

PO101E-2009 Annual

#### Discharges by Major Service, Age, and Patient County of Residence

	Tota	al	Pedia	tric			Adul	t Medic	al/Surgi	cal									
	Discha	rges	Age 0	- 17	Age 18	- 44	Age 45	- 64	Age 65	- 74	Age 7	5 +	Psychia	atric	Obstet	tric	Newbor	n	Surg
County	Cases	Pct	Cases	Pct	Cases	Pct	Cases	Pct	Cases	Pct	Cases	Pct	Cases	Pct	Cases	Pct	Cases	Pct	Pct
Miami, KS	470	68.0	9	1.9	75	16.0	138	29.4	67	14.3	179	38.1	2	0.4	0		0		38.1
Linn, KS	120	17.4	6	5.0	19	15.8	29	24.2	18	15.0	45	37.5	3	2.5	0		0		33.3
Anderson, KS	30	4.3	0		3	10.0	13	43.3	6	20.0	8	26.7	0		0		0		60.0
Franklin, KS	27	3.9	0		6	22.2	15	55.6	4	14.8	2	7.4	0		0		0		48.1
Cass, MO	16	2.3	0		2	12.5	4	25.0	0		10	62.5	0		0		0		50.0
Johnson, KS	7	1.0	0		4	57.1	1	14.3	0		2	28.6	0		0		0		57.1
Kansas Unknown County	6	0.9	0		0		2	33.3	3	50.0	1	16.7	0		0		0		16.7
Other Counties	15	2.2	0		6	40.0	4	26.7	1	6.7	4	26.7	0		0		0		46.7
Hospital Total	691	100.0	15	2.2	115	16.6	206	29.8	99	14.3	251	36.3	5	0.7	0		0		39.1



#### Miami County Medical Center Inc. - Paola, KS

PO101E-2010 Annual

#### Discharges by Major Service, Age, and Patient County of Residence

	Tota	al	Pedia	tric			Adult	Medic	al/Surgi	cal									
	Discha	rges	Age 0	- 17	Age 18	- 44	Age 45	- 64	Age 65	- 74	Age 7	5 +	Psychia	atric	Obste	tric	Newbo	m	Surg
County	Cases	Pct	Cases	Pct	Cases	Pct	Cases	Pct	Cases	Pct	Cases	Pct	Cases	Pct	Cases	Pct	Cases	Pct	Pct
Miami, KS	422	67.6	9	2.1	57	13.5	125	29.6	78	18.5	145	34.4	7	1.7	1	0.2	0		33.9
Linn, KS	111	17.8	1	0.9	16	14.4	32	28.8	17	15.3	42	37.8	2	1.8	1	0.9	0		37.8
Franklin, KS	20	3.2	1	5.0	2	10.0	8	40.0	5	25.0	4	20.0	0		0		0		45.0
Anderson, KS	16	2.6	0		4	25.0	1	6.3	6	37.5	4	25.0	1	6.3	0		0		43.8
Johnson, KS	14	2.2	0		0		9	64.3	3	21.4	2	14.3	0		0		0		71.4
Kansas Unknown County	12	1.9	0		4	33.3	5	41.7	2	16.7	1	8.3	0		0		0		
Cass, MO	8	1.3	1	12.5	0		3	37.5	1	12.5	3	37.5	0		0		0		62.5
Bourbon, KS	5	0.8	0		0		3	60.0	2	40.0	0		0		0		0		60.0
Other Counties	16	2.6	1	6.3	2	12.5	8	50.0	3	18.8	1	6.3	1	6.3	0		0		62.5
Hospital Total	624	100.0	13	2.1	85	13.6	194	31.1	117	18.8	202	32.4	11	1.8	2	0.3	0		36.7



#### Miami County Medical Center Inc. - Paola, KS

PO101E-2011 Annual

#### Discharges by Major Service, Age, and Patient County of Residence

	Tota	al	Pediat	tric			Adult	t Medic	al/Surgi	cal									
	Discha	rges	Age 0	- 17	Age 18	- 44	Age 45	- 64	Age 65	- 74	Age 7	5 +	Psychia	atric	Obste	tric	Newbo	orn	Surg
County	Cases	Pct	Cases	Pct	Cases	Pct	Cases	Pct	Cases	Pct	Cases	Pct	Cases	Pct	Cases	Pct	Cases	Pct	Pct
Miami, KS	374	71.9	4	1.1	29	7.8	120	32.1	67	17.9	151	40.4	3	0.8	0		0		24.1
Linn, KS	84	16.2	2	2.4	6	7.1	16	19.0	26	31.0	34	40.5	0		0		0		33.3
Franklin, KS	16	3.1	0		2	12.5	4	25.0	7	43.8	3	18.8	0		0		0		43.8
Anderson, KS	13	2.5	1	7.7	0		6	46.2	5	38.5	1	7.7	0		0		0		61.5
Johnson, KS	9	1.7	0		1	11.1	3	33.3	1	11.1	4	44.4	0		0		0		55.6
Cass, MO	5	1.0	0		0		0		2	40.0	3	60.0	0		0		0		60.0
Other Counties	19	3.7	0		3	15.8	7	36.8	3	15.8	6	31.6	0		0		0		52.6
Hospital Total	520	100.0	7	1.3	41	7.9	156	30.0	111	21.3	202	38.8	3	0.6	0		0		29.0



# KHA

#### Miami County - KS Residents

#### Discharges by Hospital, Age, and Major Service

	Tota	al	Pedia	tric			- Adult	Medic	al/Surgi	ical									
	Dischar	rges	Age 0	- 17	Age 18	- 44	Age 45	- 64	Age 65	- 74	Age 7	5 +	Psychi	atric	Obste	etric	Newb	orn	Pct
Hospital	Cases	Pct	Cases	Pct	Cases	Pct	Cases	Pct	Cases	Pct	Cases	Pct	Cases	Pct	Cases	Pct	Cases	Pct	Surg
Olathe Medical Center Inc - KS	1,169	38.8	10	0.9	77	6.6	293	25.1	199	17.0	323	27.6	10	0.9	132	11.3	125	10.7	34.0
Miami County Med Cntr-Paola KS	470	15.6	9	1.9	75	16.0	138	29.4	67	14.3	179	38.1	2	0.4	0		0		38.1
Overland Park Rgnl Med Cntr-KS	333	11.0	4	1.2	34	10.2	52	15.6	11	3.3	31	9.3	1	0.3	100	30.0	100	30.0	26.1
Shawnee Mission Med Center-KS	217	7.2	1	0.5	14	6.5	36	16.6	37	17.1	21	9.7	29	13.4	42	19.4	37	17.1	33.6
St Lukes S Hosp-Ovrlnd Prk KS	196	6.5	0		20	10.2	26	13.3	22	11.2	42	21.4	0		45	23.0	41	20.9	25.5
Univ of Kansas Hospital-KC KS	152	5.0	4	2.6	38	25.0	58	38.2	25	16.4	10	6.6	7	4.6	5	3.3	5	3.3	40.8
Children's Mercy Hosp-KC MO	87	2.9	84	96.6	3	3.4	0		0		0		0		0		0		29.9
Menorah Med Ctr-Ovrlnd Park KS	80	2.7	1	1.3	11	13.8	17	21.3	5	6.3	16	20.0	0		15	18.8	15	18.8	30.0
St. Joseph Med Center-KC MO	65	2.2	0		12	18.5	15	23.1	18	27.7	19	29.2	0		0		1	1.5	49.2
Saint Luke's Hospital of KC MO	62	2.1	1	1.6	7	11.3	14	22.6	7	11.3	25	40.3	1	1.6	3	4.8	4	6.5	41.9
Chidrn's Mercy SOvrid Prk KS	37	1.2	36	97.3	0		0		0		0		1	2.7	0		0		2.7
Cushing Mem Hsp-Leavenworth KS	16	0.5	0		1	6.3	0		0		2	12.5	13	81.3	0		0		
Ransom Memorial Hosp-Ottawa KS	14	0.5	0		2	14.3	2	14.3	1	7.1	2	14.3	0		4	28.6	3	21.4	7.1
Saint John Hosp-Leavenworth KS	12	0.4	0		0		0		5	41.7	2	16.7	5	41.7	0		0		
North Kansas City Hospital-MO	11	0.4	0		2	18.2	6	54.5	3	27.3	0		0		0		0		72.7
StormontVail HIthCre-Topeka KS	10	0.3	0		5	50.0	1	10.0	0		0		4	40.0	0		0		10.0
Providence Med Center-KC KS	9	0.3	0		0		3	33.3	2	22.2	4	44.4	0		0		0		55.6
Fredonia Regional Hospital-KS	7	0.2	0		0		0		0		6	85.7	1	14.3	0		0		
Research Medical Center-KC MO	7	0.2	0		2	28.6	1	14.3	0		2	28.6	0		1	14.3	1	14.3	57.1
Crittenton Childrn's Ctr-KC MO	6	0.2	0		0		0		0		0		6	100.0	0		0		
* KS Residents/MN Hospitals	6	0.2	0		0		1	16.7	5	83.3	0		0		0		0		33.3
Lawrence Memorial Hospital-KS	5	0.2	0		4	80.0	1	20.0	0		0		0		0		0		20.0
Liberty Hospital - MO	5	0.2	0		0		0		1	20.0	1	20.0	0		1	20.0	2	40.0	40.0
Research Psychiatric Ctr-KC MO	5	0.2	0		0		0		0		0		5	100.0	0		0		
Other Hospitals	34	1.1	0		7	20.6	14	41.2	3	8.8	6	17.6	4	11.8	0		0		23.5
Total	3,015	100.0	150	5.0	314	10.4	678	22.5	411	13.6	691	22.9	89	3.0	348	11.5	334	11.1	32.8



#### Miami County - KS Residents

PO103E - 2010 Annual

ASSOCIATION					,		,	J . ,											
	Tota	al	Pedia	tric			Adult	Medica	al/Surgi	cal									
	Discha	rges	Age 0	- 17	Age 18	- 44	Age 45	- 64	Age 65	- 74	Age 7	5 +	Psychi	atric	Obste	tric	Newb	orn	Pct
Hospital	Cases	Pct	Cases	Pct	Cases	Pct	Cases	Pct	Cases	Pct	Cases	Pct	Cases	Pct	Cases	Pct	Cases	Pct	Surg
Olathe Medical Center Inc - KS	1,176	37.3	9	0.8	83	7.1	300	25.5	216	18.4	276	23.5	2	0.2	148	12.6	142	12.1	30.8
Miami County Med Cntr-Paola KS	422	13.4	9	2.1	57	13.5	125	29.6	78	18.5	145	34.4	7	1.7	1	0.2	0		33.9
Overland Park Rgnl Med Cntr-KS	335	10.6	5	1.5	34	10.1	40	11.9	24	7.2	27	8.1	1	0.3	104	31.0	100	29.9	24.8
Shawnee Mission Med Center-KS	255	8.1	0		34	13.3	42	16.5	31	12.2	17	6.7	54	21.2	39	15.3	38	14.9	31.0
St Lukes S Hosp-Ovrlnd Prk KS	203	6.4	1	0.5	21	10.3	41	20.2	32	15.8	45	22.2	1	0.5	32	15.8	30	14.8	23.6
Univ of Kansas Hospital-KC KS	187	5.9	4	2.1	66	35.3	58	31.0	20	10.7	21	11.2	8	4.3	8	4.3	2	1.1	38.5
Menorah Med Ctr-Ovrlnd Park KS	147	4.7	1	0.7	18	12.2	42	28.6	7	4.8	21	14.3	0		30	20.4	28	19.0	23.8
Children's Mercy Hosp-KC MO	98	3.1	97	99.0	0		0		0		0		1	1.0	0		0		32.7
Saint Luke's Hospital of KC MO	78	2.5	0		10	12.8	18	23.1	19	24.4	25	32.1	0		3	3.8	3	3.8	47.4
St. Joseph Med Center-KC MO	56	1.8	0		8	14.3	21	37.5	10	17.9	13	23.2	0		2	3.6	2	3.6	53.6
Chldm's Mercy SOvrld Prk KS	37	1.2	37	100.0	0		0		0		0		0		0		0		l
Ransom Memorial Hosp-Ottawa KS	22	0.7	0		4	18.2	1	4.5	3	13.6	3	13.6	1	4.5	5	22.7	5	22.7	13.6
Cushing Mem Hsp-Leavenworth KS	14	0.4	0		0		0		0		0		14	100.0	0		0		
Research Medical Center-KC MO	14	0.4	0		7	50.0	4	28.6	1	7.1	1	7.1	1	7.1	0		0		64.3
Nonpartic. MO Hosps - Est	10	0.3	0		0		0		0		0		10	100.0	0		0		1
Providence Med Center-KC KS	10	0.3	0		0		1	10.0	1	10.0	4	40.0	0		2	20.0	2	20.0	30.0
North Kansas City Hospital-MO	8	0.3	0		3	37.5	3	37.5	2	25.0	0		0		0		0		50.0
Research Psychiatric Ctr-KC MO	8	0.3	0		0		0		0		0		8	100.0	0		0		l
Cass Regn Med Cntr-Harrsnvl MO	7	0.2	0		1	14.3	0		0		2	28.6	4	57.1	0		0		
Saint John Hosp-Leavenworth KS	7	0.2	0		0		0		2	28.6	5	71.4	0		0		0		1
Fredonia Regional Hospital-KS	6	0.2	0		0		0		0		1	16.7	5	83.3	0		0		1
St. Francis Hith Ctr-Topeka KS	6	0.2	0		1	16.7	1	16.7	4	66.7	0		0		0		0		33.3
Lawrence Memorial Hospital-KS	5	0.2	0		1	20.0	1	20.0	1	20.0	0		0		1	20.0	1	20.0	60.0
Other Hospitals	43	1.4	0		13	30.2	14	32.6	4	9.3	4	9.3	7	16.3	1	2.3	0		27.9
Total	3,154	100.0	163	5.2	361	11.4	712	22.6	455	14.4	610	19.3	124	3.9	376	11.9	353	11.2	30.3



#### Miami County - KS Residents

PO103E - 2011 Annual

	Tota	al	Pediat	tric			- Adult	Medica	al/Surgi	cal									
	Discha	rges	Age 0	- 17	Age 18	- 44	Age 45	- 64	Age 65	- 74	Age 7	5 +	Psychi	atric	Obste	etric	Newb	orn	Pct
Hospital	Cases	Pct	Cases	Pct	Cases	Pct	Cases	Pct	Cases	Pct	Cases	Pct	Cases	Pct	Cases	Pct	Cases	Pct	Sur
Olathe Medical Center Inc - KS	1,291	42.6	6	0.5	125	9.7	327	25.3	268	20.8	329	25.5	6	0.5	117	9.1	113	8.8	27.
Miami County Med Cntr-Paola KS	374	12.4	4	1.1	29	7.8	120	32.1	67	17.9	151	40.4	3	0.8	0		0		24.
Overland Park Rgnl Med Cntr-KS	294	9.7	8	2.7	23	7.8	45	15.3	12	4.1	27	9.2	2	0.7	93	31.6	84	28.6	26.
St Lukes S Hosp-Ovrlnd Prk KS	203	6.7	1	0.5	23	11.3	40	19.7	25	12.3	57	28.1	1	0.5	29	14.3	27	13.3	27.
Shawnee Mission Med Center-KS	188	6.2	0		13	6.9	31	16.5	32	17.0	16	8.5	34	18.1	33	17.6	29	15.4	32.
Univ of Kansas Hospital-KC KS	161	5.3	6	3.7	37	23.0	73	45.3	16	9.9	18	11.2	4	2.5	4	2.5	3	1.9	48.
Menorah Med Ctr-Ovrlnd Park KS	110	3.6	1	0.9	8	7.3	26	23.6	7	6.4	17	15.5	0		27	24.5	24	21.8	28.
Children's Mercy Hosp-KC MO	79	2.6	78	98.7	1	1.3	0		0		0		0		0		0		24.
Saint Luke's Hospital of KC MO	71	2.3	0		4	5.6	22	31.0	12	16.9	28	39.4	0		3	4.2	2	2.8	43
Childrn's Mercy SOvrld Prk KS	36	1.2	36	100.0	0		0		0		0		0		0		0		
St. Joseph Med Center-KC MO	33	1.1	0		5	15.2	10	30.3	4	12.1	7	21.2	1	3.0	3	9.1	3	9.1	30
Ransom Memorial Hosp-Ottawa KS	17	0.6	0		2	11.8	1	5.9	1	5.9	1	5.9	0		6	35.3	6	35.3	17
Research Medical Center-KC MO	17	0.6	0		7	41.2	7	41.2	0		2	11.8	1	5.9	0		0		52.
Research Psychiatric Ctr-KC MO	17	0.6	0		0		1	5.9	0		5	29.4	11	64.7	0		0		
Saint John Hosp-Leavenworth KS	12	0.4	0		0		0		1	8.3	6	50.0	5	41.7	0		0		
Truman Med Cntr Hsp Hill-KC MO	11	0.4	0		9	81.8	0		0		0		2	18.2	0		0		9.
Cushing Mem Hsp-Leavenworth KS	9	0.3	0		0		0		0		0		9	100.0	0		0		
* Two Rivrs Behav HIth Sys-KC MO	9	0.3	0		0		0		0		1	11.1	8	88.9	0		0		
North Kansas City Hospital-MO	7	0.2	0		1	14.3	6	85.7	0		0		0		0		0		57
Lawrence Memorial Hospital-KS	6	0.2	0		4	66.7	0		0		0		0		1	16.7	1	16.7	16
Mercy Hith Ctr - Fort Scott KS	6	0.2	0		0		0		2	33.3	0		0		2	33.3	2	33.3	İ
Providence Med Center-KC KS	6	0.2	0		1	16.7	2	33.3	1	16.7	0		0		1	16.7	1	16.7	33
Girard Medical Center - KS	5	0.2	0		0		0		0		1	20.0	4	80.0	0		0		
* KS Residents/MN Hospitals	5	0.2	0		1	20.0	3	60.0	0		0		1	20.0	0		0		80
StormontVail HIthCre-Topeka KS	5	0.2	0		1	20.0	0		0		0		4	80.0	0		0		20
Other Hospitals	55	1.8	4	7.3	19	34.5	7	12.7	4	7.3	13	23.6	6	10.9	1	1.8	1	1.8	30
Total	3.027	100.0	144	4.8	313	10.3	721	23.8	452	14.9	679	22.4	102	3.4	320	10.6	296	9.8	27



PO103E - 2009 Annual

#### Discharges by Hospital, Age, and Major Service

	Tota	al	Pedia	itric			- Adult	Medica	al/Surgi	cal									
	Discha	rges	Age 0	- 17	Age 18	- 44	Age 45	- 64	Age 65	- 74	Age 7	5 +	Psychi	atric	Obste	tric	Newb	orn	Pct
Hospital	Cases	Pct	Cases	Pct	Cases	Pct	Cases	Pct	Cases	Pct	Cases	Pct	Cases	Pct	Cases	Pct	Cases	Pct	Surg
Olathe Medical Center Inc - KS	355	26.6	0		26	7.3	107	30.1	69	19.4	92	25.9	0		31	8.7	30	8.5	38.
Mercy HIth Ctr - Fort Scott KS	292	21.8	10	3.4	40	13.7	56	19.2	45	15.4	88	30.1	2	0.7	31	10.6	20	6.8	12.
Miami County Med Cntr-Paola KS	120	9.0	6	5.0	19	15.8	29	24.2	18	15.0	45	37.5	3	2.5	0		0		33.
Shawnee Mission Med Center-KS	93	7.0	0		8	8.6	17	18.3	20	21.5	17	18.3	9	9.7	11	11.8	11	11.8	44.
Univ of Kansas Hospital-KC KS	85	6.4	1	1.2	31	36.5	20	23.5	16	18.8	10	11.8	3	3.5	3	3.5	1	1.2	38.8
Overland Park Rgnl Med Cntr-KS	84	6.3	0		13	15.5	15	17.9	8	9.5	10	11.9	0		18	21.4	20	23.8	32.
St Lukes S Hosp-Ovrlnd Prk KS	69	5.2	0		4	5.8	17	24.6	9	13.0	15	21.7	0		12	17.4	12	17.4	13.0
Menorah Med Ctr-OvrInd Park KS	38	2.8	0		2	5.3	2	5.3	12	31.6	8	21.1	0		7	18.4	7	18.4	34.2
Saint Luke's Hospital of KC MO	34	2.5	0		8	23.5	7	20.6	13	38.2	6	17.6	0		0		0		41.2
Children's Mercy Hosp-KC MO	32	2.4	31	96.9	1	3.1	0		0		0		0		0		0		25.0
St. Joseph Med Center-KC MO	23	1.7	0		2	8.7	8	34.8	5	21.7	6	26.1	0		1	4.3	1	4.3	43.5
St. Johns Regionl MC-Joplin MO	16	1.2	0		3	18.8	6	37.5	1	6.3	5	31.3	1	6.3	0		0		62.5
Mt Carmel Rgnl MC-Pittsbrg KS	14	1.0	1	7.1	1	7.1	7	50.0	4	28.6	1	7.1	0		0		0		28.6
Chidrn's Mercy SOvrld Prk KS	9	0.7	9	100.0	0		0		0		0		0		0		0		
Providence Med Center-KC KS	8	0.6	0		0		1	12.5	3	37.5	4	50.0	0		0		0		25.0
Saint Luke's Cancer Inst-KC MO	8	0.6	0		0		1	12.5	1	12.5	6	75.0	0		0		0		
Anderson Cty Hosp - Garnett KS	5	0.4	0		0		1	20.0	0		4	80.0	0		0		0		Ì
Bates Cnty Mem Hosp-Butler MO	5	0.4	0		1	20.0	1	20.0	1	20.0	2	40.0	0		0		0		20.0
North Kansas City Hospital-MO	5	0.4	0		0		0		4	80.0	1	20.0	0		0		0		80.0
Other Hospitals	42	3.1	2	4.8	5	11.9	4	9.5	2	4.8	8	19.0	14	33.3	3	7.1	4	9.5	21.
Total	1 337	100.0	60	4.5	164	12.2	299	22.4	231	17.3	328	24.5	32	2.4	117	8.8	106	7.9	29.7



#### Linn County - KS Residents

PO103E - 2010 Annual

	Tota	al	Pedia	tric			- Adult	Medica	al/Surgi	cal									
	Discha	rges	Age 0	- 17	Age 18	- 44	Age 45	- 64	Age 65	- 74	Age 7	5 +	Psychia	atric	Obste	etric	Newb	orn	Pct
Hospital	Cases	Pct	Cases	Pct	Cases	Pct	Cases	Pct	Cases	Pct	Cases	Pct	Cases	Pct	Cases	Pct	Cases	Pct	Surç
Olathe Medical Center Inc - KS	317	25.6	2	0.6	28	8.8	68	21.5	86	27.1	95	30.0	2	0.6	18	5.7	18	5.7	38.
Mercy Hith Ctr - Fort Scott KS	243	19.7	7	2.9	35	14.4	48	19.8	32	13.2	60	24.7	0		32	13.2	29	11.9	16.
Miami County Med Cntr-Paola KS	111	9.0	1	0.9	16	14.4	32	28.8	17	15.3	42	37.8	2	1.8	1	0.9	0	ĺ	37.
Shawnee Mission Med Center-KS	95	7.7	0		7	7.4	18	18.9	26	27.4	17	17.9	11	11.6	9	9.5	7	7.4	36.
Univ of Kansas Hospital-KC KS	89	7.2	9	10.1	19	21.3	35	39.3	17	19.1	8	9.0	1	1.1	0		0		48.
Overland Park Rgnl Med Cntr-KS	74	6.0	3	4.1	5	6.8	10	13.5	9	12.2	18	24.3	0		16	21.6	13	17.6	24.
St Lukes S Hosp-OvrInd Prk KS	71	5.7	0		7	9.9	19	26.8	14	19.7	19	26.8	0		6	8.5	6	8.5	26.
Menorah Med Ctr-Ovrlnd Park KS	35	2.8	0		3	8.6	10	28.6	3	8.6	4	11.4	0		8	22.9	7	20.0	22.
Children's Mercy Hosp-KC MO	27	2.2	26	96.3	1	3.7	0		0		0		0		0		0	ĺ	14.
St. Joseph Med Center-KC MO	24	1.9	0		6	25.0	2	8.3	3	12.5	11	45.8	0		1	4.2	1	4.2	25.
Saint Luke's Hospital of KC MO	23	1.9	0		0		8	34.8	8	34.8	7	30.4	0		0		0	ĺ	56.
St. Johns RegionI MC-Joplin MO	22	1.8	0		10	45.5	4	18.2	1	4.5	7	31.8	0		0		0		54.
Mt Carmel Rgnl MC-Pittsbrg KS	19	1.5	0		1	5.3	11	57.9	0		3	15.8	0		2	10.5	2	10.5	5.
Chidrn's Mercy SOvrld Prk KS	10	0.8	10	100.0	0		0		0		0		0		0		0		1
Bates Cnty Mem Hosp-Butler MO	8	0.6	0		0		3	37.5	0		5	62.5	0		0		0		1
Heartland Behavrl HS-Nevada MO	8	0.6	0		0		0		0		0		8	100.0	0		0		
Providence Med Center-KC KS	5	0.4	0		0		1	20.0	0		2	40.0	0		1	20.0	1	20.0	l
StormontVail HlthCre-Topeka KS	5	0.4	0		0		0		0		0		5	100.0	0		0		ĺ
Other Hospitals	50	4.0	0		5	10.0	13	26.0	6	12.0	13	26.0	10	20.0	2	4.0	1	2.0	38.
Total	1,236	100.0	58	4.7	143	11.6	282	22.8	222	18.0	311	25.2	39	3.2	96	7.8	85	6.9	30.



# KHA

#### Linn County - KS Residents

	Tota	al	Pedia	tric			- Adult	Medica	al/Surgi	cal									
	Discha	rges	Age 0	- 17	Age 18	- 44	Age 45	- 64	Age 65	- 74	Age 7	5 +	Psychia	atric	Obste	tric	Newb	orn	Pct
Hospital	Cases	Pct	Cases	Pct	Cases	Pct	Cases	Pct	Cases	Pct	Cases	Pct	Cases	Pct	Cases	Pct	Cases	Pct	Surg
Olathe Medical Center Inc - KS	385	34.0	1	0.3	29	7.5	97	25.2	77	20.0	110	28.6	5	1.3	33	8.6	33	8.6	29.1
Mercy HIth Ctr - Fort Scott KS	178	15.7	6	3.4	17	9.6	26	14.6	30	16.9	60	33.7	0		19	10.7	20	11.2	21.3
Shawnee Mission Med Center-KS	87	7.7	0		9	10.3	27	31.0	13	14.9	12	13.8	9	10.3	9	10.3	8	9.2	40.2
Miami County Med Cntr-Paola KS	84	7.4	2	2.4	6	7.1	16	19.0	26	31.0	34	40.5	0		0		0		33.3
Overland Park Rgnl Med Cntr-KS	71	6.3	1	1.4	9	12.7	11	15.5	9	12.7	9	12.7	0		17	23.9	15	21.1	26.8
Univ of Kansas Hospital-KC KS	67	5.9	1	1.5	11	16.4	31	46.3	14	20.9	7	10.4	1	1.5	1	1.5	1	1.5	47.8
St Lukes S Hosp-Ovrlnd Prk KS	63	5.6	0		2	3.2	21	33.3	13	20.6	13	20.6	0		7	11.1	7	11.1	34.9
Saint Luke's Hospital of KC MO	29	2.6	0		4	13.8	11	37.9	4	13.8	10	34.5	0		0		0		58.6
Children's Mercy Hosp-KC MO	21	1.9	20	95.2	1	4.8	0		0		0		0		0		0		42.9
Via Christi Hsp Pitsbrg Inc-KS	19	1.7	0		2	10.5	5	26.3	1	5.3	2	10.5	2	10.5	4	21.1	3	15.8	15.8
Menorah Med Ctr-Ovrlnd Park KS	17	1.5	0		0		7	41.2	0		2	11.8	0		4	23.5	4	23.5	47.1
Providence Med Center-KC KS	12	1.1	0		1	8.3	6	50.0	0		4	33.3	1	8.3	0		0		8.3
Bates Cnty Mem Hosp-Butler MO	11	1.0	0		1	9.1	3	27.3	1	9.1	6	54.5	0		0		0		
Mercy Hosp Joplin-Joplin MO	10	0.9	0		1	10.0	4	40.0	0		4	40.0	1	10.0	0		0		50.0
Research Medical Center-KC MO	10	0.9	0		0		6	60.0	2	20.0	2	20.0	0		0		0		30.0
St. Joseph Med Center-KC MO	8	0.7	0		0		1	12.5	3	37.5	4	50.0	0		0		0		75.0
Freeman Health Sys-Joplin MO	7	0.6	0		0		5	71.4	2	28.6	0		0		0		0		42.9
Allen County Hospital-Iola KS	6	0.5	0		1	16.7	0		1	16.7	0		0		2	33.3	2	33.3	ĺ
Chidrn's Mercy SOvrld Prk KS	6	0.5	6	100.0	0		0		0		0		0		0		0		
Other Hospitals	41	3.6	1	2.4	7	17.1	11	26.8	2	4.9	8	19.5	12	29.3	0		0		26.8
Total	1,132	100.0	38	3.4	101	8.9	288	25.4	198	17.5	287	25.4	31	2.7	96	8.5	93	8.2	31.1

# Town Hall Attendees Notes & Feedback

	Miami County	Medic	al Center	CHNA Town I	Hall Roster - 10/2	5/12 N=43		
##	Organization	First	Last	Title	Address	City		Zip
	Osawatomie State Hospital	Steve	Ashcraft	Superintendent	500 State Hospital Dr.	Osawatomie	KS	66064
2		Donald	Banks	MD	705 Baptiste Dr.	Paola	KS	66071
3	MCCF	Vicki	Belt	Treasurer	907 N. Pearl St., Ste. 6	Paola	KS	66071
	Miami County Cancer Foundation	Paulette	Bennett	PR				
4					907 N. Pearl St., Ste. 6	Paola	KS	66071
	Kansas State Research and							
5	Extension Office, Miami County	Diane	Burnett	Director	104 S. Brayman	Paola	Ks	66071
				Planning			Ks	
				Commission				
6	City of LaCygne	Robert	Burnett	Chairman	206 N. Commercial	LaCygne		66040
7	Paola Chamber of Commerce	Jason	Camis		3 W. Wea	Paola	Ks	66071
8	Osawatomie State Hospital	Debra	Dameron		500 State Hospital Dr.	Osawatomie	Ks	66064
	American Diabetes Association-							
9	Paola Chapter	Jackie	Davey		2100 Baptiste Dr.	Paola	Ks	66071
10	Vintage Park at Paola	Tina	Dick	Director	601 N. East St.	Paola	Ks	66071
				MCMC Community				
11		Tammy	Dowd	Advisory Council	1615 Parker St.	Osawatomie	Ks	66064
		,		,				
12	Fulk Chiropractic	Justin	Fulk	Chiropractor	1313 Baptiste Dr.	Paola	Ks	66071
			Gallagher	Board of County		Paola	Ks	66071
13	Miami County Government	Danny		Commissioners	201 S. Pearl St., Ste. 200			
14	Osawatomie State Hospital	Maria	Gustilo	Medical Director	500 State Hospital Dr.	Osawatomie	KS	66064
15	Vintage Park at Louisburg	Joyce	Henderson	Director	202 Rogers Road	Louisburg	Ks	66053
	Paola Association for Church						Ks	
16	Action	Jim	Hopwood	Pastor	209 S. Silver St.	Paola		66071
				Laboratory				
17	Miami County Medical Center	Anna	Hudspeth	manager	2100 Baptiste Dr.	Paola	KS	66071
				Quality				
18	MCMC	Nelda	Jeffery	Management	2100 Baptiste Dr.	Paola	KS	66071
				Environmental				
19	Miami County Health	Ryan	Laster	Health	11811 South Sunset	Olathe	KS	66062
				Director of Patient		Paola	KS	66071
20	Miami County Medical Center	Paul	Luce	Care	2100 Baptiste Dr.			
				Rehab				
21	Miami County Medical Center	Ту	McBride	Management	31145 Oak Grove Rd	Paola	KS	66071
22	Miami County Medical Center	Lorna	Мссоу	Nutritional care	32380 Crescent Hill	Paola	KS	66071
	Miami County Health		McKoon			Paola	Ks	66071
23	Department	Rita		Director	1201 Lakemary Dr.			
								İ
				MCMC Community				
24		Kathy	Peckman	Advisory Council	5 E. Shawnee	Paola	Ks	66071
				,				
				MCMC Community				
25		Collyn	Peterson	Advisory Council	29429 Club Creek Dr.	Louiburg	Ks	66053
			Pretz	Board of County		Paola	Ks	66071
26	Miami County Government	George		Commissioners	201 S. Pearl St., Ste. 200			
20	The state of the s	Scorge	Pritchard	Commissioners	201 J. F Curr Jt., Jtc. 200	Paola	Ks	66071
27	City of Paola	Jim	i ricciiai u	City Council	111 Hillcrest Dr.	l doid	I/O	55071
28		Theresa	Pritchard		111 Hillcrest Dr.	Paola	Ks	66071
	MCMC Auxiliary Board	Gladys	Prothe		2100 Baptiste Dr.	Paola	Ks	66071

	Miami County	Medic	al Center	CHNA Town	Hall Roster - 10/25	/12 N=43		
##	Organization	First	Last	Title	Address	City	ST	Zip
			Roberts			Paola	Ks	66071
30	Salvation Army	Rob			201 S. Pearl St., Ste.			
31	MCCF	Kennitt	Shaw		407 N Pearl	Paola	KS	66071
32	CASA, MOMS	Cwen	Sims		37634 Harmony Rd.	Paola	KS	66071
33	Miami County	Aubree	Slayman		1701 Brown	Osowatomie	KS	66064
34	Paola Police Department	Dave	Smail	Police Chief	805 N. Pearl	Paola	Ks	66071
35	Health Partnership Clinic	Sandra	Springer		7171 W. 95th St., Ste. 100	Overland Park	KS	66212
			Stiles	Board of County		Paola	Ks	66071
36	Miami County Government	Ron		Commissioners	201 S. Pearl St., Ste. 200			
37	City of Paola	Artie	Stuteville	Mayor	109 N. Silver	Paola	Ks	66071
38	Lighthouse Presbyterian Church	Rebecca	Sutton		1402 E. 303rd St.	Paola	Ks	66071
				Outpatient				
39	Miami County Medical Center	Kelly	Talcott	manager	2100 Baptiste Dr.	Paola	KS	66071
40	Miami County Medical Center	Joyce	Wassmer	MCMC Auxilary	2100 Baptiste Dr.	Paola	Ks	66071
41	USD #368-Paola	Judy	Welter	Superintendent	1115 E. 303rd St.	Paola	Ks	66071
42	Heads Up (Brain Injury Group)	Jeanie	Woolsey		501 E. Chippewa St.	Paola	Ks	66071
43	USD #416-Louisburg	Sharon	Zoeliner	Superintendent	29020 Mission Belleview R	Louisburg	Ks	66053

#### Miami Town Hall Meeting Notes October 25, 2012

#### Strengths (Good)

- Good service organizations; local community service groups (ex: Salvation Army)
- Good hospital & doctors
- Good group of people educating
- EMS services
- Clean air, water, environment
- Bike & walking trails
- Access to mental health care (state hospital, Elizabeth Leighton center... they accept walk-ins)
- · Dialysis center opening
- Food banks (some food healthy, some not so healthy)

- Health partnership clinics (not county run, Federally qualified health care center
- Heart/stroke care at the hospital
- Access to gyms, Body Maxx... at least one in every town
- Progressive hospital that collaborates with the health department
- IQ health, provider can give you access to internet where you can check lab results out of Olathe Health system
- Long-term care
- Up to date equipment for mammograms
- Good level of breastfeeding

#### Linn

- Primary care
- Physical environment (air, water)

#### Weaknesses (Improvements, Challenges)

- Reduce obesity rate
- Urgent care is needed
- Lower smoking rate
- Reduce the number of accidents
- More health education diabetic, obesity, behavioral risk factors, chronic diseases
- Rates of teen pregnancy
- Births to unmarried women
- Low percentage of people using gyms (cost or lazy?)
  - YMCA helps with costs based on income
- Mental health providers
- Affordable pharmaceuticals
- Safe, healthy place for children to play
- More doctors who accept walk-in appointments

- More resources/funding to help improve health screenings in schools
- Home health care PT/OT to go south of Johnson County
- Health care transportation (Linn)
- Lower suicide rate (Linn)
- Cardiac rehab
- Improving immunization rates
- Decrease domestic violence
- Increase access to dental care
- Health needs to be larger priority, no coordinated effort (health initiatives)
- Keep elderly in their homes (home care)

#### Anything going to affect health of community in the next 2-3 years?

 New health clinic established for low-income medical care in Elizabeth Leighton Center → Health Partnership of Johnson County received federal grant

			Community Health Needs Assessment
	Miam	i Count	y, KS (Feedback Cards -Healthcare items to improve / Change)
CODE1	CODE2	CODE3	Are there nearthcare services in your community / neignborhood that you réer need to be improved and / or changed?
ACC			Decrease accidents
AGE			Elderly health
ВН			Mental health
CARD			Cardiac rehab
CHEM	CANC		Cancer treatments (chemotherapy, radiation)
DATA			Monitoring & tracking health
DENT			Dental care access
DOCS	PRIM		Increase number of primary care providers/doctors
DRUG	ALC		Drug & alcohol abuse
EMS			EMS
FAM			Family planning
FIT			Physical activity
НН			Home health
INSU			More care available for underinsured & uninsured
MAMO			Increase mammograms
NUTR			Decrease food assistance
NUTR			More affordable, healthy foods
NUTR			Nutrition
ОВ			Births to unmarried women
OBES			Obesity
PHARM			Affordable pharmaceuticals
PHY			Physical therapy/occupational therapy
PREV			Increase health screenings/assessments
PREV			Preventative care
PREV			School screenings
REC			Recreational facilities
REC			Safe places for children to play
SMOK	TOB		Smoking
SMOK	TOB		Smoking during pregnancy
SUIC			Lower suicide rate
TPRG			Teenage pregnancy
TRAN			Transportation to health services
URGT			Urgent care
URGT			Walk-in clinics
VACC			Increase infant immunization
VIO			Domestic violence
WAIT			Decrease waiting time to see a doctor
WELL			Health education
WELL			Wellness programs

KEY - CHNA Open End Comments			
Code	HC Themes	CODE	Physician Specialty
ACC	Access to Care		Primary Care:
AGE	Aging (Senior Care / Assistance)	FP	Family Practice
AIR	Air Quality	IM	Internal Medicine
ALC	Alcohol	OBG	Obstetrics/Gynecology
ALCU	Underage Drinking	PEDS	Pediatrics
ALT	Alternative Medicine		
ALZ	Alzheimers		Medicine Specialists:
AMB	Ambulance Service	ALL	Allergy/Immunology
AUD	Auditory	CARD	Cardiology
BACK	Back / Spine	DERM	Dermatology
BD	Blood Drive	ENDO	Endocrinology **
ВН	Mental Health Services	GAS	Gastroenterology
BIRT	Low Birth Weight	ONC	Oncology/RADO
BRST	Breastfeeding	IFD	Infectious Diseases
CANC	Cancer	NEP	Nephrology **
CHEM	Chemotherapy	NEU	Neurology
CHIR	Chiropractor	PSY	Psychiatry
CHRON	Chronic Diseases	PUL	Pulmonary
COMM	Communication	RHE	Rheumatology
DENT	Dentists	KIL	Kileumatology
DIAB	Diabetes		Surgery Specialists:
DIAL	Dialysis	SUR	General Surgery
DOCS	Physicians		0 7
		NEUS	Neurosurgery
DOH	Public Health Department	OPTH	Ophthalmology
DRUG	Substance Abuse (Drugs / Rx)	ORTH	Orthopedics
ECON	Economic Development	ENT	Otolaryngology (ENT)
EMRM	Emergency Room	PLAS	Plastic/Reconstructive
EMS	EMS	VAST	Thoracic/Cardiovascular/Vascular
EYE	Eye Doctor / Optometrist	URL	Urology
FAC	Facility		
FAM	Family Planning Services		Hospital Based:
FINA	Financial Aid	AES	Anesthesia/Pain
FIT	Fitness / Exercise	EMER	Emergency
FLU	Pneumonia / Flu	RAD	Radiology
FOOT	Podiatrist	PATA	Pathology
GEN	General Practioner	NEO	Neonatal/Perinatal * ABP 06
GOV	Government	PHY	Physical Medicine/Rehab
H2O	Water Quality		
HEM	Hemotologist		Ad'l Codes:
HH	Home Health	PRIM	Primary Care
HIV	HIV / AIDS	PROS	Prostate
HOSP	Hospice	REC	Recreation
HRT	Heart Care	RESP	Respiratory Disease
INSU	Uninsured/Underinsured	SMOK	Smoking
IP	Inpatient Services	SNUR	School Nurse
KID	Child Care	SPEC	Specialist Physician care
LEAD	Lead Exposure	SS	Social Services
MAMO	Mammogram	STD	Sexually Transmitted Diseases
NEG	Neglect	STFF	Medical Staff
NH	Nursing Home	STRK	Stroke
NUTR	Nutrition	SUIC	Suicide
OBES	Obesity		Thyroid
OBES OP	Outpatient Services	ТНҮ	Tobacco Use
ORAL	Oral Surgery	TPRG	Teen Pregnancy
OTHR	Other	TRAN	Transportation
OZON	Ozone	TRAU	Trauma
		VACC	Vaccinations
OZON PAIN	Pain Management		
PAIN PHAR	Pharmacy	VIO	Abuse / Violence
PAIN			Abuse / Violence Wait Times
PAIN PHAR	Pharmacy	VIO	

# **Public Notice & Invitation**



#### FOR IMMEDIATE RELEASE

DATE: October 9, 2012

CONTACT: Stephanie Manning

PR & Marketing Manager

913-791-4398

stephanie.manning@olathehealth.org

# Miami County Medical Center and Miami County Health Department Invite Community to Town Hall Meeting About Healthcare Needs

**PAOLA, KAN. (Oct. 8, 2012)** – Miami County Medical Center (MCMC) and Miami County Health Department (MCHD) would like to get input for community members about the healthcare needs and desires in Miami County. Community members are invited to a Town Hall meeting from 5:30 – 7 p.m. on Thursday, Oct. 25 at Town Square, 15 W. Wea in Paola, Kan., to discuss this topic with representatives from MCMC and MCHD. A light dinner will be provided.

At the Town Hall, community members will have the opportunity to share their experiences and suggestions about healthcare in Miami County. This information will be part of a final public report, called the Miami County Community Health Needs Assessment (MCCHNA). The report will provide guidance to address the county's healthcare needs and also fulfills federal and state healthcare reform mandates.

MCMC and MCHD are working with Vince Vandehaar, MBA, principal consultant at VVV Research and Development, Inc., to facilitate the meeting and create the formal MCCHNA report.

###

# Miami County Health Department & Miami County Medical Center

Invite you to attend a

# TOWN HALL MEETING

Thursday, Oct. 25, 2012 from 5:30 – 7 p.m. Town Square, 15 W. Wea, Paola, Kan. 66071

A light dinner will be provided.

Miami County Health Department (MCHD) and Miami County Medical Center (MCMC) are working together to assess the healthcare needs and desires in Miami County and create a plan to meet those needs.

We invite the public to attend a Town Hall Meeting on Oct. 25 to share thoughts on creating a vision of healthcare in Miami County. Your input from the Town Hall meeting will be part of a public report, called the Miami County Community Health Needs Assessment.





A Member of Olathe Health System





October 10, 2012

#### Dear [NAME]:

Miami County Medical Center (MCMC) and Miami County Health Department (MCHD) are partnering to assess the healthcare needs and desires in Miami County and create a plan to meet those needs. We believe it is important for community members to be involved in the process and have a chance to share their thoughts on this subject. Please join us on Thursday, Oct. 25 at a Town Hall meeting to discuss this topic with fellow community members and representatives from MCMC and MCHD. You will have the opportunity to share your experiences and suggestions about healthcare in Miami County.

Your input from the Town Hall meeting will be part of the final public report, called the Community Health Needs Assessment (CHNA). MCMC and MCHD are working with Vince Vandehaar, MBA, principal consultant at VVV Research and Development, Inc., to facilitate the meeting and create a formal CHNA report.

The Town Hall meeting is your chance to join us for a very important community discussion and tell us what you think. If you are unable to attend, please consider sending a representative from your firm/agency. Below are the details for the meeting we are asking you to attend:

Miami County Community Health Needs Assessment Town Hall Meeting

Where: Town Square, 15 W. Wea, Paola, Kan. 66071

When: Thursday, Oct. 25, 2012 from 5:30 - 7 p.m.

A light dinner will be provided.

Please RSVP for this meeting to Juanita Sprinkle, executive assistant at MCMC, at 913-294-6640. We look forward to talking with you, and thank you for your participation.

Sincerely,

Jerry Wiesner, VP & COO Miami County Medical Center Rita McKoon, R.N., Director Miami County Health Department

Juta McKoon, RN

# Detail Primary Research MCMC Primary Service Area +

# Olathe Health System Community Needs Assessment Survey

Overview and Methodology

#### Overview

**Purpose**. During September 2012 through November 2012, **ETC Institute** (Olathe KS) administered a Community Needs Assessment Survey for the Olathe Health System. The purpose of the survey was to gather information from residents living in Olathe Health System's service area, which includes the Olathe area and other southern Johnson County areas (e.g., DeSoto, Gardner, Edgerton, Spring Hill), together with Miami, Franklin, and Linn counties. The data collected from the survey will help identify resident's attitudes, awareness, perceptions and utilization of the Olathe Health System's services. The survey will also help to identify the reasons potential customers are not utilizing Olathe Health System services and what could be done to increase usage among all customer groups.

#### Methodology

Survey Design. To reduce the length of the survey and to address specific issues for different customer groups, four versions of the survey were developed. Each survey was tailored to residents living in the following cities and or counties of Olathe Health System's service area: 1) Olathe, 2) Desoto, 3) Gardner, Edgerton and Spring Hill and 4) Miami and Linn counties (the primary service area for the Miami County Medical Center). With the exception of tailoring the City name, surveys created for Olathe, Desoto Gardner/Edgerton/Spring Hill were the same. The survey created for Miami and Linn counties included many of the same questions as the other three surveys, but several of the questions were tailored to address the Miami County Medical Center. Each version of the survey was seven-pages in length and took the typical respondent about 25 minutes to complete.

The overall results for questions that were included on the <u>Olathe, Desoto</u> and <u>Gardner/Edgerton/Spring Hill versions of the survey, 1,325 surveys, have a precision of at least +/-2.6% at the 95% level of confidence. The overall results for the <u>Miami/Linn counties survey, 429 surveys, have a precision of at least +/-4.7% at the 95% level of confidence.</u></u>

# CHNA Report contact :



Vince Vandehaar, MBA

VVV Marketing & Development INC.

Adjunct Professor / Professional Healthcare

Marketing & Strategic Planning Consulting

Services

601 N Mahaffie, Olathe, KS 66061 (913) 302-7264 (C) VVV@VandehaarMarketing.com

LinkedIn: vandehaar

Website: VandehaarMarketing.com