



February 2013

VVV Research & Development INC. Olathe, KS

Community Health Needs Assessment Table of Contents

Executive Summary

II Methodology

- a) CHNA Scope & Purpose
- b) Local Collaborating CHNA parties...the identity of any and all organizations with which the organization collaborated and third parties that engaged to assist with the CHNA.
- c) CHNA & Town Hall Research Process... a description of the process & methods used to conduct the CHNA, a description of how the organization considered the input of persons representing the community, and an explanation of the process/criteria used in prioritizing such needs.
- d) Community Profile (Demographics/Economics)... a description of the community served by the facility and how the community was determined. TABS 1-2

III Community Health Status

- a) Town Hall CHNA Findings: Areas of Strengths & Areas to Change and/or Improve."
- b) County Health Area of Future Focus... a prioritized description of all of the community needs identified by the CHNA.
- c) Historical Health Statistics TAB 3-10

IV Inventory of Existing County Health Resources

a) Physician Manpower, Health Service Offerings, Detail Inventory of HC providers and Detail Listing local DOH.... a description of the existing health care facilities and other resources within the community available to meet the needs identified through the CHNA.

V Detail Exhibits

- a) Patient Origin & Access to Care
- b) Town Hall Attendees, Notes & Feedback... who those persons are (with qualifications)
- c) Public Notice & News
- d) Primary Research Detail

Shaded lines note IRS requirements

I. Executive Summary

[VVV Research & Development INC]

I. Executive Summary

The following report is the Community Needs Health Assessment for **Pottawatomie County KS –Community HealthCare System (CHCS) Primary Service Area (PSA).** Creating healthy communities requires a high level of mutual understanding and collaboration with community individuals and partner groups. The development of this assessment brings together community health leaders and providers along with local residents to research, prioritize county health needs and to document community health delivery successes. This health assessment will serve as the foundation for community health improvement efforts for next three years. The Patient Protection and Affordable Care Act (ACA) requires a non-profit hospitals to conduct a community health needs assessment (CHNA) every three years and adopt an implementation strategy to meet the needs identified by the CHNA.

The 2012 Community Health Needs Assessment (CHNA) brings together a variety of health status information. This assessment was coordinated and produced by VVV Research & Development INC from Olathe, KS under the direction of Vince Vandehaar, MBA. Important CHNA benefits for the sponsoring local hospital and health department, as well as for the community, are as follows: 1) Increases knowledge of community health needs and resources, 2) Creates a common understanding of the priorities of the community's health needs, 3) Enhances relationships and mutual understanding between and among stakeholders, 4) Provides a basis upon which community stakeholders can make decisions about how they can contribute to improving the health of the community, 5) Provides rationale for current and potential funders to support efforts to improve the health of the community, 6) Creates opportunities for collaboration in delivery of services to the community and 7) Provides guidance to the hospital & local health department for how it can align its services and community benefit programs to best meet needs.

Listed below are general CHNA research conclusions, followed by community health priorities:

Key CHNA Conclusions (Secondary Research)

- HEALTH RANKINGS: According to 2012 County Health Rankings study, Pottawatomie county highest area ranking (of 105 counties) was in Mortality at 9th next morbidity at 15th. Health Behaviors Tobacco Use, Diet/Exercise, Alcohol Use and Sexual Activity ranked 30th with Social Economic factors ranking in at 12th. Clinical care which includes the uninsured and the # of primary care physicians ranked #21, with Physical Environments having the lowest ranking of 89th. Overall Pottawatomie County ranked 6th out of the 100 counties with Health Outcomes
- TAB 1: Pottawatomie County has a higher percentage (31.7%) of people over 65 living alone. Voter turnout for county is slightly lower (reflecting community involvement) than CAH norm. Pottawatomie has a higher percentage (71.5%) of people living 200% above poverty level.
- TAB 2: The percentage of unemployed is 5.3%. The foreclosure rate and percentage of households with public assistance are somewhat lower than CAH norm.
- TAB 3: Pottawatomie has a high percentage of high school and college graduates. They also have 19.5% percentage of all students eligible for free lunch program.

- TAB 4: Pottawatomie has a high percentage (86.4%) of mothers who initiate breastfeeding. They have a somewhat lower percentage (9.5%) of mothers who smoke anytime during pregnancy.
- TAB 5: Preventable hospital stays is lower for Pottawatomie. The ratio of population to primary care physicians is good (1 PC for every 1236 people) compared to CAH norm.
- TAB 6: Financially the county has increased spending on developmental disability, temporary assistance for families, energy assistance and food assistance.
- TAB 7: Pottawatomie has a higher percentage (31%) of adults who are obese. Adult smoking is slightly higher (19%) than CAH norm.
- TAB 8: Community HealthCare System charity care is rising over last 3 years, with county uninsured at 12%.
- TAB 9: Heart disease is the major cause of death in Pottawatomie County.
- TAB 10: Mammography screening is fairly low (64%) compared to CAH norm, however Diabetic screening is occurring 87% compared to CAH norm of 82%.

Ranking of Community Health Priorities – Town Hall CHCS Onaga PSA:

# 1 Menta	Town Hall Community Health Nee TOPICS		
1		Votes	%
2 11-	al Health Counseling Services	11	16.4%
2 Home	Care Services (Over 65)	7	10.4%
Senio 3 Home	r Living (Assisted Living / Nursing)	6	9.0%
4 Charit	ty Care too high (Uninsured)	6	9.0%
5 Econo	mic Development	6	9.0%
6 Acces	s to Specialists	4	6.0%
7 Grow	ng Food Assistance	4	6.0%
	ing Funding Resources - Hospital ry Repair/Replacement	4	6.0%
9 Immu	nization (Infant)	4	6.0%
School 10 Funds	Nursing / Screenings (Lack of	4	6.0%
11 Child	Care services	3	4.5%
12 Low V	Veight Babies	2	3.0%
13 Suicid	le	2	3.0%
14 Unem	ployment/Underemployment	2	3.0%

Note: Shaded areas documented above denote a general economic theme, therefore it is suggested that these four areas be classified together. In addition, it is suggested <upon further review of primary data > that the following items be added to county health priorities (Note: Items scored significantly higher % then CAH norms): A) Family Planning services (8.5% higher), B) Chiropractic services (9.2%), C) Hospice (5.0%) and D) Wellness Education (1.1%).

II. Methodology

[VVV Research & Development INC]

II. Methodology

a. CHNA Scope and Purpose

The new federal Patient Protection and Affordable Care Act requires that each registered 501(c)3 hospital conduct a Community Health Needs Assessment (CHNA) at least once every three years and adopt a strategy to meet community health needs. Any hospital who has filed a 990 is required to conduct a CHNA. IRS Notice 2011-52 was released in late fall of 2011 to give notice and request comments.

JOB #1: Meet/Report IRS 990 Required Documentation

- **1.** a <u>description of the community served</u> by the facility and how the community was determined;
- 2. a description of the process and methods used to conduct the CHNA;
- **3.** the <u>identity of any and all organizations</u> with which the organization collaborated and third parties that it engaged to assist with the CHNA;
- **4.** a <u>description of how</u> the organization considered the input of persons representing the community (*e.g.*, through meetings, focus groups, interviews, etc.), who those persons are, and their qualifications;
- **5.** a <u>prioritized description of all of the community needs</u> identified by the CHNA and an explanation of the process and criteria used in prioritizing such needs; and
- **6.** a <u>description of the existing health care facilities and other resources within the community</u> available to meet the needs identified through the CHNA.

Section 501(r) provides that a CHNA must take into account input from persons who represent the broad interests of the community served by the hospital facility, including individuals with special knowledge of or expertise in public health. Under the Notice, the persons consulted must also include: Government agencies with current information relevant to the health needs of the community and representatives or members in the community that are medically underserved, low-income, minority populations, and populations with chronic disease needs. In addition, a hospital organization may seek input from other individuals and organizations located in or serving the hospital facility's defined community (e.g., health care consumer advocates, academic experts, private businesses, health insurance and managed care organizations, etc.).

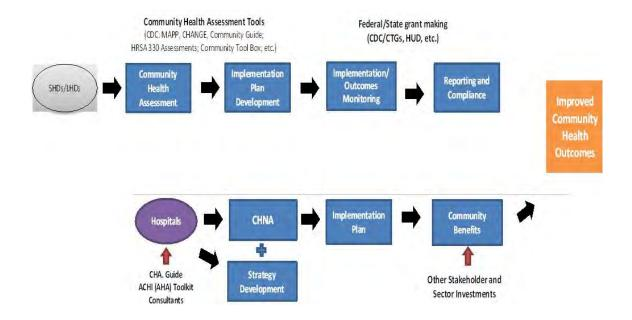
JOB #2: Making a CHNA Widely Available to the Public

The Notice provides that a CHNA will be considered to be "conducted" in the taxable year that the written report of the CHNA findings is made widely available to the public. The Notice also indicates that the IRS intends to pattern its rules for **making a CHNA** "widely available to the public" after the rules currently in effect for Form 990. Accordingly, an organization would make a **facility's written report** widely available by posting the final report on its website either in the form of (1) the report itself, in a readily accessible format, or (2) a link to another organization's website, along with instructions for accessing the report on that website. The Notice clarifies that an organization must post the CHNA for each facility until the date on which its subsequent CHNA for that facility is posted.

JOB #3: Adopt an Implementation Strategy by Hospital

Section 501(r) requires a hospital organization to adopt an implementation strategy to meet the needs identified through each CHNA. The Notice defines an "implementation strategy" as a written plan that addresses each of the needs identified in a CHNA by either (1) describing how the facility plans to meet the health need, or (2) identifying the health need as one that the facility does not intend to meet and explaining why the facility does not intend to meet it. A hospital organization may develop an implementation strategy in collaboration with other organizations, which must be identified in the implementation strategy. As with the CHNA, a hospital organization that operates multiple hospital facilities must have a separate written implementation strategy for each of its facilities.

Great emphasis has been given to work hand-in-hand with leaders from both hospitals and the local county health department. A common approach has been adopted to create the CHNA, leading to aligned implementation plans and community reporting.



IRS Notice 2011-52 Overview

Applicability of CHNA Requirements to "Hospital Organizations"

The CHNA requirements apply to "hospital organizations," which are defined in Section 501(r) to include (1) organizations that operate one or more state-licensed hospital facilities, and (2) any other organization that the Treasury Secretary determines is providing hospital care as its principal function or basis for exemption.

Under Section 501(r), a hospital organization is required to conduct a CHNA for each of its hospital facilities once every three taxable years. The CHNA must take into account input from persons representing the community served by the hospital facility and must be made widely available to the public. The CHNA requirements are effective for taxable years beginning after March 23, 2012. As a result, a hospital organization with a June 30 fiscal year end must conduct an initial CHNA for each of its hospital facilities by June 30, 2013, either during the fiscal year ending June 30, 2013 or during either of the two previous fiscal years.

Determining the Community Served

A CHNA must identify and assess the health needs of the **community served** by the hospital facility. Although the Notice suggests that geographic location should be the primary basis for defining the community served, it provides that the organization may also take into account the target populations served by the facility (e.g., children, women, or the aged) and/or the facility's principal functions (e.g., specialty area or targeted disease). A hospital organization, however, will not be permitted to define the community served in a way that would effectively circumvent the CHNA requirements (e.g., by excluding medically underserved populations, low-income persons, minority groups, or those with chronic disease needs).

Persons Representing the Community Served

Section 501(r) provides that a CHNA must take into account input from **persons who represent the broad interests of the community** served by the hospital facility, including individuals <u>with special knowledge of or expertise in public health.</u> Under the Notice, the persons consulted must also include: (1) government agencies with current information relevant to the health needs of the community and (2) representatives or members of medically underserved, low-income, and minority populations, and populations with chronic disease needs, in the community. In addition, a hospital organization may seek input from other individuals and organizations located in or serving the hospital facility's defined community (e.g., health care consumer advocates, academic experts, private businesses, health insurance and managed care organizations, etc.).

Required Documentation

The Notice provides that a hospital organization will be required to separately document the CHNA for each of its hospital facilities in a written report that includes the following information: 1) a description of the community served by the facility and how the community was determined; 2) a description of the process and methods used to conduct the CHNA; 3) the identity of any and all organizations with which the organization collaborated and third parties that it engaged to assist with the CHNA; 4) a description of how the organization considered the input of persons representing the community (e.g., through meetings, focus groups, interviews, etc.), who those persons are, and their qualifications; 5) a prioritized description of all of the community needs identified by the CHNA and an explanation of the process and criteria used in prioritizing such needs; and 6) a description of the existing health care facilities and other resources within the community available to meet the needs identified through the CHNA.

Making a CHNA Widely Available to the Public

The Notice provides that a CHNA will be considered to be "conducted" in the taxable year that the written report of the CHNA findings is made widely available to the public. The Notice also indicates that the IRS intends to pattern its rules for making a CHNA "widely available to the public" after the rules currently in effect for Forms 990. Accordingly, an organization would make a facility's written report widely available by posting on its website either (1) the report itself, in a readily accessible format, or (2) a link to another organization's website, along with instructions for accessing the report on that website. The Notice clarifies that an organization must post the CHNA for each facility until the date on which its subsequent CHNA for that facility is posted.

How and When to Adopt an Implementation Strategy

Section 501(r) requires a hospital organization to adopt an implementation strategy to meet the needs identified through each CHNA. The Notice defines an "implementation strategy" as a written plan that addresses each of the needs identified in a CHNA by either (1) describing how the facility plans to meet the health need, or (2) identifying the health need as one that the facility does not intend to meet and explaining why the facility does not intend to meet it. A hospital organization may develop an implementation strategy in collaboration with other organizations, which must be identified in the implementation strategy. As with the CHNA, a hospital organization that operates multiple hospital facilities must have a separate written implementation strategy for each of its facilities.

Under the Notice, an implementation strategy is considered to be "adopted" on the date the strategy is approved by the organization's board of directors or by a committee of the board or other parties legally authorized by the board to act on its behalf. Further, the formal adoption of the implementation strategy must occur by the end of the same taxable year in which the written report of the CHNA findings was made available to the public. For hospital organizations with a June 30 fiscal year end, that effectively means that the organization must complete and appropriately post its first CHNA no later than its fiscal year ending June 30, 2013, and formally adopt a related implementation strategy by the end of the same tax year. This final requirement may come as a surprise to many charitable hospitals, considering Section 501(r) contains no deadline for the adoption of the implementation strategy.

II. Methodology

b. Collaborating CHNA Parties

Working together to improve community health takes collaboration. Listed below is an in depth profile of hospital and health department providers:

<u>Community Health Care System – Onaga Profile</u>

120 W. 8th St.
Onaga, Kansas 66521
Greg Unruh, President & CEO

With more than 450 associates at seven locations serving a 10,000-square-mile service area, Community HealthCare System (CHCS) is a first-class, nonprofit health care system with a longstanding tradition of providing compassionate, high-quality care to the rural communities of northeast Kansas.

Our History

Dr. John Koentz, who obtained his medical training in Amsterdam, Netherlands, homesteaded near Onaga in 1859 and established his medical practice. From these "horse and buggy" beginnings, the residents of Onaga and the surrounding communities of Havensville, Soldier, Circleville, Holton, Corning, Centralia, Emmett and Westmoreland have had continuous, professional medical care. In 1943 the Charles Day 3-story victorian residence was converted into a hospital that offered inpatient care for adults and pediatrics, emergency services, obstetrical and surgical services.

In 1955, the communities of Emmett, Havensville, Onaga and Wheaton came together to create Community Hospital District 1 and built a new hospital for this area in northeast Kansas. The hospital opened its doors in 1957 under the leadership of C. C. Stauffer and Roy Tessendorf. It provided the same services as the initial hospital with Dr. Fleckenstein and Dr. Eugene Walsh as the medical staff. Dr. Tom Walsh joined them in July 1975.

The decades of the '80s and '90s saw tremendous growth, both in program and service development as well as geographical expansion. As the organization expanded into other communities, Community Hospital District 1 changed its name to the more inclusive Community HealthCare System (CHCS).

CHCS has always been centered on serving rural citizens. This focus was the guiding principle behind its expansion: recognizing the communities of its existing patient base and establishing family practice medical clinics in those communities to better serve them. By the beginning of 2000, CHCS was directly serving the communities of Centralia, Frankfort, Holton, Onaga and St. Marys. It developed a continuum of care services meeting the needs of patients of all ages with inpatient and outpatient services, skilled services, wellness services and programming, home-based care, senior services, expanded lab, imaging, and rehabilitation services.

Current

CHCS has added two additional locations in the past two years, taking health and wellness services to the communities of Corning and Westmoreland.

The health system covers 10,000 square miles, with family practice as the center point of all our care, as well as an offering of hospital outpatient services. It employs 10 family practice physicians, 1 psychiatrist and 10 advanced practitioners. It is an award-winning health care system and an economic contributor for a number of communities in northeastern Kansas.

CHCS has always had its roots in caring for rural communities. It finds its strength in the relationships of our patients, communities, physicians and advanced practitioners in carrying out its mission: *To enrich the health and lives of the people we serve.*

Our Mission

The Mission of Community HealthCare System, Inc. is to Enrich the Health and Lives of the People We Serve.

We believe, in everything we do, our responsibility is to add value and purpose as we **enrich** the experience of our patients, our long-term care residents and every family. Most important, our single and only purpose for existence is to **serve** the people we have the privilege of caring for.

Our Vision

- To be the trusted resource for quality, innovative, personalized care and the integrated health care system of choice.
- To allocate resources in response to the unique characteristics of the communities we serve.
- Provide an outstanding environment for our associates.

Our Values: True to our heritage, we hold the following values.

- Integrity.
- Excellence.
- Respect.
- · Compassion.
- Commitment.
- Innovation.
- · Loyalty.
- · Collegiality.
- · Kindness.
- · Citizenship.
- · Accountability.

CHCS Services

- Audiology
- Behavioral health care
- Cardiology
- Childbirth
- Diabetic care
- Diagnostic imaging
 - Imaging technology
- Ear, nose and throat
- Emergency department
 - Emergency transport
- · Family practice

- Home care
 - Durable/home medical equipment
- Laboratory
- Lifecare wellness centers
 - Fitness classes
- Medical/surgical care
- Men's health
- Nutrition services
 - Weight management (LEAN program)
- Podiatry
- Rehabilitation services
 - Occupational therapy
 - Physical therapy
 - Speech therapy
- Senior care
 - Eastridge
 - Redbud Plaza Assisted Living
 - St. Mary's Manor
- Surgery
- Swing bed program
- Women's health
- Wound care
- Youth services

Wamego City Hospital Profile

711 Genn Drive Wamego, KS 66547

Shannan Flach, CEO

Serving the community since 1915, Wamego City Hospital is a 25-bed, critical access hospital. Access to quality healthcare is essential, and Wamego City Hospital provides that care for Pottawatomie and surrounding counties. With highly qualified physicians' on-call, our Emergency Department provides care 24 hours a day/7 days a week. Housing its own laboratory, radiology, physical and occupational therapy departments along with CT and MRI services, Wamego City Hospital can offer a full range of services with one visit.

Mission Statement:

Wamego City Hospital is committed to the delivery of high quality healthcare to those we serve in an environment of compassion, integrity and fiscal responsibility.

Our Core Values:

<u>V</u>ision: As we look to the future, we enhance the use of our knowledge, talent, skills, and resources to provide superior niche care in our rural community.

<u>I</u>ntegrity: It is our responsibility to maintain the highest standards of behavior and competence to encompass honesty, ethics, and to do the right things for the right reasons.

<u>S</u>uperior Service: We are committed to providing excellent service and compassionate care, while respecting the human dignity and worth of each individual.

<u>Innovation</u>: We strive to explore new approaches to improve the quality of life for all persons.

Teamwork: In an environment of respect and cooperation, we are committed to work together to promote a relationship between those we serve and those providing service.

<u>S</u>tewardship: We are dedicated to responsible stewardship of Wamego City Hospital's assets and financial resources for the benefit of the community through service and education.

Services

- Heritage program for senior adults
- Laboratory
- Occupational therapy
- Outpatient specialty clinic
- Physical therapy
- Radiology
- Speech therapy
- Surgical services
- Swing bed program
- Wamego family health care

II. Methodology

b. Collaborating CHNA Parties (continue)

Pottawatomie County Health Department Profile

320 E Main Po Box 310 Westmoreland, KS 66549 Health Director – Leslie Campbell

Pottawatomie County Health Department Clinic Hours BY APPOINTMENT:

Physicals
Preschool Screenings
Family Planning
WIC-Riley County Health Department 776-4779
M & I
Services for Children with Special Health Care Needs
HIV testing
Lead Screening under 6 years of age (High Risk)

FRIDAYS ONLY:

Immunizations
Blood Pressure - Blood Sugar - Hemoglobin (with Doctor order)
Fluoride Varnish
Well Baby Clinic, weigh & measure
Family Planning re-supply

OTHER:

Day Care Licensure Healthy Start Home Visitor Satellite Clinics Toenail Clinics

Area Community Services

Manhattan

Adult Learning CenterKAPS Advocacy & Protective ServiceAIDS Resource & Eval ClinicManhattan Human ResourcesArea Agency on AgingManhattan Public LibraryBig Lakes Development CenterMercy Health Center

Family & Social Services North Central Flint Hills Area Agency on Aging

Flint Hills Breadbasket Pawnee Mental Health
Flint Hills Legal Services The Crisis Center Inc

HeadstartThree Rivers Independent LivingJob ServiceUFM Community Learning Center

Onaga

<u>Clothing Assistance</u> <u>Food Pantry</u> <u>Community Counseling Services</u> <u>Headstart</u>

Community Home HealthOnaga Housing AuthorityConversion PlaceOnaga Rural Housing

St George Food Pantry

St Marys

Adult Day CareHousing AuthorityFood PantryRural Housing

Health Center

Topeka

<u>Battered Women Task Force</u> <u>Providence Living Center</u>

Birthright Shawnee Health & Recovery Service

Community Resources CouncilSt Francis - Color Me WellCornerstone of TopekaSunflower Alcohol Safety

ERC Resource & Referral The Villages Inc

Florence Crittenton Services

Housing & Credit Counsel

Ketch

Let's Help

Lifeline

Topeka AIDS Project (TAPS)

Topeka Chamber of Commerce

Topeka Job Service Center

Topeka Literacy Council Inc

Women's Recovery Center

National Alliance for Mentally Ill

Wamego

<u>Food Pantry</u> <u>Three Rivers</u>

Health Ministry Valley Vista Good Samaritan Center

<u>Headstart</u> <u>Wamego City Hospital</u>

<u>Lions Club</u> <u>Wamego Council of Churches</u>

Westmoreland

Westmoreland Care Home Westmoreland Housing Authority

II. Methodology

b. Collaborating CHNA Parties (continue)

Consultant Qualifications



VVV Research & Development, Inc.

Company Profile: 601 N. Mahaffie, Olathe, KS 66061-6431 (913) 302-7264

VINCE VANDEHAAR, MBA

Principal Consultant & Owner of VVV Research & Development, Inc.

VWV Research & Development, Inc. was incorporated on May 28th 2009. With over 30 years of business & faculty experience in helping both providers, payors, and financial service firms obtain their strategic planning, research & development needs, Vince brings in-depth health industry knowledge, research aptitude, planning expertise, and energy. VVV Research & Development services are organized, formal processes of listening to the voice of the customer. Vince started his consulting business in May of 2009, after working for Saint Luke's Health System (SLHS) of Kansas City for 16 years. Note: Saint Luke's Hospital of Kansas City, SLHS's largest hospital, won the Malcolm Baldrige National Quality Award in March of 2003. The Baldrige examiners cited Vince's department as "Best Practice" in the areas of customer satisfaction, market research, and evaluation efforts (Kansas City Star 3/10/04).

VVV Research & Development, INC. (Olathe, KS) consultants have in-depth experience helping hospitals work with local Health Departments to engage community residents & leaders to identify gaps between existing health community resources & needs, and construct detailed strategies to meet those needs - while still adhering to the hospital's mission and budget. Over the past 20 years, Vandehaar has completed 8 comprehensive Baldrige aligned Community Health Needs Assessments for Saint Luke's of Kansas City System facilities (3 campuses) and was contracted to conduct 2 additional independent Dept. of Health consulting projects (prior to IRS 990 regs). Currently in 2012, VVV has 12 CHNA IRS aligned assessments underway for Kansas hospitals & Health Departments.

Vince Vandehaar, MBA is actively involved in the Kansas City community. He is a member the Greater Kansas City Employee Benefits Association, the Society for Healthcare Strategy & Market Development, the American Marketing Association Kansas City Chapter, and Co-Chair of the AMA Kansas City Healthcare Special Interest Group. In addition to these roles, from 2000 to 2008, Vince served as the state chairman for MHA's Data Committee and was a member of KHA's Data Taskforce.

Collaborating Consultants

Amanda Burian - VVV Research & Development, Inc. Lead Project Coordinator & Planning Analyst

II. Methodology

c. CHNA & Town Hall Research Process

Our Community Health Needs Assessment process began in the spring of 2012. At that time a joint inquiry by Community HealthCare System Onaga requested VVV Research & Development to explore the possibility of conducting a comprehensive IRS aligned CHNA for Pottawatomie County. On March 29th of 2011 a phone conference call (hosted by CHCS) was arranged to learn more from CHCS leaders their CHNA needs and to review the possible CHNA collaborative options. VVV Research & Development INC. from Olathe, KS was asked to facilitate this discussion with the following agenda: VVV Research CHNA experiences, review CHNA requirements (regulations), discuss CHNA steps/options to meet IRS requirements, and to determine next steps.

VVV CHNA Deliverables:

• Confirm Community HealthCare System service area. (See below patient origin information to meet 75% IRS guideline for primary care.)

CHCS	YR08	YR09	YR10
Total Clinic Visits	43894	46002	48084
	72.8%	74.4%	76.3%
Primary Z=16	31975	34245	36695

Market Histor	PO101E							
KHA CHCS Onaga KS (No Newborns)								
County	2008	2009	2010					
Overall	802	734	741					
Pottawatomie	296	332	343					
	36.9%	45.2%	46.3%					
Jackson	224	214	187					
	27.9%	29.2%	25.2%					

- Uncover/Document Basic Secondary Research Health of County. Organized by 10 TABS.
- Conduct Town Hall Meeting to discuss Secondary data and uncover/prioritize County Health Needs
- Conduct & report CHNA Primary Research (valid N) and
- Prepare & Publish IRS aligned CHNA report to meet requirements

Following is the specific Pottawatomie County KS CHNA roles and responsibility calendar of events for this project:

CHCS Onaga CHNA Timeline

VVV Research & Development INC Project Timeline & Roles 3/26/12

Detailed to the test of the te									
Date (Start-Finish)	Done	LEAD	Task						
Friday 3/23/12	Х	VVV	Buy Household P/S areas (CHCS) PO box addresses						
			Prepare Draft Paper/online CHNA survey. Send out paper file for						
Friday 3/23/12	X	VVV	review						
EITHER TUES 3/27 2-4 pm									
or WED 3/28/12 8-10 am		VVV /CHCS	Hold 20min individual Kickoff Conference call (2)						
Due hu Friday 4/6/42 NOON			Consta Name / Address file of CUNA least portising at / Constant						
Due by Friday 4/6/12 NOON. Send xls to VVV		CUCC -4-#	Create Name/Address file of CHNA local participants (one per						
Send XIS to VVV		CHCS Staff	hospital) Determine interest level of area healthcare leaders.						
David has Felidas A/G/40 NGON			Find KHA CD's. Send copy of Hospital report (documentation						
Due by Friday 4/6/12 NOON. Send xls to VVV		CHCS staff	patient draw PSA) 2010 IP/OP reports PO101E, PO202E, PO103zip, OP TOT223E.						
Send XIS to VVV		CHCS Staff	OF 101223E.						
Friday 4/6//12		VVV /CHCS	Hold 2nd Conference call. Review online survey.						
Friday 4/20/12		VVV /CHCS	Prepare/send out PR story to local media announcing upcoming Town Halls plus survey (4). Send hospital/Dept of HLTH invite to REQUIRED local list (Each hospital will use your data file and use VVV letter on your letterhead).						
Due by Friday 4/30/12		VVV	Prepare 2 unique files of Basic_CHNAInfo_HospXXX. Start to collect Community Resource data.						
TUES 5/1 & WED 5/2 TBD		VVV /CHCS	Call EACH CHNA hospitals (2). Review Secondary Health Info Data items for your PSA. Call times TBD.						
Surveys Out 4/9/12 - Due back by Monday 4/30/12 CUTOFF		vvv	FIELD WORK 2 CHNA Basic plus hospitals: Mail CHNA Primary Research (Paper survey with online link) to PSA residents. Send 1000 per PSA want 250 returns per hospital PSA.						
THURS 5/10/13 11:30-1pm and 5:30-7pm to Onaga KS		VVV / CHCS	TRIP #1 Town Hall meetings. Visit Onaga and TBD Lunch/Dinner. Conduct Community Roundtables - Review Basic CHNA info RANK priorities.						
On or before 6/15/12		VVV	Complete Analysis - Draft #1 - 2 communities						
On or before 3/1/13		VVV	Produce & Release CHNA report. Post online.						
Before 3/31/13		CHCS	Hold Board Meetings discuss CHNA needs, adopt an implementation strategy and communicate YOUR plan.						

To meet IRS aligned CHNA requirements, a *four-phase methodology was* reviewed and approved as follows:

Phase I – Discovery: Conduct a 30 minute conference call with each CHNA hospital client and County Health Department. Review and confirm CHNA calendar of events. Explain and coach client to complete required participant database. In addition, schedule and organize 2-3 two day work trips to NW KS to conduct primary research recorded in Phase II activities.

Phase II – QUALIFY Community Need:

A) Conduct in depth secondary research to uncover the following historical community health status. Use KS Health Matters, a joint venture between KHA and KHDE, Vital Statistics, County Health Rankings, etc. to document "current state" of county health organized as follows:



B) Conduct primary research (if so elected) to uncover public health needs, practices and perceptions for hospital primary service areas. Both mail/online surveys are recommended with a survey response of 250 household or more.

Phase III – QUANTIFY Community Need: Conduct 90 minute Town Hall meeting at each county location. Each meeting reviews the CHNA secondary data, facilitated group discussion, and conducted a group ranking activity to determine the most important community health needs.

<u>Phase IV - Complete data analysis & create comprehensive Community Health</u> <u>Needs Assessment.</u> Post CHNA report findings to meet IRS CHNA criteria.

After consideration of Pottawatomie County CHNA stakeholders, the sponsoring hospital (CHCS) in collaboration with local Health Department chose the CHNA Basic plus option with the following project schedule:

Phase I: Discovery	April 2012
Phase II: Secondary / Primary Research	April - May 2012
Phase III: Town Hall Meeting	May 10, 2012
Phase IV: Prepare / Release CHNA report	July 2012-Feb 2013

Detail CHNA research & development steps are as follows:

	Suggested Development Steps
Step # 1 Commitment	Determine interest level of area healthcare leaders (Hospital, Health Dept, Schools, Churches, Physicians etc), hold community meeting.
Step # 2 Planning	Prepare brief Community Health Needs Assessment Plan - list goals, objectives, purpose, outcome, roles, community involvement, etc. Hold Community Kick-off meeting.
Step # 3 Secondary Research	Collect & Report Community Health Published Facts. Gather data health practice data from published secondary research sources i.e. census, county health records, behavioral risk factors surveillance, etc.
0, ",	
Step # 4a Primary Research	Conduct Community Roundtable (Qualitative Research). Review Secondary Research (Step3) with Community Stakeholders. Gather current opinions and identify health needs.
04 " 41	
Step # 4b Primary Research <optional></optional>	Collect Community Opinions. (Quantitative Research). Gather current opinions (Valid sample size) regarding community health needs and healthcare practices. If appropriate, conduct Physician Manpower Assessment to determine FTE Physician need by specialty.
Steps # 5 Reporting	Prepare/Present comprehensive Community Health Needs Assessment report (to community leaders) with Recommended Actions to improve health. < Note: Formal report will follow IRS Notice 2011-52 regs >
	VVV Research & Development INC 913 302-7264

Overview of Town Hall Community Priority Setting Process

Each community has a wealth of expertise to be tapped for CHNA development. For this reason, a town hall is the perfect forum to gather community insight and provide an atmosphere to objectively consensus build and prioritize county health issues.

All Town Hall priority-setting and scoring processes involve the input of key stakeholders in attendance. Individuals and organizations attending the Town Halls were critically important to the success of the CHNA. The following list outlines partners invited to Town Hall: local hospital, public health community, mental health community, free clinics, community-based clinics, service providers, local residents, community leaders, opinion leaders, school leaders, business leaders, local government, faith-based organizations and persons (or organizations serving them), people with chronic conditions, uninsured community members, low income residents, and minority groups.

Pottawatomie County's Town Hall was held over lunch on Thursday May 10th, 2012, at the Onaga Community Center. Vince Vandehaar and Amanda Burian facilitated this 1 $\frac{1}{2}$ hour session with twenty nine (29) community attendees. (Note: a detail roster of Town Hall attendees is listed in Section V a.)

The following Town Hall agenda was conducted:

- 1. Welcome & Introductions
- 2. Review purpose for the CHNA Town Hall and roles in the process
- 3. Present / Review of historical County Health Indicators (10 TABS)
- 4. Facilitate Town Hall participant discussion of data (probe health strengths / concerns). Reflect on size and seriousness of any health concerns sited and discuss current community health strengths.
- Engage Town Hall participants to rank health needs (using 4 dots to cast votes on priority issues). Tally & rank top community health concerns cited.
- 6. Close meeting by reflecting on the health needs / community voting results. Inform participants on "next steps".

At the end of each Town Hall session, VVV encouraged all community members to continue to contribute ideas to both hospital and health department leaders via email or personal conversations.

< NOTE: To review detail Town Hall discussion content, please turn to Section V for detail notes of session and activity card content reporting of open end comments.>



Community Health Needs Assessment (CHNA) Town Hall Discussion Agenda

- . Opening / Introductions (10 mins)
- II. Review CHNA Purpose & Process (10 mins)
- Review Current County "Health Status" –Secondary Data by 10 TAB Categories (25 mins)
- Collect Community Health Perspectives , Ask your opinion. (20 mins)
- v. Community Health Voting Activity: Determine MOST Important Health areas (20 mins)
- vi. Close / Next Steps (5 mins)

VVV Marketing & Development INC. Oct 2011



Town Hall Participation (You)

- ALL attendees welcome to share.
 - Parking Lot
- There are no right or wrong answers.
- Only one person speaks at a time.
- Please give truthful responses.
- Have a little fun along the way.

I. Introductions: a conversation with the community. Community members and organizations invited to CHMA Town Half

Consumers: Uninsured/underinsured people, Members of at-risk populations, Parents, caregivers and other consumers of health care in the community, and Consumer advocates.

Community leaders and groups: The hospital organization's board members, Local clergy and congregational leaders, Presidents or chairs of civic or service clubs — Chamber of Commerce, veterans' organizations, Lions, Rotary, etc., Representatives from businesses — owners/CEO's of large businesses (local or large corporations with local branches.).Business people & merchants (e.g., who self tobacco, discolon, or other drugi), Representatives from organized labor, Political, appointed and elected officials, Foundations, United Way organizations. And other "community leaders."

Public and other organizations: Public health officials, Directors or staff of health and human service organizations, City/Community planners and development officials, Individuals with business and economic development experience, Welfare and social service agency staff, Jousting advocates - administrators of housing programs: homeless shelters, low-income-family housing and senior housing, Education officials and staff -school superintendent, principals and teachers, Public safety officials, Staff from state and area agencies on aging, Law enforcement agencies - Chiefs of police, Local colleges and universities, Coalitions working on health or other issues.

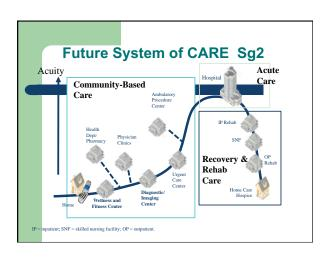
Other providers: Physicians, Leaders in other not-for-profit health care organizations, such as hospitals, clinics, nursing homes and home-based and community-based services, Leaders from Catholic Charities and other faith-based service providers, Mental health providers, Oral health providers, Health insurers, Parish and congregational nursing programs, Other health professionals

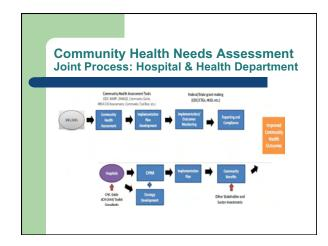
II. Purpose: Why conduct Community Health Needs Assessment?

- To determine health-related trends and issues of the community.
- To understand/evaluate health delivery programs in place.
- To develop strategies to address unmet health needs.
- To meet Federal requirements both local hospital & Health Department.

II. Review CHNA Definition

- A Community Health Needs Assessment (CHNA) is a systematic collection, assembly, analysis, and dissemination of information about the health of the community. <NOTE: Some the data has already been collected (published) by local, state and federal public health organizations. Some data will be collected today.>
- CHNA's role is to identify <u>factors</u> that affect the health of a population and <u>determine the</u> <u>availability of resources</u> to adequately address those factors.





II. Required Written Report IRS 990 Documentation

- a description of the community served
- a description of the CHNA process
- the identity of any and all organizations & third parties which collaborated to assist with the CHNA:
- a <u>description of how</u> the organization considered the input of persons representing the community (e.g., through meetings, focus groups, interviews, etc.), who those persons are, and their qualifications:
- a <u>prioritized description of all of the community needs</u> identified by the CHNA and
- a description of the existing health care facilities and other resources within the community available to meet the needs identified through the CHNA.

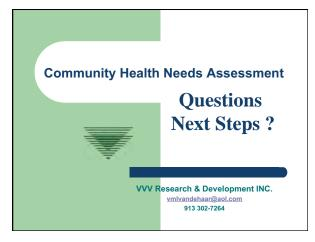
III. Review Current County "Health Status" —
Secondary Data by 10 TAB Categories plus KS State Rankings

TAB 1. Demographic Profile
TAB 2. Economic/Business Profile
TAB 3. Educational Profile
TAB 4. Maternal and Infant Health Profile
TAB 5. Hospitalization / Providers Profile
TAB 6. Behavioral Health Profile
TAB 7. Risk Indicators & Factors
TAB 8. Uninsured Profile
TAB 9. Mortality Profile
TAB 10. Preventative Quality Measures

IV. Collect Community Health Perspectives Ask your opinion. Your thoughts?

- □ Today: What are the strengths of our community that contribute to health
- Today: Are there healthcare services in your community / neighborhood that you feel need to be improved and / or changed?
- Tomorrow: What is occurring or might occur that affects the health of our community?



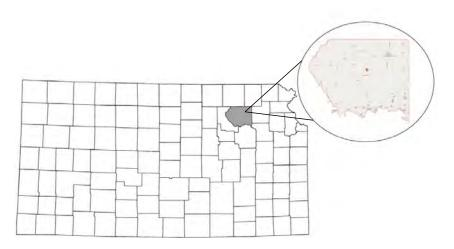


II Methodology

d. Community Profile (Demographic/Economics) A description of community served

Pottawatomie County Community Profile

Demographics



The population of Pottawatomie County was estimated to be 21,604 citizens in 2010, and had a 18.6% change in population from 2000–2010.¹ The county covers 828 square miles and this area includes the Charles E. Grazmatcher Municipal Airport, Columbian Theatre, Pottawatomie Wabunsee Regional Library, Oz Museum, Rock Creek Valley Historical Society Museum, and the Wamengo Historical Museum.² The county has an overall population density of 14 persons per square mile, compared to the State average of 25.7 persons per square mile. The county is located in eastern Kansas and construction, educational services, agriculture, forestry, fishing, hunting, public administration, utilities, repair and maintenance are the most common industries in its economy.³ The county was founded in 1886 and the county seat is Westemoreland.⁴

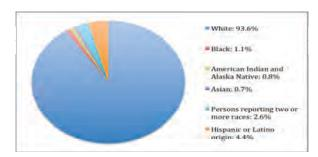
¹ http://quickfacts.census.gov/qfd/states/20/20149.html

http://skyways.lib.ks.us/counties/PT/

³ http://www.city-data.com/county/Pottawatomie_County-KS.html

⁴ http://skyways.lib.ks.us/counties/PT/

Population by Race



The major highway transportation access to Pottawatomie County is Kansas Highway 99 and Kansas Highway 63 which run north and south, Kansas Highway 16 which runs east and west, and Kansas Highway 13 which runs from the south east corner of the county to its center.

Homeownership in Pottawatomie County is better than other counties in the state. Median price of an owner-occupied home in Pottawatomie County is \$138,600, higher that the state median value of \$122,600. Pottawatomie County has a homeownership rate of 81%, higher than the state average (69.4%).

Employment in Pottawatomie County resulted in a median household income of \$52,861 in 2010 versus the state median household income of \$47,888.⁵ In June of 2011, average weekly wages in Pottawatomie County were reported at \$644 with average state weekly wage at \$754.⁶

The percentage of unemployed workers in the civilian labor force in Pottawatomie County is 5% compared to the state average unemployment rate of 5.42% as of May 2011.⁷

⁵ http://www.bls.gov/ro7/qcewks.pdf

⁶ http://www.ers.usda.gov/Data/Unemployment/RDList2.asp?ST=KS

⁷ http://unemployment-rates-county.findthedata.org/l/87865/Pottawatomie-County-KS

	Detail Demographic Profile Pottawatomie County KS											
				Population:			Household	ds		Per Capita		
SA	ZIP	NAME	County	Yr2011	Yr2016	Chg	Yr2011	Yr2016	Avg Size	Income 11		
D	66540	SOLDIER	JACK	532	539	1.3%	206	208	2.58	\$20,316		
D	66422	EMMETT	POTT	472	483	2.3%	162	164	2.91	\$19,188		
D	66432	HAVENSVILLE	POTT	399	408	2.3%	155	160	2.57	\$19,404		
D	66521	ONAGA	POTT	1578	1642	4.1%	627	652	2.46	\$18,481		
Р	66407	BELVUE	POTT	283	292	3.2%	98	99	2.89	\$18,900		
Р	66426	FOSTORIA	POTT	10	10	0.0%	3	3	3.33	\$16,154		
Р	66520	OLSBURG	POTT	643	658	2.3%	262	269	2.45	\$22,107		
Р	66535	SAINT GEORGE	POTT	2478	2648	6.9%	940	1010	2.33	\$20,825		
Р	66536	SAINT MARYS	POTT	3996	4520	13.1%	1159	1294	3.35	\$15,974		
Р	66547	WAMEGO	POTT	7362	7817	6.2%	2812	3007	2.59	\$20,580		
Р	66549	WESTMORELA	POTT	1586	1603	1.1%	614	621	2.47	\$19,299		
S	66416	CIRCLEVILLE	JACK	454	460	1.3%	174	176	2.61	\$19,832		
S	66436	HOLTON	JACK	5987	6258	4.5%	2450	2573	2.4	\$20,631		
S	66509	MAYETTA	JACK	2495	2494	0.0%	935	943	2.66	\$22,257		
S	66427	FRANKFORT	MAR	1281	1238	-3.4%	514	498	2.41	\$19,243		
s	66544	VERMILLION	MAR	431	441	2.3%	191	198	2.25	\$22,007		
S	66415	CENTRALIA	NEM	847	843	-0.5%	331	331	2.46	\$16,075		
S	66417	CORNING	NEM	493	477	-3.2%	186	183	2.65	\$18,011		
Totals Pottawatomie County Only			18,807	20,081	6.8%	6,832	7,279	2.6	\$19,091			
	Totals CHCS Prim	ary Service Area	zips	31,327	32,831	4.8%	11,819	12,389	2.6	\$19,405		

				Population 2	2011:					Females
SA	ZIP	NAME	County	Yr2011	POP65p	%	GenX	MALES	FEMALES	Age20_35
D	66540	SOLDIER	JACK	532	78	14.7%	105	276	256	49
D	66422	EMMETT	POTT	472	49	10.4%	110	240	232	-
D	66432	HAVENSVILLE	POTT	399	73	18.3%	77	212	187	27
D	66521	ONAGA	POTT	1578	307	19.5%	336	793	785	146
Ρ	66407	BELVUE	POTT	283	28	9.9%	66	144	139	24
Ρ	66426	FOSTORIA	POTT	10	0	0.0%	2	6	4	0
Ρ	66520	OLSBURG	POTT	643	94	14.6%	138	333	310	62
Р	66535	SAINT GEORGE	POTT	2478	175	7.0%	1446	1267	1211	576
Р	66536	SAINT MARYS	POTT	3996	484	12.1%	1026	1966	2030	398
Р	66547	WAMEGO	POTT	7362	937	12.7%	1971	3603	3759	950
Р	66549	WESTMORELA	POTT	1586	278	17.5%	320	786	800	155
S	66416	CIRCLEVILLE	JACK	454	67	14.8%	87	236	218	41
S	66436	HOLTON	JACK	5987	1114	18.6%	1296	2917	3070	654
S	66509	MAYETTA	JACK	2495	320	12.8%	541	1277	1218	248
S	66427	FRANKFORT	MAR	1281	316	24.7%	257	639	642	119
S	66544	VERMILLION	MAR	431	89	20.6%	93	224	207	37
S	66415	CENTRALIA	NEM	847	161	19.0%	187	447	400	83
s	66417	CORNING	NEM	493	78	15.8%	104	267	226	41
	Totals Pottawa	tomie County O	nly	18,807	2,425	12.9%	5,492	9,350	9,457	2,378
	Totals CHCS Prim	ary Service Area	zips	31,327	4,648	14.8%	8,162	15,633	15,694	3,650

Detail Demographic Profile Pottawatomie County KS

				Population 2	2011:				Hholds	# \$50K+
SA	ZIP	NAME	County	White	Black	Asian	Amer IN	Hisp	Yr2011	Income
D	66540	SOLDIER	JACK	479	2	1	34	9	206	90
D	66422	EMMETT	POTT	417	3	0	34	24	162	70
D	66432	HAVENSVILLE	POTT	382	0	2	2	15	155	63
D	66521	ONAGA	POTT	1523	3	9	6	51	627	202
Р	66407	BELVUE	POTT	269	2	0	3	14	98	41
Р	66426	FOSTORIA	POTT	10	0	0	0	0	3	1
Р	66520	OLSBURG	POTT	621	1	0	5	18	262	121
Р	66535	SAINT GEORGE	POTT	2099	120	111	13	149	940	6285
Р	66536	SAINT MARYS	POTT	3658	37	21	63	337	1159	488
Р	66547	WAMEGO	POTT	6964	52	34	47	271	2812	1252
Р	66549	WESTMORELA	POTT	1533	8	2	11	32	614	223
S	66416	CIRCLEVILLE	JACK	419	2	1	19	7	174	76
S	66436	HOLTON	JACK	5508	44	31	175	196	2450	933
S	66509	MAYETTA	JACK	1970	11	1	394	92	935	469
S	66427	FRANKFORT	MAR	1256	5	1	1	19	514	171
S	66544	VERMILLION	MAR	420	1	0	1	6	191	71
S	66415	CENTRALIA	NEM	815	6	4	5	13	331	83
S	66417	CORNING	NEM	479	1	0	3	2	186	69
Totals Pottawatomie County Only			17,476	226	179	184	911	6,832	8,746	
	Totals CHCS Prim	ary Service Area	a zips	28,822	298	218	816	1,255	11,819	10,708

Source: ERSA Demographics

III. Community Health Status

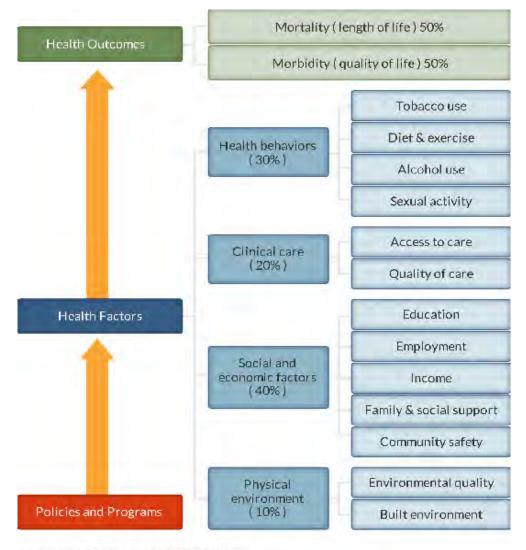
[VVV Research & Development INC]

III. Community Health Status

a. Historical Health Statistics

<u>Health Status Profile – Pottawatomie County KS</u>

This section of the CHNA reviews published quantitative community health indicators and results of our recent CHNA Town Hall. To produce this profile, VVV Research & Development staff analyzed data from multiple sources. This analysis focuses on a set of published health indicators organized by ten areas of focus (10 TABS), results from the 2012 County Health Rankings and conversations from Town Hall primary research. (Note: The Robert Wood Johnson Foundation collaborates with the University of Wisconsin Population Health Institute to release annual *County Health Rankings*. As seen below in model, these rankings are based on a number of health factors.)



County Health Rankings model ©2012 UWPHI

2012 State Health Rankings for Pottawatomie, Kansas

#	KS Rank of 105 counties	Definitions	Pottawatomie County	Trend	CAH KS 10
1	Physical Environment	Environmental quality	89		60
2	Health Factors		16		40
2a	Clinical Care	Access to care / Quality of Care	21		57
2b	Social & Economic	Education, Employment, Income, Family/Social support, Community Safety	12		36
3	Health Outcomes	Juicey	6		43
3a	Health Behaviors	Tobacco Use, Diet/Exercise, Alcohol Use, Sexual Activity	30		44
3b	Morbidity	Quality of life	15		44
3c	Mortality	Length of life	9		38
http	://www.countyhealthranking	gs.org			

One of the IRS CHNA requirements is to understand community health strengths and weaknesses. Below is a table documenting Town Hall healthcare areas of strength and weakness relating to availability, access, and/or quality.

Pottawatomie Co KS (N = 29)							
Town Hall Strengths Cited	Town Hall Weaknesses Cited						
Access to fitness centers	Expand availability of assisted living						
Close knit communities that care about one another (help with transportation)	Infant immunization						
Access to pharmacies	Access to specialist care						
Faith based	Availability for more school screenings and wellness preventive programs						
Great partnerships	Getting marginally disabled back to work						
Affordability	Uninsured and underinsured						
Quality EMS and ER	Resources for repair and replacement of facilities and equipment						
One doctor for every 1236 people	Increased funding for early childhood education and intervention						
Healthy living	Access to healthy foods when eating out						
Low unemployment	Increasing number on food assistance						
Great economy	Underemployment; low wages for the employed						
Schools interested in health	Child care facilities for working moms						
Home health program	Economic impact of health						
Great access	Increase services to keep the elderly living at home as long as possible						
Very forward thinking Board of Directors	Suicide rates						
Self assessment - 90% of people felt they were in good health	Level of free care						
Creatively solve any issues that come up	Low birth weight babies						
People over 65 are well enough to be living in homes alone	Moms that smoke						
Nursing care	More counseling and education for obese & for mental health						
Good mix of young/old in population	Obesity						
Rated 21 out of 100 for clinical care	Wellness Educational programs						

Secondary Research

When considering the state of community health, it's important to review published health data by topic area. Below is a summary of key TABS of information collected:

Tab 1 & 2 Demographics/Economics

#	Population History - Vital Statistics	% Change 2006-2010	YR 2006	YR 2007	YR 2008	YR 2009	YR 2010
1	Pottawatomie County Population	12.4%	19,220	19,396	19,695	19,994	21,604
#	People QuickFacts	Pottawatomie	Trend	KS	CAH KS 10		
1	Population, 2010	21,604		2,853,118	6,710		
2	Population, percent change, 2000 to 2010	18.6%		6.1%	-5.8%		
3	Population, 2000	18,209		2,688,418	6,682		
4	Persons under 5 years, percent, 2010	8.5%		7.2%	5.9%		
5	Persons under 18 years, percent, 2010	29.7%		25.5%	22.7%		
6	Persons 65 years and over, percent, 2010	12.3%		13.2%	19.8%		
7	Female, percent, 2010	50.4%		50.4%	49.2%		

#	HealthMatters.com Categories	Pott Co	Trend	State of KS	CAH KS 10
1	Ratio of Children to Adults (% children to adults)	35.8			29.2
2	Ratio of Elderly Persons to Adults (% elderly to adults)	19.5			31.5
3	Ratio of Elderly Persons and Children to Adults (% elderly / children to adults)	55.3			60.7
4	Voter Turnout (%)	69.6		72.3	71.3
#	HealthMatters.com Categories	Pottawatomie	Trend	State of KS	CAH KS 10
5	People Living Below Poverty Level (%)	7.1		12.2	10.3
6	People Living 200% Above Poverty Level (%)	71.5		69.3	65.7
7	People 65+ Living Below Poverty Level (%)	8%		8	6.5
8	People 65+ Living Alone (%)	31.7		29.6	27.7
9	Language other than English spoken at home, pct age 5+, 2005-2009			9.90%	

Source U.S. Census Bureau: State and County QuickFacts. Data derived from Population Estimates, American Community Survey, Census of Population and Housing, Small Area Income and Poverty Estimates, State and County Housing Unit Estimates, County Business Patterns, Nonemployer Statistics, Economic Census, Survey of Business Owners, Building Permits, Consolidated Federal Funds Report

#	People QuickFacts	Pottawatomie	Trend	State of KS	CAH KS 10
1	Households, 2005-2009	7,608		1,093,694	2,578
2	Persons per household, 2005-2009	2.52		2.46	2.2
	Per capita money income in past 12				
3	months (2009 dollars) 2005-2009	\$25,576		\$25,522	\$20,856
4	Median household income, 2009	\$54,949		\$47,709	\$41,865

	Business QuickFacts	Pottawatomie	Trend	State of KS	CAH KS10
1	Private nonfarm establishments, 2009	564		746,981	217
2	Private nonfarm employment, 2009	7,612		11,462,631	2,074
3	Private nonfarm employment, percent change 2000-2009	29.10%		1.60%	4%
4	Nonemployer establishments, 2009	1356		173,946	493
5	Total number of firms, 2007	2463		237,040	876
6	Households with Public Assistance (%)	1.9		2.3	
7	Homeownership (%)	74.7		62.6	
	Indicator http://www.countyhealthrankings.org	Pottawatomie	Trend	KS	CAH KS10
1	Children in poverty	12%		18%	17%
2	Fast food restaurants	39%		48%	42%
2	Unemployment	5.30%		7.00%	4.6%
3	Violent crime rate	236		421	226
#	HealthMatters.com Categories	Pottawatomie	Trend	State of KS	CAH KS10
1	Average Monthly WIC Caseload (per 1,000 pop)	17.4		2.7	24.6
2	Rate of Violent Crime (per 1,000 population)	2.4			1.7
3	Households without a Vehicle (%)	2.3		5.1	3.9
5	Families Living Below Poverty Level (%)	5.3		2.3	6.2

Tab 3 Public Schools Health Delivery Profile. Currently school districts are providing on site primary health screenings and basic care.

#	Indicators	Onaga Schools			
1	Total # Public School Nurses	1			
2	School Nurse is part of the IEP team	No			
3	School Wellness Plan (Active)	No			
4	VISION: # Screened / Referred to Prof / Seen by Professional	170/11/6			
5	HEARING: # Screened / Referred to Prof / Seen by Professional	107/5/3			
6	ORAL HEALTH: # Screened / Referred to Prof / Seen by Professional	156/7/na			
7	SCOLIOSIS: # Screened / Referred to Prof / Seen by Professional	0			
8	# of Students served with no identified chronic health concerns	304			
9	School has a suicide prevention program	Yes			
10	Compliance on required vaccinations (%)	321 compliant, 9 are religiously exempt.			
	Indicator http://www.countyhealthrankings.org	Pott Co	Trend	KS	CAH KS10
1	High school graduation	92%		80%	91%
2	Some college	70%		66%	59%
		F	r		
#	Healthmatters.com Categories	Pott Co	Trend	State of KS	CAH KS10
1	Student-to-Teacher Ratio (% Student / Teacher)	12.3		13.7	11.3
2	Students Eligible for the Free Lunch Program (%)	19.5			26.5
3	Poverty Status by School Enrollment (%)	6.7			7.5

TAB 4 Maternal and Infant Health Profile. Tracking maternal & infant care patterns are vital in understanding the foundation of family health.

#	Vital Statistics: Maternal and Infant Health Profile	Pottawatomie	Trend	State of KS	CAH KS10
1	Total Live Births, 2006	334		40,896	809
2	Total Live Births, 2007	356		41,951	879
3	Total Live Births, 2008	340		41,815	829
4	Total Live Births, 2009	350		41,388	876
5	Total Live Births, 2010	382		40,439	894
6	Total Live Births, 2006-2010 - Five year Rate (%)	17.6%		14.70%	11.6%
7	Low Weight Births (under 2,500 grams / 5 lb. 8 oz.)	22		9,961	127
8	Percent Premature (<37 weeks)	8.9%		8.8%	8.14%
10	Births with Prenatal Care in First 3 Months	293		29552	686
11	Percentage of Mothers Who Initiate Breastfeeding	86.4%		77.2%	81.0%
12	Mothers Who Smoke Any Time During Pregnancy	36		5919	130
13	Percentage of Mothers who Smoke Any Time During				
13	Pregnancy	9.50%		15%	18.2%

#	HealthMatters.com Categories	Pottawatomie	Trend	State of KS	CAH KS10
1	Births Occurring to Teens per 1,000 Pop	6.3			8.9
2	Percent of WIC Mothers Breastfeeding Exclusively (%)	18.9			15.6
3	Percent of Births with Low Birth Weight (%)	5.5			8.1
4	Percent of Births with Inadequate Birth Spacing (%)	15.5			13.4
5	Percent of Births Where Prenatal Care began in First Trimester (%)	76.4			76.4

TAB 5 Hospitalization/Provider Profile Understanding provider access and disease patterns are fundamental in healthcare delivery. Listed below are several vital county statistics.

#	Kanaga Haspital Assas BO101		CHCS (d	only)	
#	Kansas Hospital Assoc PO101	FFY2009	FFY2010	FFY2011	Trend
1	Total Discharges	881	845	754	
2	Total IP Discharges-Age 0-17	27	28	41	
3	Total IP Discharges-Age 18-29	36	27	27	
4	Total IP Discharges-Age 30-44	111	114	102	
5	Total IP Discharges-Age 45-64	91	106	93	
6	Total IP Discharges-Age 65+	358	324	308	
7	Psychiatric	4	3	5	
8	Obstetric	147	139	107	
9	Newborn	107	104	71	
10	Surgical %	12.4%	6.6%	8.4%	

#	HealthMatters.com Categories	Pottawatomie	Trend	State of KS	CAH KS10
1	Injury Hospital Admission Rate (per 100,000 pop)	843.9			920.8
2	Heart Disease Hospital Admission Rate (per 100,000 Pop)	343.8			388.3
3	Congestive Heart Failure Hospital Admission Rate (per 100,000 Pop)	299			292.8
4	Chronic Obstructive Pulmonary Disease (COPD) Hospital Admission Rate (per 100,00)	144.9			269.6
5	Bacterial Pneumonia Hospital Admission Rate (per 100,000)	424.3			674.7
	countyhealthrankings.org	Pott Co	Trend	State of KS	CAH KS10
1	Preventable hospital stays	78		70	115
2	Primary care physicians per 1	1236		857	1,176

TAB 6 Social & Rehab Services Profile. Behavioral health and rehabilitation care provide another important indicator of community health status. Below is a summary of the previous 3 years assistance:

	Pottaw	Pottawatomie							
Source: Kansas Dept of	Person	s Served		Annual Ser	vice Dollars				
Social & Rehab Services	FY 2009	FY 2010	FY 2011	FY 2009	FY 2010	FY 2011			
Managed Behavioral Health Services									
Substance Abuse (PIHP)	18	17	19	\$26,866	\$30,227	\$ 35,310			
Mental Health (PAHP)	219	245	264	\$323,836	\$257,964	\$ 293,932			
Home and Community Based Services									
Physical Disability	69	59	57	\$551,653	\$598,080	\$548,851			
Traumatic Brain Injury	3	6	4	\$68,574	\$90,782	\$113,522			
Developmental Disability	13	208	16	\$243,624	\$250,344	\$331,922			
Autism	0	0	0	0	\$0	\$0			
Major Services (Average per Month)									
Temporary Assistance for Families	74	94	158	\$95,117	\$131,835	\$196,752			
TANF Employment Services	25	27	47	\$12,570	\$14,348	\$21,128			
Child Care Assistance	37	46	46	\$106,751	\$154,868	\$125,229			
Food Assistance	854	1,089	1,234	\$945,564	\$1,428,373	\$1,674,320			

TAB 7 Health Risk Profiles. Knowing community health risk factors and disease patterns can aid in the understanding "next steps" to improve health. Being overweight/obese; smoking, drinking in excess, not exercising etc can lead to poor health.

	http://www.countyhealthrankings.org	Pottawatomie	Trend	State of KS	CAH KS10
1	Adult obesity	31%	Trend	30%	32%
2	Adult smoking	19%		18%	18%
3	Excessive drinking	13%		15%	12%
1	Inadequate social support	15%		16%	14%
4	Physical inactivity	25%		24%	27%
2	Poor mental health days	2.8		2.8	2.8
3	Poor physical health days	2.3		3.0	2.7
#	HealthMatters.com Categories	Pottawatomie	Trend	State of KS	CAH KS10
1	Sexually Transmitted Disease Rate (per 10,000 Pop)	0.7			2.2
2	Increased Lead Risk in Housing Rate (%)	33.0			44.8
9	Age-Adjusted Years of Potential Life Lost - Cancer (Yrs p/ 100,000 Pop)	1298			1476.6
12	Age-Adjusted Years of Potential Life Lost - Diabetes	119.4			161.5
13	Age-Adjusted Years of Potential Life Lost - Heart Disease (Yrs p/ 100,000 Pop)	1009.6			1105.9

TAB 8 Uninsured Profiles. Based on synthetic estimations, the number of insured is documented below. Also, the amount of charity care (last 3 years of free care) from area providers is trended below.

	Indicator http://www.countyhealthrankings.org	Pottawatomie	Trend	KS	CAH KS10
1	Uninsured	12%		15%	17%
#	Charity Care by Individual Facility	YR10	YR11	YR12	Trend
1	Local Hospital Charity Care	\$261,510	\$182,500	\$251,599	

TAB 9 Mortality Profile. The leading causes of county deaths are listed below. Areas of higher than expected are so noted.

#	Causes of Death by County of Residence, KS 2010			
	Selected Causes of Death (ICD-10)	Pottawatomie Trer		State of KS
	TOTAL	146		24,428
1	Major Cardio-vascular Disease	50		7,504
2	Disease of Heart	40		5,404
3	All Malignant Neoplasms	34		5,359
4	Ischemic Heart Disease	25		3,169
5	All Other Causes	14		3,961
6	Other Heart Diseases	14		2,070
7	Chronic Lower Respiratory Diseases	10		1,581
8	Malignant Neoplasms of Digestive Organs	10		1,290
9	Cerebrovascular Diseases	8		1,367
10	Malignant Neoplasms of Respiratory and Intrathoracic Organs	8		1,539

#	HealthMatters.com Categories	Pottawatomie	Trend	State of KS	CAH KS10
1	Age-adjusted Alzheimer's Disease Mortality Rate per 100,000 population	8.7		28.6	27.9
2	Age-adjusted Atherosclerosis Mortality Rate per 100,000 population	9.7		13.7	8.2
3	Age-adjusted Cancer Mortality Rate per 100,000 population	164.7		187.8	168.7
4	Age-adjusted Cerebrovascular Disease Mortality Rate per 100,000 population	67.9		47.9	44.8
5	Age-adjusted Chronic Lower Respiratory Disease Mortality Rate per 100,000 population	41.6		55.4	50.8
6	Age-adjusted Diabetes Mortality Rate per 100,000 population	27.2		23	31.7
7	Age-adjusted Heart Disease Mortality Rate per 100,000 population	184.4		189.4	183.5
8	Age-adjusted Suicide Mortality Rate per 100,000 population	16.6		14.3	28.5
9	Age-adjusted Mortality Rate per 100,000 population	715.2		856.1	779.1
10	Age-adjusted Nephritis, Nephrotic Syndrome, Nephrosis Mortality Rate per 100,000 population	10.5		20.4	24.1
12	Age-adjusted Traffic Injury Mortality Rate per 100,000 population	16.4			35.3
13	Age-adjusted Unintentional Injuries Mortality Rate per 100,000 population	42.9		47.2	65.2

TAB 10 Preventive Health Profile. The following table reflects future health of county. This information also is an indicator of community awareness of preventative measures.

	Indicator http://www.countyhealthrankings.org	Pottawatomie	Trend	KS	CAH KS10
1	Diabetic screening	87%		85%	82%
2	Limited access to healthy foods	7%		7%	10%
3	Mammography screening	64%		67%	63%
4	Poor or fair health (Self Assess)	10%		13%	11%
#	HealthMatters.com Categories	Pottawatomie	Trend	State of KS	CAH KS10
1	Percent of Infants Fully Immunized at 24 Months (%)	79.5			82.2
2	Percentage of Adults Ages 18 Years and Older Who Received A Flu Shot During the Past 12 Months (%)	38.6		41.9	37.0
3	Percentage of Adults Participating in Recommended Level of Physical Activity (%)	49.7		48.5	47.9

Primary Research Findings

Pottawatomie County also conducted primary research during the spring of 2012. Following are key questions revealing public feelings toward health delivery satisfaction, need for further education/focus and areas needing additional education and/or attention.

Community Healthcare Needs Assessment 2012								
In general, how would you rate the overall quality of the healthcare delivered to your community?								
Answer Options	Top 2 Boxes %	Very Good	Good	Fair	Poor	Very Poor	N	
Pottawatomie KS N=244	85.3%	34.1%	51.3%	11.2%	2.6%	0.0%	236	
CHNA KS2012 (6) N=1984 80.2% 30.4% 49.8% 15.9% 3.2% 0.4% 1866								

Community Healthca	re Needs	Assess	sment 2012							
	Р	oor / Very	Poor %							
How satisfied are you with each of the following?	CHNA KS N=1984	Dist N=52	Pottawatomie Co N=244	Very Good	Good	Fair	Poor	Very Poor	N/A	Reply
k) Mental Health Services	23.4%	20.0%	27.8%	21	47	28	21	16	80	236
g) Family Planning Services	11.0%	14.3%	19.6%	13	45	24	11	9	108	240
b) Child Care	12.5%	25.0%	19.4%	21	57	38	19	9	72	242
I) Nursing Home	12.2%	30.0%	18.7%	38	74	27	14	18	40	241
q) School Nurse	6.7%	27.6%	15.3%	22	65	24	8	12	79	235
d) Dentists	16.8%	28.1%	14.5%	38	69	35	16	8	50	245
c) Chiropractor	3.9%	24.0%	13.0%	36	59	32	11	8	71	242
r) Specialist Physician care	9.1%	4.8%	11.7%	37	63	44	8	11	45	236
i) Hospice	6.6%	7.1%	11.6%	30	61	23	11	4	82	238
j) Inpatient Services	5.4%	2.3%	7.7%	50	77	28	7	6	41	241
f) Eye Doctor / Optometrist	6.4%	4.9%	7.5%	54	83	35	11	3	33	241
e) Emergency Room	7.9%	4.3%	6.3%	61	90	26	8	4	31	247
n) Pharmacy	2.1%	4.3%	6.3%	93	82	17	9	4	15	244
m) Outpatient Services	3.9%	2.0%	6.3%	58	94	28	7	5	24	242
h) Home Health	8.3%	2.8%	5.8%	40	86	21	6	3	62	244
p) Public Health Department	4.6%	3.0%	5.6%	36	84	31	4	5	50	239
a) Ambulance Service	4.0%	2.7%	5.3%	56	86	18	7	2	50	219
o) Primary Care	4.9%	0.0%	4.5%	73	98	21	5	4	15	238

Community Healthcare N	leeds Asse	ssment 2	012					
	N	lajor Prol	blem %					
How much of a problem are the following causes of diseases or disability in your community?	CHNA KS N=1984	Dist N=52	Pottawatomie Co N=244	Not a Proble m	Somewha t of a Problem	Major Proble m	Don't Kno W	Valid N
g) Obesity	58.5%	59.2 %	55.3%	8	77	105	23	213
c) Drugs / Alcohol	57.0%	62.5 %	49.4%	8	82	88	36	214
b) Diabetes	53.1%	60.4 %	48.3%	9	81	84	39	213
a) Cancer	58.3%	60.4 %	45.1%	11	85	79	37	212
d) Heart Disease	45.7%	47.6 %	43.5%	9	87	74	42	212
f) Mental Disorders	24.0%	27.3	23.9%	14	88	32	76	210
k) Stroke	22.5%	17.1	23.6%	13	100	35	62	210
i) Respiratory Disease	22.3%	13.2	20.6%	13	110	32	58	213
h) Pneumonia / Flu	15.4%	12.2	12.8%	23	113	20	51	207
m) Trauma	14.3%	10.3 %	12.4%	24	75	14	93	206
Suicide Sexually Transmitted	15.5%	3.6% 11.1	12.1%	39	63	14	95	211
Dis	13.8%	%	9.8%	32	42	8	128	210
e) HIV / AIDS	3.5%	0.0%	4.4%	63	24	4	120	211

Community Healthcare	Community Healthcare Needs Assessment 2012									
How well do you feel our local	Po	Poor / Very Poor %								
health care providers are doing in addressing the health needs of the following age groups?	CHNA KS N=1984	Dist N=52	Pottawatomie Co N=244	Very Good	Good	Fair	Poor	Very Poor	N/A	Reply
Infants	7.2%	0.0%	7.9%	43	74	23	8	4	47	152
Age 1 - 12	5.6%	2.2%	7.7%	49	82	25	9	4	38	169
Age 13 -17	5.8%	4.7%	7.7%	45	86	24	10	3	35	168
Age 18 - 44	5.6%	4.3%	7.3%	41	97	27	9	4	29	178
Age 45 - 64	5.8%	4.3%	5.9%	47	97	32	6	5	21	187
Age 65 - 84	7.8%	7.8% 2.3% 6.3%		54	87	37	5	7	21	190
Over 85	9.2%	5.0%	9.1%	53	74	32	9	7	30	175

Community Health	ncare N	eeds A	Assess	sment	2012	
In your opinion, what areas need additional education or attention in our community? (Check all that apply)	KS CHNA NORM N=1984	%	Dist N=52	%	Pott CO N=244	%
I) Obesity	1090	8.4%	36	9.3%	127	8.7%
p) Preventative Healthcare	745	5.7%	19	4.9%	96	6.5%
x) Wellness Education	666	5.1%	25	6.5%	91	6.2%
k) Nutrition	705	5.4%	23	6.0%	90	6.1%
b) Aging (Dementia)	801	6.2%	25	6.5%	89	6.1%
c) Alcohol	842	6.5%	25	6.5%	84	5.7%
t) Tobacco Use	652	5.0%	21	5.4%	79	5.4%
u) Uninsured	636	4.9%	18	4.7%	69	4.7%
a) Abuse / Violence	674	5.2%	17	4.4%	66	4.5%
e) Child Care	495	3.8%	21	5.4%	65	4.4%
i) Mental Illness	558	4.3%	17	4.4%	61	4.2%
n) Pain Management	512	4.0%	20	5.2%	60	4.1%
f) Chronic Diseases	442	3.4%	11	2.8%	55	3.7%
g) Family Planning / Birth Control	450	3.5%	15	3.9%	53	3.6%
o) Poverty	474	3.7%	14	3.6%	52	3.5%
d) Alternative Medicine	398	3.1%	9	2.3%	51	3.5%
s) Teen Pregnancy	701	5.4%	13	3.4%	47	3.2%
v) Vaccinations	264	2.0%	13	3.4%	44	3.0%
j) Neglect	399	3.1%	12	3.1%	43	2.9%
w) Water Quality	379	2.9%	8	2.1%	39	2.7%
r) Suicide	483	3.7%	10	2.6%	35	2.4%
q) Sexually Transmitted Diseases	314	2.4%	9	2.3%	32	2.2%
h) Lead Exposure	117	0.9%	3	0.8%	18	1.2%
Other (please specify)	99	0.8%	0	0.0%	14	1.0%
m) Ozone	65	0.5%	2	0.5%	7	0.5%
	12961	100.0%	386	100.0%	1467	100.0%

Community Healthcare Needs Assessment 2012								
Compared to a year ago, how would you rate your overall health in general now? KS CHNA NORM N=1984 M Dist N=52 W Yes Pott CO N=244 W Yes								
Much better than a year ago	225	12.6%	5	9.6%	33	15.5%		
About the same	1495	83.6%	43	82.7%	172	80.8%		
Much Worse than a year ago	69	3.9%	4	7.7%	8	3.8%		
Totals	1789	100.0%	52	100.0%	213	100.0%		

Community Health	care No	eeds A	Assess	sment	2012	
Do you follow these health practices?	KS CHNA NORM N=1984	%	Dist N=52	% Yes	Pott CO N=244	% Yes
If over 50, have you had a colonoscopy?	1055	69.6%	28	53.8%	129	72.1%
If male over 50, do you have annual prostate exams?	472	67.3%	12	23.1%	50	66.0%
If female over 40, do you have annual mammograms?	1066	79.1%	30	57.7%	135	75.6%
If female, do you have a pap smear every other year?	1237	71.5%	33	63.5%	156	73.1%
Do you get 2.5 hours a week of moderately intense physical activity?	1569	62.5%	32	61.5%	211	64.9%
Are you?	KS CHNA NORM N=1984	%	Dist N=52	% Yes	Pott CO N=244	% Yes
Eating right	1659	71.8%	26	50.0%	212	64.6%
Using tobacco products	1410	10.9%	4	7.7%	200	11.0%
Exercising	1634	68.4%	32	61.5%	212	68.4%
Excessive Alcohol Consumption	1365	3.2%	1	1.9%	208	4.8%

Community H	ealthcare	Needs	s Asse	essme	ent 2012	
Over the past 2 years, did you or your household receive health care services outside of your county?	KS CHNA NORM N=1984	%	DIST N=52	%	Pottawatomie CO N=244	%
Yes	1095	59.8%	34	65.4%	149	67.7%
No	735	40.2%	18	34.6%	71	32.3%
Total	1830		52		220	
Does our community need any additional healthcare providers?	KS CHNA NORM N=1984	%	DIST N=52	%	Pottawatomie CO N=244	%
Yes	947	62.5%	23	53.5%	80	44.0%
No	567	37.5%	20	46.5%	102	56.0%
Totals	1514		43		82	
Does your household have a provider you use for primary care?	KS CHNA NORM N=1984	%	DIST N=52	%	Pottawatomie CO N=244	%
Yes	1556	88.2%	48	92.3%	197	91.6%
No	208	11.8%	4	7.7%	18	8.4%
Totals	1764		52		170	
Have you had a physical in the past 12 months?	KS CHNA NORM N=1984	%	DIST N=52	%	Pottawatomie CO N=244	%
Yes	1360	76.9%	44	86.3%	161	76.7%
No	409	23.1%	7	13.7%	49	23.3%
Totals	1769		51		210	
In general, how would you best describe your health? (Choose one)	KS CHNA NORM N=1984	%	Pott DIST N=52	%	Pottawatomie CO N=244	%
Very Good	395	21.9%	5	10.0%	44	20.5%
Good	1060	58.9%	36	72.0%	129	60.0%
Fair	295	16.4%	10	20.0%	36	16.7%
Poor	42	2.3%	1	2.0%	5	2.3%
Very Poor	9	0.5%	0	0.0%	1	0.5%
Totals	1801		52		215	

Finally, it is important to review open end comments. Below is a summary of the most popular themes per 3 open end CHNA questions.

CHI	NA Primary Resear	ch - Pottaw	ratomie Cou	inty KS N=	244
Code	Counts by Open Ended Theme	Q3: Over the past 2 years, use HC services outside of AC?	Q4: Are there HC services to be improved and/or changed?	Q7: Does our community need any additional HC providers?	Totals
	Total Comments	222	121	121	464
DENT	Dentist	37	9	9	55
SPEC	Specialist Physician Care	15	6	15	36
DOCS	Physicians		10	16	26
OBG	Obstetrics/Gynecology	18	3	2	23
EYE	Eye Doctor / Optometrist	18	1	1	20
ORTH	Orthopedics	14	4	2	20
PEDS	Pediatrics	9	2	9	20
PRIM	Primary Care	8	2	9	19
OTHR	Other	6	2	7	15
ACC	Access to Care		10	4	14
CHIR	Chiropractor	10	2	1	13
DERM	Dermatology	2	4	7	13
GEN	General Practitioner	8	1	3	12
BH	Mental Health	1	6	3	10
NH	Nursing Home		8	2	10
CARD	Cardiology	6	2	1	9
EMRM	Emergency Room	6	3		9
SUR	Surgery	8	1		9
ALT	Alternative Medicine	1	3	4	8

IV. Inventory of Community Health Resources

[VVV Research & Development INC]

Cat	Services offered in county Yes / No	Hospital	HLTH Dept	Other
Clinic	Primary Care	yes		
11	Al-hairean Cantan			
•	Alzheimer Center			
•	Ambulatory Surgery Centers			
	Arthritis Treatment Center Bariatric/weight control services			
	•	1/00		
	Birthing/LDR/LDRP Room Breast Cancer	yes		
•	Burn Care			
	Cardiac Rehabilitation	yes		yes
	Cardiac Surgery	yes		yes
	Cardiology services	VAC		yes
	Case Management	yes		yes
•	Chaplaincy/pastoral care services	yes		
	Chemotherapy	yes		
	Colonoscopy	yes		
	Crisis Prevention	yes	 	
	CTScanner	yes	 	
	Diagnostic Radioisotope Facility	yes	 	
	Diagnostic/Invasive Catheterization	yes		
	Electron Beam Computed Tomography (EBCT)			
	Enrollment Assistance Services			
	Extracorporeal Shock Wave Lithotripter (ESWL)			
	Fertility Clinic			
	FullField Digital Mammography (FFDM)	yes		
	Genetic Testing/Counseling	,		
	Geriatric Services	yes		
Hosp		, , ,		
	Hemodialysis			
	HIV/AIDSServices		yes	
	Image-Guided Radiation Therapy (IGRT)		-	
	Inpatient Acute Care - Hospital services	yes		
	Intensity-Modulated Radiation Therapy (IMRT) 161	, , ,		
	Intensive Care Unit			
	Intermediate Care Unit	yes		
	Interventional Cardiac Catheterization			
	Isolation room	yes		
•	Kidney	_		
Hosp	Liver	yes		
Hosp	Lung	yes		
•	MagneticResonance Imaging (MRI)	yes		
	Mammograms	yes		
Hosp	Mobile Health Services	yes		
Hosp	Multislice Spiral Computed Tomography (<64 slice CT)	yes		
Hosp	Multislice Spiral Computed Tomography (<64+ slice CT)			
Hosp	Neonatal			
Hosp	Neurological services			yes
Hosp	Obstetrics	yes		
Hosp	Occupational Health Services	yes		
	Oncology Services			yes
Hosp	Orthopedic services	yes		yes
Hosp	Outpatient Surgery	yes		
Hosp	Pain Management	yes		
losp	Palliative Care Program			

	Inventory of Health Services - Pottawat	<mark>omie Cou</mark>	nty KS	
Cat	Services offered in county Yes / No	Hospital	HLTH Dept	Other
Hosp	Pediatric	yes	yes	
Hosp	Physical Rehabilitation	yes		yes
Hosp	Positron Emission Tomography (PET)			
	Positron Emission Tomography/CT (PET/CT)	yes		
Hosp	Psychiatric Services			
Hosp	Radiology, Diagnostic	yes		
	Radiology, Therapeutic			
Hosp	Reproductive Health		yes	
•	Robotic Surgery			
Hosp	Shaped Beam Radiation System 161			
	Single Photon Emission Computerized Tomography (SPECT)			
Hosp	Sleep Center	yes		
Hosp	Social Work Services	yes		yes
	Sports Medicine	yes		yes
•	Stereotactic Radiosurgery			
•	Swing Bed Services	yes	+	
	Transplant Services	yes		
Hosp	Trauma Center		+	
	Ultrasound	voc	+	1/00
Hosp	Women's Health Services	yes	1/05	yes
Hosp	Wound Care	was	yes	
		yes		
SR	Adult Day Care Program	yes		
SR	Assisted Living	yes		yes
SR	Home Health Services	yes		yes
SR	Hospice	yes		yes
SR	LongTerm Care	yes		yes
SR	Nursing Home Services	yes		yes
SR	Retirement Housing	yes		yes
SR	Skilled Nursing Care	yes		yes
ER	Emergency Services	yes		
ER	Urgent Care Center			
ER	Ambulance Services			yes
SERV	Alcoholism-Drug Abuse			
	Blood Donor Center			yes
	Chiropractic Services			yes
	Complementary Medicine Services			,,,,
	Dental Services			yes
	Fitness Center			yes
	Health Education Classes	ves	yes	,,,,
	Health Fair (Annual)	yes	,,,,	yes
	Health Information Center	,,,,,		,,,,
	Health Screenings	yes	yes	
	Meals on Wheels	,,,,	,,,,	yes
	Nutrition Programs	yes	+	yes
	Patient Education Center	yes	+	
	Support Groups		+	VAS
	oupport or oups	yes	1	yes
SERV	Teen Outreach Services			
SERV SERV	Teen Outreach Services Tobacco Treatment/Cessation Program			
SERV SERV SERV	Teen Outreach Services Tobacco Treatment/Cessation Program Transportation to Health Facilities	yes		yes

Physician Manpower - Pottawatomie County KS					
		working in Co	ounty		
	FTE County				
# of FTE Providers	Based	FTE Visting	PA/NP		
Primary Care:					
Family Practice	12.0	0.0	10.0		
Internal Medicine	0.0		0.0		
Obstetrics/Gynecology	1.0		0.0		
Pediatrics	0.0		0.0		
Medicine Specialists:					
Allergy/Immunology	0.0	0.0			
Cardiology	0.0	1.0			
Dermatology	0.0	0.0			
Endocrinology	0.0				
Gastroenterology	0.0				
Oncology/RADO	0.0	0.0			
Infectious Diseases	0.0	0.0			
Nephrology	0.0	0.0			
Neurology	0.0				
Psychiatry	0.0				
Pulmonary	0.0				
Rheumatology	0.0	0.0			
Surgery Specialists:					
General Surgery	0.0	2.0			
Neurosurgery	0.0	0.0			
Ophthalmology	0.0	0.0			
Orthopedics	1.0	0.0			
Otolaryngology (ENT)	0.0	1.0			
Plastic/Reconstructive	0.0	0.0			
Thoracic/Cardiovascular/Vasc	0.0	0.0			
Urology	0.0	1.0			
Hospital Based:					
Anesthesia/Pain	0.0	4.0			
Emergency	0.0		0.0		
Radiology	0.0	6.0			
Pathology	0.0				
Hospitalist *	0.0	0.0			
Neonatal/Perinatal	0.0	0.0			
Physical Medicine/Rehab	0.0	1.0			
04					
Others (OR)					
Eye Care (OD)	5.0				
Dentists	2.0				
Podiatry	4.0				
TOTALS	25.0	27.0	10.0		

VISITING Specialists coming to CHCS - Pottawatomie locations					
CTS	Physician / SPEC	GRP	Spec	Annual Days	
	0 Audiology Clinic	OIL	AUD	10	
_	G. Katz, MD Cardiology		CV	24	
-	J. Hamilton, MD Cardiology		CV	2	
-	J. Joliff, MD Cardiology		CV	12	
-	L. Wu, MD Cardiology	Cotton	CV	12	
-	P. Birkbeck, MD Cardiology	Cotton	CV	11	
7	T. Doyle, MD Cardiology	Cotton	CV	11	
8	N. Soto, MD Dermatology		DERM	15	
9	R. Lane, MD ENT	Topeka	ENT	11	
10	C. Baum, MD Gastroenterology	DHC	GAS	11	
11	W. Welch, MD Neurology	Topeka	NEU	4	
12	T. Trobough, MD	Topeka	ОВ	6	
13	M. McCoy, MD Orthopedics		ORTH	20	
14	M. Schmidt, MD Orthopedics		ORTH	20	
15	R. Polly, MD Orthopedics		ORTH	6	
16	K. Hobbs, DPM Podiatry	Topeka	POD	10	
17	T. Gately		POD	14	
_	O. Malik, MD Pulmonology	Cotton	PUL	12	
-	S. Veloor, MD Physical Med/Rehab	Topeka	REH	15	
	B. Berntsen, MD Surgery	Topeka	SUR	21	
-	C. Dunshee, MD Surgery	Topeka	SUR	21	
-	D. Cancelada, MD Surgery		SUR	20	
_	M. Galliano, DPM Surgery		SUR	5	
_	J. Silsby, LSCSW Counseling		SW	By Appt.	
-	M. Sands, LSCSW Counseling		SW	By Appt.	
-	R. Gronewoller, LSCSW Counseling		SW	By Appt.	
	A. Iloreta, MD Urology	Topeka	URL	10	
28	J. Devine, MD Urology	Manhattan	URL	21	

General Online Healthcare Resources

Doctors and Dentists--General

AMA Physician Select: Online Doctor Finder (American Medical Association) <u>DocFinder</u> (Administrators in Medicine) <u>Find a Dentist</u> (Academy of General Dentistry) <u>Find a Dentist: ADA Member Directory</u> (American Dental Association) <u>Physician Compare</u> (Centers for Medicare & Medicaid Services)

Hospitals and Clinics--General

<u>Find a Health Center</u> (Health Resources and Services Administration) <u>Find a Provider: TRICARE Provider Directories</u> (TRICARE Management Activity) <u>Hospital Quality Compare</u> (Centers for Medicare & Medicaid Services)

Doctors and Dentists--Specialists

ACOG's Physician Directory (American College of Obstetricians and Gynecologists) ACR: Geographic Membership Directory (American College of Rheumatology) American College of Surgeons Membership Directory (American College of Surgeons) American Osteopathic Association D.O. Database (American Osteopathic Association) ASGE: Find a Doctor (American Society for Gastrointestinal Endoscopy) Cancer Genetics Services Directory (National Cancer Institute) Child and Adolescent Psychiatrist Finder (American Academy of Child and Adolescent Psychiatry) Dystonia: Find a Health Care Professional (Dystonia Medical Research Foundation) Expert Locator: Immunologists (Jeffrey Modell Foundation) Find a Dermatologic Surgeon (American Society for Dermatologic Surgery) Find a Dermatologist (American Academy of Dermatology) Find a Gastroenterologist (American College of Gastroenterology) Find a Gynecologic Oncologist (Society of Gynecologic Oncologists) Find a Hand Surgeon (American Society for Surgery of the Hand) Find a Hematologist (American Society of Hematology) Find a Neurologist (American Academy of Neurology) Find a Pediatric Dentist (American Academy of Pediatric Dentistry) Find a Pediatrician or Pediatric Specialist (American Academy of Pediatrics) Find a Periodontist (American Academy of Periodontology) Find a Physical Medicine & Rehabilitation Physician (American Academy of Physical Medicine and Rehabilitation) Find a Plastic Surgeon (American Society of Plastic Surgeons) Find a Podiatrist (American Podiatric Medical Association) Find a Thyroid Specialist (American Thyroid Association) Find a <u>Urologist</u> (American Urological Association) <u>Find an ACFAS Physician</u> (American College of Foot and Ankle Surgeons) Find an Allergist/Immunologist: Search (American Academy of Allergy, Asthma, and Immunology) Find an Endocrinologist (Hormone Health Network) Find an Eye M.D. (American Academy of Ophthalmology) Find an Interventional Radiologist (Society of Interventional Radiology) Find an Oncologist (American Society of Clinical Oncology) Find an Oral and Maxillofacial Surgeon (American Association of Oral and Maxillofacial Surgeons) Find an Orthopaedic Foot and Ankle MD (American Orthopaedic Foot and Ankle Society) Find an Otolaryngologist (ENT) (American Academy of Otolaryngology--Head and Neck Surgery) Finding an Eye Care Professional (National Eye Institute) GI Locator Service (American Gastroenterological Association)

Other Healthcare Providers

AMTA's Find a Massage Therapist (American Massage Therapy Association) Cancer Genetics Services Directory (National Cancer Institute) Find a Diabetes Educator (American Association of Diabetes Educators) Find a Genetic Counselor (National Society of Genetic Counselors) Find a Midwife (American College of Nurse-Midwives) Find a Nurse Practitioner (American Academy of Nurse Practitioners) Find a Physical Therapist (American Physical Therapy Association) Find a Professional: Online Directory of Audiology and Speech-Language Pathology Programs (American Speech-Language-Hearing Association) Find a Registered Dietitian (Academy of Nutrition and Dietetics) Find a Therapist (Anxiety Disorders Association of America) Find an Audiologist (American Academy of Audiology) Manual Lymphatic Drainage Therapists (National Lymphedema Network) National Register of Health Service Providers in Psychology (National Register of Health Service Providers in Psychology) NCCAOM: Find Nationally Certified Practitioners (National Certification Commission for Acupuncture and Oriental Medicine) Search for an Emergency Contraception Provider in the United States (Princeton University, Office of Population Research)

Hospitals and Clinics--Specialized

Accredited Birth Centers (Commission for the Accreditation of Birth Centers) Alzheimer's Disease Research Centers (National Institute on Aging) Cystic Fibrosis Foundation: Find a Chapter (Cystic Fibrosis Foundation) Cystic Fibrosis Foundation: Find an Accredited Care Center (Cystic Fibrosis Foundation) Dialysis Facility Compare (Centers for Medicare & Medicaid Services) FDA Certified Mammography Facilities (Food and Drug Administration) Find a Free Clinic (National Association of Free Clinics) Find an Indian Health Service Facility (Indian Health Service) Find Treatment Centers (American Cancer Society) Genetics Clinic Directory Search (University of Washington) Locate a Sleep Center in the United States by Zip Code (American Academy of Sleep Medicine) MDA ALS Centers (Muscular Dystrophy Association) Mental Health Services Locator (Substance Abuse and Mental Health Services Administration) NCI Designated Cancer Centers (National Cancer Institute) Neurofibromatosis Specialists (Children's Tumor Foundation) Post-Polio Directory 2011: Post-Polio Clinics, Health Professionals, Support Groups (Post-Polio Health International including International Ventilator Users Network) Spina Biffida Clinic Directory (Spina Biffida Association of America) Substance Abuse Treatment Facility Locator (Substance Abuse and Mental Health Services Administration) Transplant Center Search Form (BMT InfoNet) U.S. NMDP Transplant Centers (National Marrow Donor Program) VA Health Care Facilities Locator & Directory (Veterans Health Administration) Where to Donate Blood (NABB) Where to Donate Cord Blood (National Marrow Donor Program)

Other Healthcare Facilities and Services

Alzheimer's Disease Resource Locator (Fisher Center for Alzheimer's Research Foundation) American College of Radiology Accredited Facility Search (American College of Radiology) APA District Branch / State Association Directory (American Psychiatric Association) Directory of Organizations (Deafness and Communication Disorders) (National Institute on Deafness and Other Communication Disorders) Dog Guide Schools in the United States (American Foundation for the Blind) Eldercare Locator (Dept. of Health and Human Services) Find a Hospice or Palliative Care Program (National Hospice and Palliative Care Organization) Find Services (for People with Vision Loss) (American Foundation for the Blind) Find Urgent Care Centers by State (Urgent Care Association of America) Genetic Testing Laboratory Directory (University of Washington) Home Health Compare (Centers for Medicare & Medicaid Services) Medicare: Helpful Contacts (Centers for Medicare & Medicaid Services) Muscular Dystrophy Association Clinics and Services (Muscular Dystrophy Association) National Foster Care and Adoption Directory Search (Children's Bureau) Nursing Home Compare (Centers for Medicare & Medicaid Services) Organizations That Offer Support Services (National Cancer Institute) Poison Control Centers (American Association of Poison Control Centers) Resources and Information for Parents about Braille (American Foundation for the Blind) State-Based Physical Activity Program Directory (Centers for Disease Control and Prevention) TSA Chapters in the USA (Tourette Syndrome Association) Violence against Women: Resources by State (Dept. of Health and Human Services, Office on Women's Health) Where to Find Hair Loss Accessories and Breast Cancer Products (American Cancer Society)

SOURCE: MedlinePlus provides links to directories to help you find libraries, health professionals, services and facilities. NLM does not endorse or recommend the organizations that produce these directories, nor the individuals or organizations that are included in the directories.

Pottawatomie County Area Health Services

Emergency Numbers

Police/Sheriff 911

Fire 911

Ambulance 911

Non-Emergency Numbers

Pottawatomie County Sheriff 785-457-3353 Pottawatomie County Ambulance 785-456-9700

Municipal Non-Emergency Numbers

	Police/Sheriff	<u>Fire</u>
Havensville	785-457-3353	
Louisville	785-456-1911	
Manhattan	785-776-3182	
Onaga	785-457-3353	
St. George	785-494-8413	785-456-8553
St. Mary's	785-437-2311	
Wamego	785-456-9553	785-456-1911
Westmoreland	785-457-3353	785-457-3866

To provide updated information or to add new health and medical services to this directory, please contact:

Office of Local Government

K-State Research and Extension 10E Umberger Manhattan, KS 66506 Phone: (785)-532-2643

Fax: (785)-532-2643

Other Emergency Numbers

Kansas Child/Adult Abuse and Neglect Hotline

1-800-922-5330

www.srskansas.org/hotlines.html

Domestic Violence Hotline

1-800-799-7233 www.ndvh.org

Emergency Management (Topeka)

785-274-1409

www.accesskansas.org/kdem

Federal Bureau of Investigation

1-866-483-5137

 $\frac{www.fbi.gov/congress/congress01/carus}{o100301.htm}$

Kansas Arson/Crime Hotline

1-800-KS-CRIME 800-572-1763

www.accesskansas.org/kbi

Kansas Bureau of Investigation (Topeka)

785-296-8200

www.accesskansas.org/kbi

Kansas Crisis Hotline (Domestic Violence/Sexual Assault)

1-888-END-ABUSE www.kcsdv.org

Kansas Road Conditions

1-866-511-KDOT

511

www.ksdot.org

Poison Control Center

1-800-222-1222

www.aapcc.org

Suicide Prevention Hotline

1-800-SUICIDE

www.hopeline.com

1-800-273-TALK

www.suicidepreventionlifeline.com

Toxic Chemical and Oil Spills

1-800-424-8802

www.epa.gov/region02/contact.htm

Health Services

Hospitals

Community Hospital St. Marys

a division of Community HealthCare System Inc. 206 S Grand Avenue (St. Marys) 783-437-3734 www.chcsks.org

<u>Community Hospital St. Marys services</u> include:

Acute care Audiology Behavioral Health Diagnostic Imaging Ear, Nose, Throat Family practice clinic Full service emergency room Home Care Laboratory Long-term care **Nutrition Services** Pediatric/Youth Services **Podiatry** Rehabilitative Services (PT,OT, Speech) Surgical Services Swing Bed (Skilled Care Program)

Community Hospital Onaga

Women's Health

a division of Community HealthCare System Inc. 120 W 8th Street (Onaga) 785-889-4272 www.chcsks.org

Community Hospital Onaga services

include:
Audiology
Behavioral health care
Cardiology
Childbirth
Diabetic care
Diagnostic imaging
Ear, Nose, & Throat
Emergency department
Family practice
Home care
Laboratory

LifeCare Fitness Center Nutrition services

Podiatry

Rehabilitation services

Senior care (Assisted Living Facility)

Surgery Swing Bed (Skilled Care Program) Women's health Wound care Youth services

Wamego City Hospital

711 Genn Drive (Wamego) 785-456-2295 www.wamegocityhospital.com

Wamego City Hospital services include:

Heritage Program for Seniors Laboratory Occupational Therapy Outpatient Specialty Clinic Physical Therapy Radiology Speech Therapy Surgical Services Swing Bed Program

Wamego Family Health Care

Health Department

Pottawatomie County Health Department

320 E-Main Street, P.O. Box 310 (Westmoreland) 785-457-3396

Pottawatomie County Health Department services include:

Communicable Disease Prevention
Day Care Licensing
Family Planning Services
Healthy Start Home Visits
Health Hazards Investigation
HIV Testing
Immunizations for Adults and Children
Maternal & Infant Services
Tobacco Prevention
Toenail Clinic
Well Child Physicals

Mental Health

Heritage Program for Senior Adults Wamego City Hospital

711 Genn Drive (Wamego) 785-456-2295

www.wamegocityhospital.com

Medical Professionals

Chiropractors

Alternative Health Care (St. Marys)

513 W Bertrand Avenue (St. Marys) 785-321-1700 www.alternativehealthcare.net

Alternative Health Care Center (Wamego)

1511 W US Highway 24 (Wamego) 785-456-2046 www.alternativehealthcare.net

Botz, Thomas E. D.C.

445 É Poyntz Avenue (Manhattan) 785-776-1600 www.botzchiro.net

Dillinger Chiropractic Clinic

426 Lincoln Street (Wamego) 785-456-7167

Fox Chiropractic Clinic

1004 Lincoln Street (Wamego) 785-456-8657

Health Source of Manhattan

930 Hayes Drive, Suite C (Manhattan) 785-587-8989 www.paquettechiropractic.com

Clinics

Onaga Clinic

a division of Community Health Care System 114 W 8th Street (Onaga) 785-889-4241

Community Health Ministry

903 6th Street (Wamego) 785-456-7872 www.wamegocommunityhealthministry.org

Westmoreland Family Health Clinic

a division Community Healthcare System 304 Main Street (Westmoreland) 785-457-9890

St. Marys Clinic

a division Community Healthcare System 206 S Grand Avenue (St. Marys) 785-437-3407

Cotton O'Neil Clinic-Wamego

1704 Commercial Circle (Wamego) 785-456-2207 www.stormontvail.org

K + Stat Urgent Care

930 Hayes Drive, Suite B (Manhattan) 785-565-0016

St. Marys Clinic

a division of Community HealthCare System 206 Grand Ave. (St. Marys) 785-437-3734

St. Marys Family Practice PA

532 W Bertrand Avenue (St. Mary's) 785-437-2771 www.drdiones.nutrametrix.com

Wamego Family-Health Center

711 Genn 785-456--6288

Dentists

Bates, Steven R. D.D.S.

503 Elm Street, Suite 1 (Wamego) 785-456-2330

McQuillen, John D. D.D.S.

904 5th Street (Wamego) 785-456-9393 www.wamegodentist.com

St. Marys Dental Center Jay W Hildreth, DDS

310 W Bertrand Avenue (St. Mary's) 785-437-2771 www.stmarysdentalcenter.com

Wamego Dental Center PA

1519 US Highway 24 (Wamego) 785-456-2330

Community Health Ministry – Dental Clinic 903 6th St Wamego 785-456-7872

Optometrists

Alex's Affordable Eyewear

800 Tuttle Creek Boulevard, Suite C (Manhattan)

785-565-9009

www.alexsaffordableeyewear.com

Vision Source

Bettencourt, Mark L. O.D.

930 Hayes Drive (Manhattan) 785-539-2020

Claussen & Kueker Optometrists

115 W 3rd Street (Onaga) 785-889-4387 www.familyeyecenter.net

Family Eye Center of Wamego

631 Lincoln Avenue (Wamego) 785-456-2236 www.familyeyecenter.net

McPeak, Gail H. O.D.

414 Lincoln Avenue, Suite A (Wamego) 785-456-2247

Optical Perspectives

930 Hayes Drive, Suite 9 (Manhattan) 785-539-5105

Verne Claussen O.D.

525 W Bertrand Avenue (St. Mary's) 785-437-2978

Vision Source

1405 W US Highway 24 (Wamego) 785-456-8900

www.optometristswamegokansas.com

Vision Source-Optical Perspectives

400 McCall Road (Manhattan) 785-539-5105

Walmart

101 Bluemont Avenue (Manhattan) 785-776-4897 www.walmart.com

Pharmacies

Hoffman Pharmacy

402 Main Street (Westmoreland) 785-457-3611

The Medicine Shoppe

461 E Poyntz Avenue (Manhattan) 785-539-1717 www.medicineshoppe.com

Onaga Pharmacy

300 Leonard Street (Onaga) 785-889-7181

St. Marys Pharmacy

520 W Bertrand (St. Mary's) 785-437-2967

Wamego Drug Store

501 Lincoln Street (Wamego) 785-456-9292

Physicians and Health Care Providers

Cotton O'Neil Clinic-Wamego

1704 Commercial Circle (Wamego) 785-456-2207 www.stormontvail.org Jeffrey B. Atwood M.D. Bradley Cutting MD

James Gregory Vretis D.O.

31181 Highway K18 (Wamego) 785-458-2751

K + Stat Urgent Care

Cassie Scripter MD

930 Hayes Drive, Suite B (Manhattan) 785-565-0016

Onaga Clinic

a division of Community
HealthCare System
114 W 8th (Onaga)
785-889-4241
Tom Walsh, MD
Marcus Weiser, DO
Nancy Zidek, MD
Nancy Bosse, ARNP
Michele Reisinger, ARNP
Debra Rezac, ARNP

St. Marys Clinic

a division of Community HealthCare System 206 Grand Ave. (St. Marys) 785-437-3734 Carl Bruce Carroll, MD Melissa Goulart, DO John Kelley, MD Chance Williams, MD Julia Ingwerson, ARNP

St. Marys Family Practice PA

532 W Bertrand Avenue (St. Mary's) 785-437-2771 David B. Jones M.D.

Wamego City Hospital

711 Genn Drive (Wamego) 785-456-2295 www.wamegocityhospital.com Roland M. Darey Jr. M.D. Kathy A. Douglas ARNP-BC Curtis Wolfe, MD

Westmoreland Family Health Clinic

a division of Community HealthCare System 304 Main Street (Westmoreland) 785-457-9890 John Kelley, MD Chance Williams, MD Nancy Bosse, ARNP

Community Health Ministry –Medical Clinic 903 6th St Wamego 785-456-7872

Rehabilitation Services

Community Rehab Services

a division of Community HealthCare System 120 W 8th Street (Onaga) 800-232-8579

Community Rehab Services

a division of Community HealthCare System 206 S Grand Avenue (St. Marys) 785-437-3768

Heartland Physical Therapy & Rehabilitation

1411 W US Highway 24 (Wamego) 785-456-8899 www.heartlandphysicaltherapy.com

Kaw Valley Physical Therapy

907 E Jesuit Lane (St. Marys) 785-437-2663

Key Rehabilitation

105 E Park Avenue (St. Marys) 785-437-2007

Maximum Performance Physical Therapy Fitness

426 A McCall Road (Manhattan) 785-776-0670 www.maximumperformanceonline.net

Wamego City Hospital, Physical Therapy Department

711 Genn Drive (Wamego) 785-456-7211

Other Health Care Services

Assisted Living/Nursing Homes/TLC

Golden Acres Nursing Center 500 Western Street (Onaga)

500 Western Street (Onaga) 785-889-4227

Good Samaritan Society-Valley Vista

2011 Grandview Drive (Wamego) 785-456-9482

Grandview Suites

2103 Grandview Drive (Wamego) 785-456-6692

Redbud Plaza Assisted Living

a division of Community HealthCare System 205 W 9th Street (Onaga) 785-889-4142

St. Marys Manor

a division of Community HealthCare System 206 Grand Avenue (St. Marys) 785-437-2286

Vintage Park at Wamego

1607 4th Street (Wamego) 785-456-8997 www.vintageparkwamego.com

Westy Community Care Home, Inc.

105 N Highway 99 (Westmoreland) 785-457-2801

Diabetes

Arriva Medical

1-800-375-5137

Community HomeHealth

a division of Community HealthCare System 100 W 8th Street (Onaga) 785-889-7200

Diabetes Care Club

1-888-395-6009

Community Hospital Onaga

a division of Community HealthCare System 120 W 8th Street (Onaga) 785-889-4272 www.chcsks.org

Community Hospital St. Marys

a division of Community HealthCare System 206 S Grand Avenue (St. Marys) 783-437-3734 www.chcsks.org

Wamego City Hospital

711 Genn Drive (Wamego) 785-456-2295 www.wamegocityhospital.com

Disability Services

American Disability Group

1-877-790-8899

Big Lakes Developmental Center, Inc.

1416 Hayes Drive (Manhattan) 785-776-9201 www.biglakes.org

Kansas Department on Aging

1-800-432-3535 www.aqingkansas.org/index.htm

Domestic/Family Violence

Child/Adult Abuse Hotline

1-800-922-5330

www.srskansas.org/services/child_protective_services.htm

General Information – Women's Shelters

www.WomenShelters.org

Kansas Crisis Hotline

Manhattan

785-539-7935

Pawnee Mental Health Services

1558 Hayes Drive (Manhattan) 785-587-4315 www.pawnee.org

Sexual Assault/Domestic Violence

Center (Hutchinson) Hotline: 1-800-701-3630 Business Line: 620-663-2522

Educational Training Opportunities

Association of Continuing Education

620-792-3218

Family Life Education Center, Inc.

6120 N Highway 99 (Wamego) 785-456-9001

21st Century ED Opportunity CT

420 Lincoln Street (Wamego) 785-456-6276

Food Programs

Kansas Food 4 Life

4 NW25th Road (Great Bend) 620-793-7100

Kansas Food Bank

1919 E Douglas (Wichita) 316-265-4421 www.kansasfoodbank.org

Community Health Ministry – Food 903 6th St Wamego 785-456-7872

Harvestor Truck – monthly to communities

Government Healthcare

Kansas Department on Aging (KDOA)

503 South Kansas Avenue (Topeka) 785-296-4986 or 1-800-432-3535 www.agingkansas.org/

Kansas Department of Health and Environment (KDHE)

Curtis State Office Building

1000 South West Jackson (Topeka) 785-296-1500 www.kdheks.gov/contact.html

MEDICAID

Bureau of Family Services 2709 Amherst Ave Manhattan KS 785-776-4011

Health and Fitness Centers

Balderson Fitness Center

400 Work Tool Road (Wamego) 785-456-9559

Bodies in Motion Fitness & Dance

17680 Old Post Road (Wamego) 785-456-9177

Curves

8819 E US Highway 24 (Manhattan) 785-587-8080 www.curves.com

Maximum Performance Physical Therapy & Fitness

426 McCall Road (Manhattan) 785-776-0670 www.maximumperformanceonline.net

LifeCare Fitness Center

a division of Community HealthCare System 120 W 8th Street (Onaga) 785-889-4256

Onaga Weightlifting Club, Inc.

319 E 4th Street (Onaga) 785-889-4363

Wamego Athletic Club

1409 W US Highway 24 (Wamego) 785-456-2992

Wamego City Hospital

711 Genn Drive (Wamego) 785-456-2295

Home Health

Community HomeHealth

a division of Community HealthCare System 100 W 8th Street (Onaga) 785-889-7200

PRN Home Health & Hospice

1010 Lincoln Street (Wamego) 785-456-7764 www.prnhomehealthhospice.com

Community HomeHealth

a division of Community HealthCare System 206 Grand Ave. (St. Marys) 785-437-3768

Hospice

PRN Home Health & Hospice

1010 Lincoln Street (Wamego) 785-456-7764 www.prnhomehealthhospice.com

Massage Therapy

Body Works-Massage Therapy

905 5th Street (Wamego) 785-456-9954 www.bodyworksmassagetherapywameg oks.com

Botz, Thomas E. D.C.

445 E Poyntz Avenue (Manhattan) 785-776-1600 www.botzchiro.net

Dillinger Chiropractic Clinic

426 Lincoln Street (Wamego) 785-456-7167

Essentials

312 Tuttle Creek Boulevard, Suite B (Manhattan) 785-776-6066 www.salonessentials.biz

Head First Salon

505 Elm Street, Suite B (Wamego) 785-456-1322

Maximum Performance Physical Therapy & Fitness

426 McCall Road (Manhattan) 785-776-0670 www.maximumperformanceonline.net

Rock On Massage

720 High Street (Onaga)

785-889-4837 www.inyanretreat.com

Trisha's Studio 24

8837 E US Highway 24 (Manhattan) 785-537-2726

Tsubo Solutions Massage Therapy

314 Tuttle Creek Boulevard, Suite F (Manhattan) 785-539-1325 www.tsubosolutions.com

Medical Equipment and Supplies

American Medical Sales and Repair

1-866-637-6803

Breathe Easy Respiratory Services

1700 Hayes Drive (Manhattan) 785-537-3373

Hoffman Pharmacy

403 Main Street (Westmoreland) 785-457-3611

The Medicine Shoppe

461 E Poyntz Avenue (Manhattan) 785-539-1717 www.medicineshoppe.com

Starr Medical Supply

303 Lincoln (Wamego) 785-456-7827 www.kansasmedicalsupply.com

St. Marys Pharmacy

520 W Bertrand (St. Marys) 785-437-2967

Community HomeCare Equipment

a division of Community HealthCare System 120 West 8th Street (Onaga) 785-889-4272 ext. 1152 206 Grand Avenue (St. Marys) 785-437-3407

School Nurses

USD 320 Wamego

510 E Highway 24 (Wamego) 785-456-7643

Central Elementary 785-456-7271 West Elementary 785-456-8333 Wamego Middle School 785-456-7682 Wamego High School 785-456-2214

USD 321 Kaw Valley

411 W Lasley (St. Mary's) 785-437-2254 St. Mary's Grade School 785-437-6159 St. Mary's Jr./Sr. High School 785-437-6257

USD 322 Onaga

500 High Street, P.O. Box 60 (Onaga) 785-889-4614 *Onaga Grade School* 785-889-7101 *Onaga High School* 785-889-4251

USD 323 Rock Creek

201 S 3rd Street, P.O. Box 70 (Westmoreland) 785-457-3732 Westmoreland Elementary 785-457-3462 St. George Elementary 785-494-2482 Rock Creek Jr./Sr. High School 785-457-3688

USD 384 Blue Valley

3 Ram Way, P.O. Box 98 (Randolph) 785-293-5256 Olsburg Elementary 785-468-3551 Randolph Middle School 785-293-5253 Blue Valley High School 785-293-5255

Senior Services

Homestead Senior Residences

1008 Kaw Valley Park Circle (Wamego) 785-456-2260

Onaga Senior Center

200 Bypass Road (Onaga) 785-889-4402

RedBud Plaza Assisted Living Facility

a division of Community HealthCare System 205 W. 9th Street (Onaga) 785-889-4142

St. Marys Senior Center

403 W Lasley Street (St. Marys) 785-321-1225

Wamego Senior Center 501 Ash Wamego 785-456-

Local Government, Community, and Social Services

Adult Protection

Adult Protective Services (SRS)

1-800-922-5330

www.srskansas.org/ISD/ees/adult.htm

Elder Abuse Hotline

1-800-842-0078

www.elderabusecenter.org

Kansas Department of Social and Rehabilitation Services West Region Protection Reporting Center 1-800-922-5330

Alcohol and Drug Treatment

Alcohol A 24-Hour Able Helpline & Addiction Treatment

1-800-505-0964

Alcohol and Drug Abuse Services

1-800-586-3690

http://www.srskansas.org/services/alcdrug_assess.htm

Alcohol Detoxification 24-Hour Helpline

1-877-403-3387

www.ACenterForRecovery.com

Center for Recovery

1-877-403-6236

G&G Addiction Treatment Center

1**-**866-439-1807

L&L Assessment & Counseling

5245 N Highway 99 (Wamego) 785-456-2778

Pawnee Mental Health Services

1558 Hayes Drive (Manhattan) 785-587-4315 www.pawnee.org

Road Less Traveled

1**-**866-486-1812

Seabrook House

1-800-579-0377

The Treatment Center

1-888-433-9869

Child Protection

Big Lakes Developmental Center,

Inc.

1416 Hayes Drive (Manhattan) 785-776-9201 www.biglakes.org

Kansas Department of Social and Rehabilitation Services West Region Protection Reporting Center – i.e. PROTECTION REPORT CENTER FOR ABUSE

1-800-922-5330

Available 24 hours/7 days per week – including holidays

Children and Youth

Children's Alliance

627 SW Topeka Boulevard (Topeka) 785-235-5437 www.childally.org

Kansas Children's Service League

1-800-332-6378 www.kcsl.org

Community Centers

Havensville Community Center

901 Commercial Street (Havensville) 785-948-2200

The Olsburg Library

318 2nd Street (Olsburg) 785-468-3347

Onaga City Public Library

313 Leonard Street (Onaga) 785-889-4531

Onaga Community Center

100 Union Pacific Drive (Onaga) 785-889-7164

Pottawatomie/Wabaunsee Regional Library

306 N 5th Street (St. Mary's) 785-437-2778 315 Main Street (Westmoreland) 785-457-2841

Pennyland Park

Walnut Street & 8th Street (Wamego)

Railroad Park

4th Street & Lincoln Street (Wamego)

Riverfront Park

Valley Street & Lincoln Street (Wamego)

St. Marys Senior Center

403 W Lasley Street (St. Marys) 785-321-1225

Wamego City Park

4th Street & Ash Street (Wamego)

Wamego Recreation Complex

US Highway 24 & Balderson Boulevard (Wamego)

Wamego Public Library

431 Lincoln Street (Wamego) 785-456-9181 www.wamegopubliclibrary.com

Westmoreland City/Legion Park

200 Main Street (Westmoreland)

Westmoreland City Pool

613 E Campbell Street (Westmoreland) 785-457-3361

Westmoreland City Public Library

Crime Prevention

Crime Stoppers

1001 S Seth Child Road (Manhattan) 785-539-7777

Day Care Providers - Adult

Advocare Home Specialty Care

1004 Lincoln Street (Wamego) 785-456-8910 www.advocarehomecare.com

Golden Acres Nursing Center

500 Western Street (Onaga) 785-889-4227

Good Samaritan Society-Valley

Vista

2011 Grandview Drive (Wamego) 785-456-9482

Grandview Suites

2103 Grandview Drive (Wamego) 785-456-6692

PRN Home Health & Hospice

1010 Lincoln Street (Wamego) 785-456-7764 www.prnhomehealthhospice.com

Redbud Plaza

a division of Community HealthCare System 205 W 9th Street (Onaga) 785-889-4142

St. Marys Manor a division of Community HealthCare System 206 Grand Ave. (St. Marys) 785-437-2286

Vintage Park at Wamego

1607 4th Street (Wamego) 785-456-8997 www.vintageparkwamego.com

Westy Community Care Home, Inc.

105 N Highway 99 (Westmoreland) 785-457-2801

NEK-CAP Early Head Start

714 Plum Street (Wamego) 785-456-6703 www.nekcap.org

NEK-CAP Onaga Head Start

817 Leonard Street (Onaga) 785-889-4722 www.nekcap.org

Pottawatomie/Wabaunsee Infant Toddler Program

1911 6th Street (Wamego) 785-456-7366

Extension Office

Pottawatomie County Extension Office

612 Campbell, P.O. Box 612 (Westmoreland) 785-457-3319

Funeral Homes

Campanella Evans Mortuary

612 W US Highway 24 (Wamego) 785-456-9811 www.campanellafuneral.com

Chapel Oaks Funeral Home

218 Leonard Street (Onaga) 785-889-7171 www.chapeloaksfuneralhome.com

Kufahl Funeral Home

307 Center Road (Wheaton) 785-396-4454 www.campanellafuneral.com

Piper Funeral Home

714 W Maple Street (St. Mary's) 785-437-2222 www.piperfuneralhome.com

Stewart Funeral Home

905 5th Street (Wamego) 785-456-2233 <u>www.stewartfuneralhomes.com</u>

Head Start

NEK-CAP Early Head Start

714 Plum Street (Wamego) 785-456-6703 www.nekcap.org

NEK-CAP Onaga Head Start

817 Leonard Street (Onaga) 785-889-4722 www.nekcap.org

Housing

Onaga Housing Authority

840 Clifton Street (Onaga) 785-889-4616

St. Mary's Housing Authority

607 Elm Street (St. Mary's) 785-437-6678

Wamego Housing Authority

1201 Chrysler Drive (Wamego) 785-456-7675

Westmoreland Housing Authority

605 E State Street (Westmoreland) 785-457-3489

Legal Services

Etzel, Chris Attorney At Law

307 Leonard Street (Onaga) 785-889-4192

Lang, John E.

405 Lincoln Street (Wamego) 785-456-9826

Lange, Ben Law Office

503 Elm Street (Wamego) 785-456-6740

Morrison Frost Olsen & Irvine LLP

602 W Bertrand Avenue (St. Mary's) 785-437-2392 www.mfoilaw.com

Olsen, Vivien Attorney At Law

117 S 6th Street (St. Mary's) 785-437-2777

Paulsen, Deborah

212 Leonard Street (Onaga) 785-889-4660

Pugh, Jacob R. Attorney Office

625 Lincoln Street (Wamego) 785-456-9377 www.pughlaw.net

Rebecca R. Rookstool Attorney At Law

108 N 2nd Street Westmoreland 785-457-0110

Redler, Robert S. Attorney

511 W Bertrand Avenue (St. Mary's) 785-437-2680

Travis Bail Bonds

5990 Flush Road (St. George) 785-494-2096

Watt, John W.

815 5th Street, Suite B (Wamego) 785-456-2231

Libraries, Parks and Recreation

Havensville Community Center

901 Commercial Street (Havensville) 785-948-2200

The Olsburg Library

318 2nd Street (Olsburg) 785-468-3347

Onaga City Public Library

313 Leonard Street (Onaga) 785-889-4531

Onaga Community Center

100 Union Pacific Drive (Onaga) 785-889-7164

Onaga Swimming Pool

9th Street & High Street (Onaga)

Pottawatomie/Wabaunsee **Regional Library**

306 N 5th Street (St. Mary's) 785-437-2778

Pennyland Park

Walnut Street & 8th Street (Wamego)

Railroad Park

4th Street & Lincoln Street (Wamego)

Riverfront Park

Valley Street & Lincoln Street (Wamego)

St. Marys Senior Center

403 W Lasley Street (St. Mary's) 785-321-1225

Wamego City Park

4th Street & Ash Street (Wamego)

Wamego Recreation Complex

US Highway 24 & Balderson Boulevard (Wamego)

Wamego Public Library

431 Lincoln Street (Wamego) 785-456-9181

www.wamegopubliclibrary.com

Westmoreland City/Legion Park

200 Main Street (Westmoreland)

Westmoreland City Pool

613 E Campbell Street (Westmoreland) 785-457-3361

Westmoreland City Public Library

315 Main Street (Westmoreland) 785-457-2841

Pregnancy Services

Adoption is a Choice

1-877-524-5614

Adoption Network

1-888-281-8054

Adoption Spacebook

1-866-881-4376

Graceful Adoptions

1-888-896-7787

Kansas Children's Service League

1-877-530-5275 www.kcsl.org

Public Information

Clerk of Pottawatomie County

207 N 1st Street (Westmoreland) 785-457-3314

Onaga Chamber of Commerce

319 Prospect Street (Onaga) 785-889-4250

Onaga City Hall

319 Prospect Street (Onaga) 785-889-4456

St. Marys Chamber of Commerce

702 W Bertrand (St. Mary's) 785-437-2077

St. Marys City Hall 200 S 7th Street (St. Mary's) 785-437-2311

Wamego Chamber of Commerce

529 Lincoln Street (Wamego) 785-456-7849

Wamego City Hall

430 Lincoln Avenue (Wamego) 785-456-9119

Westmoreland City Hall

202 Main Street (Westmoreland) 785-457-3361

Rape

Domestic Violence and Rape Hotline

1-888-874-1499

Family Crisis Center

1806 12th Street (Great Bend) 620-793-1885

Kansas Crisis Hotline

Manhattan 785-539-7935 1-800-727-2785

Red Cross

American Red Cross

514 Poplar Street (Wamego) 785-456-9773 www.redcross.org

Social Security

Social Security Administration

1-800-772-1213 1-800-325-0778 www.ssa.gov

Transportation

Pottawatomie County Public Transportation

207 N 1st Street, P.O. Box 187 (Westmoreland) 877-728-0433

ATA Bus – St George Area 877-551-6345

State and National Information, Services, Support

Adult Protection

Adult Protection Services

1-800-922-5330

www.srskansas.org/SD/ees/adult.htm

Domestic Violence and Sexual Assault (DVACK)

1-800-874-1499 www.dvack.org

Elder Abuse Hotline

1-800-842-0078 www.elderabusecenter.org

Elder and Nursing Home Abuse Legal

<u>www.resource4nursinghomeabuse.com/i</u>ndex.html

Kansas Coalition Against Sexual and Domestic Violence

1-888-END-ABUSE (363-2287) www.kcsdv.org/ksresources.html

Kansas Department on Aging Adult Care Complaint Program

1-800-842-0078

National Center on Elder Abuse

(Administration on Aging) www.ncea.gov/NCEAroot/Main Site?Fin d Help/Help Hotline.aspx

National Domestic Violence Hotline

1-800-799-SAFE (799-7233) 1-800-787-3224 (TTY) www.ndvh.org

National Sexual Assault Hotline

1-800-994-9662 1-888-220-5416 (TTY) www.4woman.gov/fag/sexualassualt.htm

National Suicide Prevention Lifeline

1-800-273-8255

Poison Center

1-800-222-1222

Sexual Assault and Domestic Violence Crisis Line

1-800-701-3630

Social and Rehabilitation Services (SRS)

1-888-369-4777 (HAYS) www.srskansas.org

Suicide Prevention Helpline 785-841-2345

Alcohol and Drug Treatment Programs

A 1 A Detox Treatment

1-800-757-0771

AAAAAH

1-800-993-3869

Abandon Addiction

1-800-405-4810

Able Detox-Rehab Treatment

1-800-577-2481 (NATIONAL)

Abuse Addiction Agency

1-800-861-1768

www.thewatershed.com

AIC (Assessment Information Classes)

1-888-764-5510

Al-Anon Family Group

1-888-4AL-ANON (425-2666)

www.al-anon.alateen.org

Alcohol and Drug Abuse Hotline

1-800-ALCOHOL

Alcohol and Drug Abuse Services

1-800-586-3690

www.srskansas.org/services/alcdrug_assess.htm

Alcohol and Drug Addiction Treatment Programs

1-800-510-9435

Alcohol and Drug Helpline

1-800-821-4357

Alcoholism/Drug Addiction Treatment Center

1-800-477-3447

Kansas Alcohol and Drug Abuse Services Hotline

1-800-586-3690

www.srskansas.org/services/alc-

drug_assess.htm

Mothers Against Drunk Driving

1-800-GET-MADD (438-6233)

www.madd.org

National Council on Alcoholism and

Drug Dependence, Inc.

1-800-NCA-CALL (622-2255) www.ncadd.org

Recovery Connection

www.recoveryconnection.org

Regional Prevention Centers of

Kansas

1-800-757-2180

www.smokyhillfoundation.com/rpc-

Better Business Bureau

Better Business Bureau

328 Laura (Wichita) 316-263-3146

www.wichita.bbb.org

Children and Youth

Adoption

1-800-862-3678

www.adopt.org/

Boys and Girls Town National

Hotline

1-800-448-3000

www.girlsandboystown.org

Child/Adult Abuse and Neglect

Hotline

1-800-922-5330

www.srskansas.org/

Child Abuse Hotline

1-800-922-5330

Child Abuse National Hotline

1-800-422-4453

1-800-222-4453 (TDD)

www.childhelpusa.org/home

Child Find of America

1-800-426-5678

Child Help USA National Child Abuse Hotline

1-800-422-4453

Child Protective Services

1-800-922-5330

www.srskansas.org/services/child_protective_services.htm

Health Wave

P.O. Box 3599 Topeka, KS 66601 1-800-792-4884 1-800-792-4292 (TTY) www.kansashealthwave.org

Heartspring (Institute of Logopedics)

8700 E. 29TH N Wichita, KS 67226 www.heartspring.org

Kansas Big Brothers/Big Sisters

1-888-KS4-BIGS www.ksbbbs.org

Kansas Children's Service League

1-877-530-5275 www.kcsl.org

Kansas Department of Health and Environment

785-296-1500 www.kdheks.gov e-mail: info@kdheks.gov

Kansas Society for Crippled Children

106 W. Douglas, Suite 900 Wichita, KS 67202 1-800-624-4530 316-262-4676 www.kssociety.org

National Runaway Switchboard

1-800-RUNAWAY www.1800runaway.org/

National Society for Missing and Exploited Children

1-800-THE-LOST (843-5678) www.missingkids.com

Parents Anonymous Help Line

1-800-345-5044

www.parentsanonymous.org/paIndex10
.html

Runaway Line

1-800-621-4000 1-800-621-0394 (TDD) www.1800runaway.org/

Talking Books

1-800-362-0699

www.skyways.lib.ks.us/KSL/talking/ksl bph.html

Community Action

Peace Corps

1-800-424-8580 www.peacecorps.gov

Public Affairs Hotline (Kansas Corporation Commission)

1-800-662-0027 www.kcc.state.ks.us

Counseling

Care Counseling

Family counseling services for Kansas and Missouri 1-888-999-2196

Carl Feril Counseling

608 N Exchange (St. John) 620-549-6411

Castlewood Treatment Center for Eating Disorders

1-888-822-8938 www.castlewoodtc.com

Catholic Charities

1-888-468-6909

www.catholiccharitiessalina.org

Center for Counseling

5815 W Broadway (Great Bend) 1-800-875-2544

Central Kansas Mental Health Center

1-800-794-8281 Will roll over after hours to a crisis number.

Consumer Credit Counseling Services

1-800-279-2227 www.kscccs.org/

Kansas Problem Gambling Hotline

1-866-662-3800

www.ksmhc.org/Services/gambling.htm

National Hopeline Network

1-800-SUICIDE (785-2433)

www.hopeline.com

National Problem Gambling Hotline

1-800-552-4700

www.npgaw.org

Samaritan Counseling Center

1602 N. Main Street Hutchinson, KS 67501 620-662-7835

http://cmc.pdswebpro.com/

Self-Help Network of Kansas

1-800-445-0116

www.selfhelpnetwork.wichita.edu

Senior Health Insurance Counseling

1-800-860-5260 www.agingkansas.org

Sunflower Family Services, Inc.

(adoption, crisis pregnancy, conflict solution center) 1-877-457-5437 www.sunflowerfamily.org

Disability Services

American Association of People with Disabilities (AAPD)

www.aapd.com

American Council for the Blind

1-800-424-8666

www.acb.org

Americans with Disabilities Act Information Hotline

1-800-514-0301 1-800-514-0383 (TTY)

www.ada.gov

Disability Advocates of Kansas, Incorporated

1-866-529-3824

www.disabilitysecrets.com

Disability Group, Incorporated

1-888-236-3348

www.disabilitygroup.com

Disability Rights Center of Kansas (DRC)

Formerly Kansas Advocacy & Protective Services

1-877-776-1541

1-877-335-3725 (TTY)

www.drckansas.org

Hearing Healthcare Associates

1-800-448-0215

Kansas Commission for the Deaf and Hearing Impaired

1-800-432-0698

www.srskansas.org/kcdhh

Kansas Relay Center (Hearing

Impaired service)

1-800-766-3777

www.kansasrelay.com

National Center for Learning Disabilities

1-888-575-7373

www.ncld.org

National Library Services for Blind & Physically Handicapped

www.loc.gov/nls/ 1-800-424-8567

Parmele Law Firm

8623 E 32nd Street N, Suite 100 (Wichita) 1-877-267-6300

Environment

Environmental Protection Agency

1-800-223-0425 913-321-9516 (TTY)

www.epa.gov

Kansas Department of Health and Environment

Salina 785-827-9639 Hays 785-625-5663 Topeka 785-296-1500

www.kdheks.gov

Food and Drug

Center for Food Safety and Applied Nutrition

1-888-SAFEFOOD (723-3366)

www.cfsan.fda.gov/

www.healthfinder.gov/docs/doc03647.htm

US Consumer Product Safety Commission

1-800-638-2772 1-800-638-8270 (TDD) www.cpsc.gov

USDA Meat and Poultry Hotline

1-888-674-6854 1-800-256-7072 (TTY) www.fsis.usda.gov/

U.S. Food and Drug Administration

1-888-INFO-FDA 1-888-463-6332 www.fsis.usda.gov/

Poison Hotline

1-800-222-1222

Health Services

American Cancer Society

1-800-227-2345 www.cancer.org

American Diabetes Association

1-800-DIABETES (342-2383)

www.diabetes.org

AIDS/HIV Center for Disease Control and Prevention

1-800-CDC-INFO 1-888-232-6348 (TTY) www.cdc.gov/hiv/

AIDS/STD National Hot Line

1-800-342-AIDS 1-800-227-8922 (STD line)

American Health Assistance Foundation

1-800-437-2423 www.ahaf.org

American Heart Association

1-800-242-8721 www.americanheart.org

American Lung Association

1-800-586-4872

American Stroke Association

1-888-4-STROKE www.americanheart.org

Center for Disease Control and Prevention

1-800-CDC-INFO 1-888-232-6348 (TTY) www.cdc.gov/hiv/

Elder Care Helpline

www.eldercarelink.com

Eye Care Council 1-800-960-EYES

www.seetolearn.com

Kansas Foundation for Medical Care

1-800-432-0407 www.kfmc.org

National Health Information Center

1-800-336-4797 www.health.gov/nhic

National Cancer Information Center

1-800-227-2345 1-866-228-4327 (TTY) www.cancer.org

National Institute on Deafness and Other Communication Disorders Information

Clearinghouse 1-800-241-1044 1-800-241-1055 (TTY) www.nidcd.nih.gov

Hospice

Hospice-Kansas Association

1-800-767-4965

Kansas Hospice and Palliative Care Organization

1-888-202-5433 www.lifeproject.org/akh.htm

Southwind Hospice, Incorporated

www.southwindhospice.com 785-483-3161

Housing

Kansas Housing Resources Corporation

785-296-2065 www.housingcorp.org

US Department of Housing and Urban Development

Kansas Regional Office 913-551-5462

Legal Services

Kansas Attorney General

1-800-432-2310 (Consumer Protection) 1-800-828-9745 (Crime Victims' Rights) 1-800-766-3777 (TTY) www.ksaq.org/

Kansas Bar Association

785-234-5696 www.ksbar.org

Kansas Department on Aging

1-800-432-3535

www.agingkansas.org/index.htm

Kansas Legal Services

1-800-723-6953 www.kansaslegalservices.org

North Central-Flint Hills Area Agency on Aging

401 Houston (Manhattan) 1-800-432-2703 www.ncfhaaa.com

Medicaid Services

First Guard

1-888-828-5698 www.firstquard.com

Kansas Health Wave

1-800-792-4884 or 1-800-792-4292 (TTY)

www.kansashealthwave.org

Kansas Medical Assistance Program

Customer Service 1-800-766-9012 www.kmpa-state-ks.us/

Medicare Information

1-800-MEDICARE www.medicare.gov

U.S. Department of Health and Human Services

Centers for Medicare and Medicaid Services 1-800-MEDICARE (1-800-633-4227) or 1-877-486-2048 (TTY) www.cms.hhs.gov

Mental Health Services

Alzheimer's Association

1-800-272-3900 or 1-866-403-3073 (TTY) www.alz.orq

Developmental Services of Northwest Kansas

1-800-637-2229

Kansas Alliance for Mentally Ill

(Topeka, KS) 785-233-0755 www.namikansas.org

Make a Difference

1-800-332-6262

Mental Health America

1-800-969-6MHA (969-6642)

National Alliance for the Mentally III Helpline

1-800-950-NAMI (950-6264) or 703-516-7227 (TTY) www.nami.org

National Institute of Mental Health

1-866-615-6464 or 1-866-415-8051 (TTY)

www.nimh.nih.gov

National Library Services for Blind and Physically Handicapped

1-800-424-8567

www.loc.gov/nls/music/index.html

National Mental Health Association

1-800-969-6642 1-800-433-5959 (TTY) www.nmha.org

Pawnee Mental Health

State Mental Health Agency

KS Department of Social and Rehabilitation Services 915 SW Harrison Street Topeka, KS 66612 785-296-3959 www.srskansas.org

Suicide Prevention Hotline

1-800-SUICIDE [784-2433]

www.hopeline.com

Nutrition

American Dietetic Association

1-800-877-1600 www.eatright.org

American Dietetic Association Consumer Nutrition Hotline

1-800-366-1655

Department of Human Nutrition

Kansas State University 119 Justin Hall Manhattan, KS 66506 785-532-5500 www.humec.k-state.edu/hn/

Eating Disorders Awareness and Prevention

1-800-931-2237 www.nationaleatingdisorders.org

Food Stamps

Kansas Department of Social and Rehabilitation Services (SRS) 1-888-369-4777 or Local SRS office www.srskansas.org/ISD/ees/food_stamp s.htm

Kansas Department of Health and Environment

1000 SW Jackson, Suite 220 Topeka, KS 66612 785-296-1320 www.kdheks.gov/news-wic/index.html

Road and Weather Conditions

Kansas Road Conditions

1-866-511-KDOT 511 www.ksdot.org

Senior Services

Alzheimer's Association

1-800-487-2585

American Association of Retired Persons (AARP)

1-888-OUR-AARP (687-2277) www.aarp.org

Americans with Disabilities Act Information Line

1-800-514-0301 or 1-800-514-0383

www.usdoj.gov/crt/ada

American Association of Retired Persons

1-888-687-2277 www.aarp.orq

Area Agency on Aging

1-800-432-2703

Eldercare Locator

1-800-677-1116 www.eldercare.gov/eldercare/public/ho me.asp

Home Buddy

1-866-922-8339 www.homebuddy.org

Home Health Complaints

Kansas Department of Social and Rehabilitation Services (SRS) 1-800-842-0078

Kansas Advocates for Better Care Inc.

Consumer Information 1-800-525-1782 www.kabc.org

Kansas Department on Aging

1-800-432-3535 or 785-291-3167 (TTY) www.agingkansas.org/index.htm

Kansas Foundation for Medical Care, Inc.

Medicare Beneficiary Information 1-800-432-0407

Kansas Tobacco Use Quitline

1-866-KAN-STOP (526-7867) www.kdheks.gov/tobacco/cessation.html

Older Kansans Employment Programs (OKEP)

785-296-7842 www.kansascommerce.com

Older Kansans Hotline

1-800-742-9531

Older Kansans Information Reference Sources on Aging (OKIRSA)

1-800-432-3535

Senior Health Insurance Counseling for Kansas

1-800-860-5260

www.agingkansas.org/SHICK/shick index.html

SHICK

1-800-860-5260

www.agingkansas.org/SHICK

Social Security Administration

785-296-3959 or 785-296-1491 (TTY)

www.srskansas.org

SRS Rehabilitation Services Kansas

785-296-3959

785-296-1491 (TTY)

www.srskansas.org

Suicide Prevention

Suicide Prevention Services

1-800-784-2433

www.spsfv.org

Veterans

Federal Information Center

1-800-333-4636

www.FirstGov.gov

U.S. Department of Veterans Affairs

1-800-513-7731

www.kcva.org

Education (GI Bill)

1-888-442-4551

Health Resource Center

1-877-222-8387

Insurance Center

1-800-669-8477

Veteran Special Issue Help

Line

Includes Gulf War/Agent

Orange Helpline

1-800-749-8387

U.S. Department of Veterans Affairs

Mammography Helpline

1-888-492-7844

Other Benefits

1-800-827-1000

Memorial Program Service

[includes status of headstones

and markers] 1-800-697-6947

Telecommunications Device for the Deaf/Hearing

Impaired

1-800-829-4833 (TTY)

www.vba.va.gov

Veterans Administration

Veterans Administration Benefits

1-800-669-8477

Life Insurance

1-800-669-8477

Education (GI Bill)

1-888-442-4551

Health Care Benefits

1-877-222-8387

Income Verification and

Means Testing

1-800-929-8387

Mammography Helpline

1-888-492-7844

Gulf War/Agent Orange

Helpline

1-800-749-8387

Status of Headstones and

Markers

1-800-697-6947

Telecommunications Device

for the Deaf

1-800-829-4833

www.vba.va.gov

Benefits Information and

Assistance

1-800-827-1000

Debt Management

1-800-827-0648

Life Insurance Information and

Service

1-800-669-8477

Welfare Fraud Hotline

Welfare Fraud Hotline

1-800-432-3913

V. Detail Exhibits

[VVV Research & Development INC]

Patient Origin & Access

[VVV Research & Development INC]



PO101E-2009 Annual

Discharges by Major Service, Age, and Patient County of Residence

	Tota	al	Pedia	tric			Adult	Medic	al/Surgi	cal									
	Discha	rges	Age 0	- 17	Age 18	- 44	Age 45	- 64	Age 65	- 74	Age 7	5 +	Psychia	atric	Obste	tric	Newb	orn	Surg
County	Cases	Pct	Cases	Pct	Cases	Pct	Cases	Pct	Cases	Pct	Cases	Pct	Cases	Pct	Cases	Pct	Cases	Pct	Pct
Pottawatomie, KS	384	43.6	12	3.1	15	3.9	58	15.1	22	5.7	184	47.9	1	0.3	52	13.5	40	10.4	11.2
Jackson, KS	249	28.3	8	3.2	12	4.8	37	14.9	44	17.7	87	34.9	2	0.8	35	14.1	24	9.6	13.7
Nemaha, KS	101	11.5	3	3.0	1	1.0	7	6.9	6	5.9	37	36.6	0		26	25.7	21	20.8	11.9
Marshall, KS	89	10.1	3	3.4	2	2.2	4	4.5	17	19.1	39	43.8	1	1.1	13	14.6	10	11.2	4.5
Shawnee, KS	19	2.2	0		2	10.5	0		2	10.5	6	31.6	0		6	31.6	3	15.8	15.8
Brown, KS	13	1.5	0		0		2	15.4	0		0		0		7	53.8	4	30.8	61.5
Riley, KS	6	0.7	0		0		1	16.7	0		0		0		3	50.0	2	33.3	33.3
Wabaunsee, KS	6	0.7	1	16.7	1	16.7	0		0		2	33.3	0		1	16.7	1	16.7	
Washington, KS	6	0.7	0		3	50.0	0		0		0		0		2	33.3	1	16.7	33.3
Other Counties	8	0.9	0		0		2	25.0	0		3	37.5	0		2	25.0	1	12.5	12.5
Hospital Total	881	100.0	27	3.1	36	4.1	111	12.6	91	10.3	358	40.6	4	0.5	147	16.7	107	12.1	12.4



Community HealthCare System, Inc. - Onaga, KS

PO101E-2010

Discharges by Major Service, Age, and Patient County of Residence

	Tota	al	Pediat	ric			Adul	t Medic	al/Surgi	cal									
	Discha	rges	Age 0 -	17	Age 18	- 44	Age 45	- 64	Age 65	- 74	Age 7	5 +	Psychia	atric	Obstet	tric	Newb	orn	Surg
County	Cases	Pct	Cases	Pct	Cases	Pct	Cases	Pct	Cases	Pct	Cases	Pct	Cases	Pct	Cases	Pct	Cases	Pct	Pct
Pottawatomie, KS	387	45.8	17	4.4	16	4.1	42	10.9	35	9.0	173	44.7	0		60	15.5	44	11.4	3.9
Jackson, KS	207	24.5	3	1.4	8	3.9	38	18.4	47	22.7	63	30.4	2	1.0	26	12.6	20	9.7	7.7
Marshall, KS	110	13.0	6	5.5	2	1.8	17	15.5	13	11.8	37	33.6	0		18	16.4	17	15.5	4.5
Nemaha, KS	109	12.9	1	0.9	0		11	10.1	11	10.1	48	44.0	1	0.9	22	20.2	15	13.8	11.0
Shawnee, KS	13	1.5	1	7.7	0		0		0		0		0		7	53.8	5	38.5	46.2
Texas Unknown County	6	0.7	0		0		6	100.0	0		0		0		0		0		
Other Counties	13	1.5	0		1	7.7	0		0		3	23.1	0		6	46.2	3	23.1	15.4
Hospital Total	845	100.0	28	3.3	27	3.2	114	13.5	106	12.5	324	38.3	3	0.4	139	16.4	104	12.3	6.6



Community HealthCare System, Inc. - Onaga, KS

PO101E-2011

Discharges by Major Service, Age, and Patient County of Residence

	Tota	al	Pedia	tric			Adul	lt Medic	al/Surgi	cal									
	Discha	rges	Age 0	- 17	Age 18	- 44	Age 45	5 - 64	Age 65	- 74	Age 7	75 +	Psychia	itric	Obste	tric	Newb	orn	Surg
County	Cases	Pct	Cases	Pct	Cases	Pct	Cases	Pct	Cases	Pct	Cases	Pct	Cases	Pct	Cases	Pct	Cases	Pct	Pct
Pottawatomie, KS	356	47.2	17	4.8	15	4.2	31	8.7	46	12.9	145	40.7	4	1.1	58	16.3	40	11.2	8.7
Jackson, KS	201	26.7	9	4.5	8	4.0	28	13.9	30	14.9	78	38.8	0		31	15.4	17	8.5	10.9
Marshall, KS	87	11.5	2	2.3	3	3.4	15	17.2	6	6.9	49	56.3	1	1.1	7	8.0	4	4.6	6.9
Nemaha, KS	77	10.2	10	13.0	1	1.3	18	23.4	10	13.0	22	28.6	0		8	10.4	8	10.4	3.9
Shawnee, KS	10	1.3	0		0		3	30.0	0		7	70.0	0		0		0		
Texas Unknown County	5	0.7	0		0		5	100.0	0		0		0		0		0		
Wabaunsee, KS	5	0.7	0		0		0		0		5	100.0	0		0		0		
Other Counties	13	1.7	3	23.1	0		2	15.4	1	7.7	2	15.4	0		3	23.1	2	15.4	7.7
Hospital Total	754	100.0	41	5.4	27	3.6	102	13.5	93	12.3	308	40.8	5	0.7	107	14.2	71	9.4	8.4



Pottawatomie County - KS Residents

PO103E - 2009 Annual

Discharges by Hospital, Age, and Major Service

	Tota	al	Pedia	tric			- Adult	Medica	ıl/Surgi	cal									
	Discha	rges	Age 0	- 17	Age 18	- 44	Age 45	- 64	Age 65	- 74	Age 7	5 +	Psychia	atric	Obste	tric	Newb	orn	Pct
Hospital	Cases	Pct	Cases	Pct	Cases	Pct	Cases	Pct	Cases	Pct	Cases	Pct	Cases	Pct	Cases	Pct	Cases	Pct	Surg
Mercy Rgnl Hith Ctr-Manhttn KS	618	31.2	11	1.8	42	6.8	78	12.6	90	14.6	145	23.5	2	0.3	89	14.4	161	26.1	26.4
Community HC System-Onaga KS	384	19.4	12	3.1	15	3.9	58	15.1	22	5.7	184	47.9	1	0.3	52	13.5	40	10.4	11.2
StormontVail HlthCre-Topeka KS	380	19.2	15	3.9	40	10.5	66	17.4	54	14.2	103	27.1	45	11.8	28	7.4	29	7.6	37.6
Wamego City Hospital - KS	236	11.9	7	3.0	15	6.4	30	12.7	34	14.4	147	62.3	2	0.8	1	0.4	0		0.4
St. Francis Hith Ctr-Topeka KS	201	10.1	0		20	10.0	42	20.9	34	16.9	52	25.9	1	0.5	26	12.9	26	12.9	43.3
Univ of Kansas Hospital-KC KS	63	3.2	7	11.1	16	25.4	25	39.7	7	11.1	5	7.9	1	1.6	1	1.6	1	1.6	46.0
Children's Mercy Hosp-KC MO	20	1.0	20	100.0	0		0		0		0		0		0		0		30.0
Geary Comm Hosp-Jnctn Cty KS	10	0.5	0		1	10.0	3	30.0	0		0		0		3	30.0	3	30.0	30.0
Salina Regional HIth Center-KS	9	0.5	1	11.1	0		2	22.2	1	11.1	0		3	33.3	1	11.1	1	11.1	33.3
* KS Residents/NE Hospitals	5	0.3	0		1	20.0	1	20.0	3	60.0	0		0		0		0		60.0
Overland Park Rgnl Med Cntr-KS	5	0.3	0		0		2	40.0	0		1	20.0	0		1	20.0	1	20.0	20.0
Saint Luke's Hospital of KC MO	5	0.3	0		0		0		2	40.0	1	20.0	0		1	20.0	1	20.0	60.0
Other Hospitals	47	2.4	1	2.1	13	27.7	9	19.1	8	17.0	2	4.3	5	10.6	5	10.6	4	8.5	44.7
Total	1,983	100.0	74	3.7	163	8.2	316	15.9	255	12.9	640	32.3	60	3.0	208	10.5	267	13.5	25.5



Pottawatomie County - KS Residents

PO103E - 2010 Annual

Discharges by Hospital, Age, and Major Service

	Tota	al	Pedia	tric			 Adult 	Medica	al/Surgi	cal									
	Discha	rges	Age 0	- 17	Age 18	- 44	Age 45	- 64	Age 65	- 74	Age 7	5 +	Psychi	atric	Obste	tric	Newb	orn	Pct
Hospital	Cases	Pct	Cases	Pct	Cases	Pct	Cases	Pct	Cases	Pct	Cases	Pct	Cases	Pct	Cases	Pct	Cases	Pct	Surg
Mercy Rgnl Hlth Ctr-Manhttn KS	581	29.8	21	3.6	23	4.0	93	16.0	77	13.3	146	25.1	3	0.5	80	13.8	138	23.8	25.3
Community HC System-Onaga KS	387	19.9	17	4.4	16	4.1	42	10.9	35	9.0	173	44.7	0		60	15.5	44	11.4	3.9
StormontVail HlthCre-Topeka KS	363	18.6	19	5.2	30	8.3	68	18.7	65	17.9	82	22.6	34	9.4	33	9.1	32	8.8	32.5
Wamego City Hospital - KS	251	12.9	2	0.8	7	2.8	24	9.6	49	19.5	165	65.7	4	1.6	0		0		
St. Francis Hlth Ctr-Topeka KS	184	9.4	1	0.5	21	11.4	36	19.6	34	18.5	44	23.9	2	1.1	23	12.5	23	12.5	39.7
Univ of Kansas Hospital-KC KS	51	2.6	6	11.8	6	11.8	26	51.0	7	13.7	0		4	7.8	2	3.9	0		35.3
Children's Mercy Hosp-KC MO	34	1.7	34	100.0	0		0		0		0		0		0		0		35.3
* KS Residents/NE Hospitals	11	0.6	1	9.1	0		1	9.1	4	36.4	4	36.4	0		1	9.1	0		27.3
Saint Luke's Hospital of KC MO	11	0.6	0		4	36.4	0		3	27.3	1	9.1	1	9.1	1	9.1	1	9.1	36.4
Geary Comm Hosp-Jnctn Cty KS	10	0.5	0		0		1	10.0	0		0		3	30.0	3	30.0	3	30.0	30.0
Salina Regional Hlth Center-KS	7	0.4	0		0		0		0		0		7	100.0	0		0		
Via Christi Rgnl MC-Wichita KS	6	0.3	0		0		3	50.0	1	16.7	1	16.7	1	16.7	0		0		66.7
Wesley Medical Cntr-Wichita KS	6	0.3	0		1	16.7	2	33.3	2	33.3	0		0		1	16.7	0		16.7
Lawrence Memorial Hospital-KS	5	0.3	0		1	20.0	1	20.0	1	20.0	2	40.0	0		0		0		20.0
Memorial Hospital - Abilene KS	5	0.3	0		0		0		0		0		5	100.0	0		0		
Other Hospitals	36	1.8	1	2.8	12	33.3	10	27.8	4	11.1	3	8.3	3	8.3	1	2.8	2	5.6	52.8
Total	1,948	100.0	102	5.2	121	6.2	307	15.8	282	14.5	621	31.9	67	3.4	205	10.5	243	12.5	21.5



Pottawatomie County - KS Residents

PO103E - 2011

Discharges by Hospital, Age, and Major Service

ASSOCIATION		D130	ina g	C	,	JP:cc	, , ,	90,	arra	س	0. 0.		_						
	Tot	al	Pedia	tric			Adult	Medic	al/Surgi	cal									
	Discha	rges	Age 0	- 17	Age 18	- 44	Age 45	- 64	Age 65	- 74	Age 7	5 +	Psychi	atric	Obste	etric	Newb	orn	Pct
Hospital	Cases	Pct	Cases	Pct	Cases	Pct	Cases	Pct	Cases	Pct	Cases	Pct	Cases	Pct	Cases	Pct	Cases	Pct	Surg
Mercy Rgnl Hith Ctr-Manhttn KS	565	29.8	8	1.4	40	7.1	90	15.9	68	12.0	141	25.0	4	0.7	88	15.6	126	22.3	24.1
StormontVail HlthCre-Topeka KS	374	19.7	17	4.5	38	10.2	81	21.7	50	13.4	71	19.0	52	13.9	34	9.1	31	8.3	29.9
Community HC System-Onaga KS	356	18.8	17	4.8	15	4.2	31	8.7	46	12.9	145	40.7	4	1.1	58	16.3	40	11.2	8.7
Wamego City Hospital - KS	208	11.0	1	0.5	8	3.8	9	4.3	39	18.8	149	71.6	2	1.0	0		0		0.5
St. Francis HIth Ctr-Topeka KS	177	9.3	5	2.8	11	6.2	48	27.1	30	16.9	46	26.0	0		18	10.2	19	10.7	44.6
Univ of Kansas Hospital-KC KS	62	3.3	2	3.2	20	32.3	22	35.5	6	9.7	4	6.5	1	1.6	5	8.1	2	3.2	37.1
Children's Mercy Hosp-KC MO	37	1.9	35	94.6	0		0		0		0		0		1	2.7	1	2.7	35.1
Salina Regional Hlth Center-KS	16	0.8	1	6.3	0		3	18.8	0		0		8	50.0	2	12.5	2	12.5	25.0
Saint Luke's Hospital of KC MO	15	0.8	0		1	6.7	2	13.3	3	20.0	6	40.0	0		2	13.3	1	6.7	33.3
Geary Comm Hosp-Jnctn Cty KS	12	0.6	0		3	25.0	2	16.7	1	8.3	0		0		3	25.0	3	25.0	50.0
Via Christi St.Fran-Wichita KS	9	0.5	0		2	22.2	4	44.4	1	11.1	1	11.1	1	11.1	0		0		44.4
Memorial Hospital - Abilene KS	8	0.4	0		0		0		0		0		8	100.0	0		0		
* KS Residents/NE Hospitals	7	0.4	2	28.6	1	14.3	3	42.9	0		1	14.3	0		0		0		42.9
Other Hospitals	52	2.7	6	11.5	8	15.4	14	26.9	6	11.5	8	15.4	5	9.6	2	3.8	3	5.8	46.2
Total	1,898	100.0	94	5.0	147	7.7	309	16.3	250	13.2	572	30.1	85	4.5	213	11.2	228	12.0	23.2

PO202E-2009 Annual

Market Penetration by Major Service, Age, and Patient ZIP Code of Residence

			COI	miiui	iity i	icari	II C	ii C D	ysic	111, 1	iic.	On	aga	, 113					A	Annual
V	LIV.	Marke	t Pene	etration	ı by N	Major S	Servi	ce, A	ge, ar	nd Pa	tient	ZIP (Code	of Res	siden	ce				
		Tota	al	Pedia	tric			- Adult	Medica	I/Surgi	cal									
ASSO	CHARLES TO SE	Discha	rges	Age 0	- 17	Age 18	- 44	Age 45	- 64 A	Age 65	- 74	Age 7	5 +	Psychia	atric	Obste	tric	Newb	orn	Surg
ZIP	City	Cases	Pct	Cases	Pct	Cases	Pct	Cases		Cases	Pct	Cases	Pct	Cases	Pct	Cases	Pct	Cases	Pct	Pct
66521	Onaga, KS	330	70.0	12	41.7	17	47.1	62	74.2	35	48.6	157	77.7	7	14.3	22	81.8	18	77.8	28.8
66436	Holton, KS	833	19.0	46	15.2	52	19.2	130	20.0	110	26.4	284	18.3	33	6.1	96	18.8	82	17.1	8.4
66536	Saint Marys, KS	319	30.4	18	22.2	21	9.5	34	8.8	27	11.1	93	39.8	8	0.0	59	45.8	59	35.6	15.8
66415	Centralia, KS	143	44.1	2	0.0	8	12.5	21	19.0	17	23.5	61	52.5	2	0.0	18	72.2	14	64.3	15.9
66427	Frankfort, KS	166	34.3	5	40.0	4	25.0	23	13.0	28	28.6	73	35.6	5	0.0	14	71.4	14	50.0	10.5
66540	Soldier, KS	74	54.1	1	100.0	3	66.7	13	38.5	13	61.5	26	46.2	0	0.0	10	70.0	8	62.5	27.3
66544	Vermillion, KS	47	51.1	0	0.0	0	0.0	4	25.0	13	53.8	25	52.0	3	33.3	1	100.0	1	100.0	0.0
66417	Corning, KS	55	38.2	2	50.0	4	0.0	9	22.2	4	0.0	14	14.3	0	0.0	11	72.7	11	72.7	25.0
66509	Mayetta, KS	283	7.1	8	0.0	32	0.0	76	6.6	39	7.7	45	13.3	14	0.0	37	13.5	32	3.1	7.7
66416	Circleville, KS	53	34.0	3	0.0	0	0.0	12	0.0	5	0.0	23	56.5	1	0.0	5	60.0	4	50.0	18.2
66432	Havensville, KS	40	37.5	2	100.0	7	28.6	6	66.7	4	0.0	15	46.7	3	0.0	2	0.0	1	0.0	12.5
66549	Westmoreland, KS	177	8.5	1	0.0	7	0.0	33	9.1	27	0.0	73	13.7	5	0.0	11	9.1	20	5.0	7.8
66439	Horton, KS	613	1.6	22	0.0	64	0.0	148	0.7	89	0.0	164	0.0	31	0.0	61	9.8	34	8.8	4.9
66538	Seneca, KS	465	1.9	15	6.7	30	0.0	51	0.0	69	1.4	203	1.0	12	0.0	45	6.7	40	5.0	2.2
66422	Emmett, KS	60	13.3	3	33.3	3	0.0	14	0.0	4	25.0	7	28.6	0	0.0	14	14.3	15	13.3	6.7
66547	Wamego, KS	739	1.1	23	0.0	88	2.3	101	1.0	110	0.0	226	0.9	24	0.0	63	3.2	104	1.0	1.1
66407	Belvue, KS	53	13.2	7	0.0	7	14.3	10	10.0	3	33.3	15	20.0	2	0.0	4	25.0	5	0.0	0.0
66550	Wetmore, KS	62	9.7	3	0.0	6	0.0	12	0.0	4	25.0	23	4.3	2	0.0	6	33.3	6	33.3	0.0
66614	Topeka, KS	3,742	0.2	145	0.0	340	0.0	667	0.0	477	0.2	1,055	0.0	310	0.0	389	1.0	359	0.3	0.3
66419	Denison, KS	51	9.8	1	0.0	3	0.0	6	0.0	11	27.3	8	0.0	4	0.0	10	10.0	8	12.5	14.3



Community HealthCare System, Inc. - Onaga, KS

PO202E-2010 Annual

Market Penetration by Major Service, Age, and Patient ZIP Code of Residence

		Tota	al	Pedia	itric			Adult	Medic	al/Surgi	cal									
		Discha	rges	Age 0	- 17	Age 18	- 44	Age 45	- 64	Age 65	- 74	Age 7	5 +	Psychia	atric	Obste	tric	Newb	orn	Surg
ZIP	City	Cases	Pct	Cases	Pct	Cases	Pct	Cases	Pct	Cases	Pct	Cases	Pct	Cases	Pct	Cases	Pct	Cases	Pct	Pct
66521	Onaga, KS	353	62.6	21	42.9	21	42.9	54	59.3	49	46.9	162	75.9	11	0.0	18	77.8	17	64.7	10.8
66436	Holton, KS	747	17.1	40	5.0	57	7.0	122	16.4	115	20.0	243	18.9	31	3.2	70	25.7	69	20.3	6.1
66536	Saint Marys, KS	339	30.7	27	14.8	15	0.0	34	17.6	34	8.8	75	42.7	10	0.0	76	44.7	68	36.8	8.5
66427	Frankfort, KS	196	32.7	6	66.7	6	16.7	29	44.8	25	24.0	86	14.0	5	0.0	18	77.8	21	66.7	8.3
66415	Centralia, KS	136	46.3	4	0.0	4	0.0	11	27.3	11	9.1	85	55.3	2	50.0	11	63.6	8	50.0	14.7
66544	Vermillion, KS	67	47.8	2	0.0	1	0.0	18	22.2	3	33.3	36	66.7	0	0.0	4	50.0	3	33.3	6.3
66540	Soldier, KS	74	40.5	4	25.0	6	16.7	15	33.3	24	54.2	10	40.0	4	25.0	7	42.9	4	50.0	11.1
66549	Westmoreland, KS	169	12.4	6	0.0	4	0.0	29	6.9	30	13.3	68	14.7	5	0.0	10	30.0	17	11.8	2.6
66422	Emmett, KS	55	32.7	2	100.0	7	28.6	5	0.0	9	11.1	10	30.0	1	0.0	11	54.5	10	40.0	12.5
66509	Mayetta, KS	329	4.6	13	0.0	36	0.0	82	7.3	59	0.0	44	15.9	17	0.0	39	2.6	39	2.6	0.0
66538	Seneca, KS	455	3.3	20	0.0	22	0.0	56	5.4	67	7.5	203	0.0	12	0.0	41	12.2	34	5.9	1.7
66432	Havensville, KS	38	34.2	3	66.7	9	22.2	10	20.0	6	50.0	6	66.7	2	0.0	1	0.0	1	0.0	0.0
66417	Corning, KS	46	26.1	5	20.0	4	0.0	13	23.1	2	0.0	5	20.0	1	0.0	9	44.4	7	42.9	10.0
66428	Goff, KS	53	20.8	1	0.0	3	0.0	14	14.3	15	33.3	9	0.0	1	0.0	7	42.9	3	33.3	16.7
66419	Denison, KS	75	12.0	5	0.0	8	0.0	10	0.0	29	31.0	12	0.0	6	0.0	3	0.0	2	0.0	0.0
66552	Whiting, KS	45	17.8	2	0.0	5	0.0	16	31.3	4	0.0	12	8.3	2	0.0	3	66.7	1	0.0	13.3
66604	Topeka, KS	3,517	0.2	203	0.0	342	0.0	704	0.0	355	0.0	786	0.0	403	0.0	377	1.1	347	0.9	0.5
x 99999	Unknown ZIP, XX					Market	share	analysis	s is no	t relativ	e to th	is ZIP C	ode.							i
66416	Circleville, KS	36	16.7	2	0.0	7	14.3	6	0.0	6	0.0	5	40.0	3	0.0	3	33.3	4	50.0	8.3
66418	Delia, KS	65	7.7	8	0.0	9	22.2	13	7.7	5	0.0	8	0.0	2	0.0	10	10.0	10	10.0	0.0
66547	Wamego, KS	716	0.7	31	0.0	42	7.1	100	0.0	115	0.0	249	0.0	23	0.0	63	1.6	93	1.1	0.0
																				_





Market Penetration by Major Service, Age, and Patient ZIP Code of Residence

		Tota	al	Pedia	tric			Adult	Medic	al/Surgio	al									
		Discha	rges	Age 0	- 17	Age 18	- 44	Age 45	- 64	Age 65	- 74	Age 7	5 +	Psychi	atric	Obste	tric	Newb	orn	Surg
ZIP	City	Cases	Pct	Cases	Pct	Cases	Pct	Cases		Cases	Pct	Cases	Pct	Cases	Pct	Cases	Pct	Cases	Pct	Pct
66521	Onaga, KS	279	62.0	19	57.9	18	55.6	55	38.2	51	66.7	87	82.8	13	15.4	20	70.0	16	56.3	24.5
66436	Holton, KS	720	16.1	32	6.3	52	11.5	129	17.8	96	16.7	231	20.3	31	0.0	79	17.7	70	11.4	4.3
66536	Saint Marys, KS	288	35.1	21	19.0	15	0.0	21	9.5	27	18.5	88	48.9	15	6.7	55	50.9	46	39.1	10.6
66415	Centralia, KS	104	37.5	10	40.0	5	0.0	21	28.6	16	31.3	30	60.0	1	0.0	11	27.3	10	30.0	8.3
66544	Vermillion, KS	60	60.0	0	0.0	1	0.0	8	50.0	14	35.7	34	76.5	1	100.0	1	0.0	1	0.0	0.0
66427	Frankfort, KS	161	21.7	5	20.0	5	0.0	33	33.3	24	0.0	65	21.5	2	0.0	15	40.0	12	25.0	9.4
66549	Westmoreland, KS	211	15.2	7	0.0	11	27.3	31	16.1	. 24	12.5	92	15.2	6	0.0	18	22.2	22	13.6	9.5
66540	Soldier, KS	80	35.0	4	75.0	7	14.3	18	11.1	18	27.8	18	50.0	4	0.0	7	71.4	4	75.0	14.3
66509	Mayetta, KS	377	7.2	21	9.5	38	0.0	93	1.1	64	9.4	65	21.5	20	0.0	41	7.3	35	2.9	2.8
66417	Corning, KS	44	54.5	2	100.0	4	25.0	14	71.4	7	57.1	8	37.5	1	0.0	4	50.0	4	50.0	0.0
66432	Havensville, KS	45	35.6	3	33.3	4	0.0	9	22.2	7	42.9	11	63.6	2	0.0	5	40.0	4	25.0	21.4
66422	Emmett, KS	47	29.8	2	0.0	10	10.0	6	16.7	0	0.0	5	0.0	2	0.0	11	54.5	11	54.5	0.0
66416	Circleville, KS	50	22.0	0	0.0	7	0.0	10	10.0	7	14.3	11	45.5	7	0.0	5	60.0	3	33.3	23.1
66547	Wamego, KS	712	1.4	28	0.0	55	1.8	122	0.0	95	1.1	212	0.9	38	2.6	73	4.1	89	2.2	2.2
66440	Hoyt, KS	157	5.1	13	7.7	20	5.0	30	0.0	23	4.3	33	3.0	8	0.0	15	13.3	15	13.3	2.0
66520	Olsburg, KS	50	12.0	1	100.0	8	0.0	16	0.0	5	0.0	14	35.7	1	0.0	2	0.0	3	0.0	0.0
66403	Axtell, KS	79	6.3	4	0.0	4	0.0	15	0.0	19	0.0	23	21.7	1	0.0	7	0.0	6	0.0	0.0
66508	Marysville, KS	558	0.9	10	10.0	46	0.0	92	0.0	100	0.0	257	0.8	22	0.0	13	7.7	18	5.6	0.7
66533	Rossville, KS	201	2.5	14	0.0	9	0.0	31	0.0	42	0.0	48	10.4	12	0.0	22	0.0	23	0.0	0.0
66534	Sabetha, KS	471	1.1	20	0.0	57	0.0	91	0.0	67	1.5	142	0.0	21	0.0	38	5.3	35	5.7	0.0
66538	Seneca, KS	380	1.3	16	12.5	17	0.0	49	4.1	54	0.0	156	0.6	11	0.0	38	0.0	39	0.0	0.0
66552	Whiting, KS	42	11.9	1	0.0	3	0.0	6	16.7	7	0.0	9	0.0	0	0.0	9	33.3	7	14.3	27.3
x 99999	Unknown ZIP, XX					Market	share	analysi	s is no	t relative	e to thi	is ZIP C	ode.							
																				1



OP TOT223E - 2009 Annual Hospital - 171354

Total Outpatient Visits and Market Share by Revenue Category and Patient County Code

																All
	Total	20149		20085		20131		20117		20177		20197		20087		Other
Revenue Category	Visits	Visits	%	Visits	%	Visits	%	Visits	%	Visits	%	Visits	%	Visits	%	Visits
1 Emergency Dept (45x)	1,455	807	64.3	188	5.9	122	8.9	138	6.7	78	0.1	50	5.6	2	0.1	70
2 Surgery (36x, 49x)	541	229	23.1	113	8.0	61	5.3	79	7.7	27	0.2	18	4.4			14
3 Observation (762)	223	110	11.6	39	5.3	29	7.1	27	5.7	6	0.1	2	0.6			10
11 Radiology-Diag (32x ex 322&323)	2,957	1,397	59.2	703	16.7	243	10.7	218	5.7	195	0.4	99	9.9	19	0.4	83
14 Nuclear Medicine (34x)	193	66	20.7	60	11.6	28	11.6	30	8.1	4	0.1					5
15 CT Scan (35x)	810	374	42.6	171	14.7	94	14.1	105	10.0	34	0.2	16	4.3	2	0.1	14
16 Mammography (401, 403)	686	330	24.7	119	10.5	101	15.1	118	8.8	8	0.1	3	0.8			7
17 Ultrasound (402)	732	337	42.1	148	18.0	87	15.6	84	9.9	31	0.4	13	6.6	2	0.2	30
19 Magnetic Resonance Tech (61x)	339	167	37.6	47	6.8	26	6.8	40	8.7	32	0.4	15	6.6	2	0.2	10
23 Pulmonary Function (46x)	38	20	12.4	7	3.0	2	1.6	4	2.7	2	0.0	1	1.2			2
25 Stress Test (482)	150	56	41.2	46	14.8	19	33.3	23	7.7	1	0.2					5
26 Echocardiology (483)	5	1	1.1	1	7.7	1	20.0	1	5.0			1	5.9			
35 Treatment Room (76x excl. 762)	230	137	23.9	37	2.7	22	2.0	23	3.2	4	0.0	2	0.5			5
36 Respiratory Services (41x)	28	14	35.0	8	23.5	2	4.1	4	3.7							
37 EKG/ECG (73x)	696	319	48.1	160	11.8	71	10.4	84	9.0	23	0.2	8	2.6	5	0.4	26
38 Cardiology (48x excl. 481-483)	246	108	57.5	70	15.2	24	10.5	25	6.5	5	0.3	8	14.3	2	1.0	4
42 Physical Therapy (42x)	1,136	522	63.3	241	33.5	114	16.4	165	19.6	41	1.5	25	14.0	5	1.5	23
43 Occupational Therapy (43x)	242	144	41.5	34	23.8	28	27.7	28	19.9	2	0.2	4	2.8			2
44 Speech-Language Pathology (44x	114	64	32.3	11	21.6	20	16.8	10	14.3	4	1.0	4	3.3			1
Actual visits in report	8,878	4,189	43.3	1,904	6.8	878	9.4	944	7.8	440	0.3	236	6.9	36	0.3	251
Actual unclassified visits	17,015	6,324	69.4	5,144	30.9	2,029	17.5	1,861	11.1	739	0.8	342	16.9	145	2.1	431
Actual total visits	25,896	10,515	55.9	7,048	15.6	2,907	13.8	2,806	9.7	1,179	0.5	578	10.6	181	0.8	682
ED visits admitted; not included	36	20	4.6	5	1.3	3	1.2	5	2.6	2	0.0					1

20149 is Pottawatomie, KS 20177 is Shawnee, KS

20085 is Jackson, KS 20197 is Wabaunsee, KS

20131 is Nemaha, KS 20087 is Jefferson, KS

20117 is Marshall, KS Other is All other counties



Community HealthCare System, Inc. - Onaga, KS

OP TOT223E - 2010 Annual Hospital - 171354

Total Outpatient Visits and Market Share by Revenue Category and Patient County Code

																All
	Total	20149)	20085		20131		20117	,	20177		20197		20087		Othe
Revenue Category	Visits	Visits	%	Visits	%	Visits	%	Visits	%	Visits	%	Visits	%	Visits	%	Visit
1 Emergency Dept (45x)	1,653	955	71.1	239	7.7	129	8.4	168	7.3	63	0.1	43	5.5	3	0.1	53
2 Surgery (36x, 49x)	445	179	17.9	78	5.4	49	4.5	76	7.7	25	0.2	14	2.9	5	0.3	19
3 Observation (762)	245	126	10.6	38	5.2	30	6.1	43	7.7	1	0.0	1	0.3			6
11 Radiology-Diag (32x ex 322&323)	3,339	1,569	50.1	826	19.8	289	12.8	251	6.3	207	0.4	89	8.2	23	0.6	85
14 Nuclear Medicine (34x)	187	64	21.6	66	13.0	18	7.4	26	8.1	4	0.1	1	0.8	3	0.6	5
15 CT Scan (35x)	806	352	34.4	201	16.5	102	16.5	88	8.9	26	0.2	11	2.6	8	0.5	18
16 Mammography (401, 403)	602	271	16.2	94	8.9	98	15.8	124	11.1	2	0.0	4	1.0	2	0.2	7
17 Ultrasound (402)	731	323	33.5	161	21.9	95	17.9	75	7.8	36	0.5	12	5.6	5	0.6	24
19 Magnetic Resonance Tech (61x)	301	162	27.6	49	7.2	26	6.9	36	9.6	13	0.2	5	2.1	1	0.1	9
23 Pulmonary Function (46x)	39	17	11.2	12	4.6	7	4.6	3	1.9							
25 Stress Test (482)	159	50	26.5	59	16.9	16	23.2	25	8.8	4	0.2	1	1.8	1	0.4	3
35 Treatment Room (76x excl. 762)	307	127	16.8	117	7.9	25	2.2	20	2.5	7	0.0	4	0.8	1	0.1	6
36 Respiratory Services (41x)	43	22	59.5	5	21.7	7	24.1	8	7.1							1
37 EKG/ECG (73x)	757	336	48.6	200	13.8	79	11.0	94	9.6	23	0.2	4	1.3	4	0.3	17
38 Cardiology (48x excl. 481-483)	245	104	41.8	75	14.3	21	14.6	31	16.5	9	0.3	4	4.8			1
42 Physical Therapy (42x)	1,148	580	48.7	261	37.7	134	20.7	98	15.1	19	0.7	34	15.1	11	3.3	11
43 Occupational Therapy (43x)	255	130	58.6	50	34.0	34	33.7	20	21.5	6	0.7	7	11.5			8
44 Speech-Language Pathology (44x	94	51	23.0	17	25.8	16	15.1	9	11.7			1	0.7			
Actual visits in report	9,301	4,371	36.1	2,208	8.0	937	10.4	886	7.5	411	0.3	209	5.4	61	0.4	218
Actual unclassified visits	16,826	6,626	53.6	4,801	29.4	1,955	17.3	1,817	10.8	782	0.8	356	13.2	119	1.6	370
Actual total visits	26,127	10,997	45.0	7,009	15.9	2,892	14.2	2,703	9.4	1,193	0.5	565	8.6	180	0.8	588
ED visits admitted; not included	107	58	12.7	19	4.4	9	4.5	20	10.9			1	0.4			
20140 i- D-tti- KC		in Indiana				20121 :-						- Manakall				

20149 is Pottawatomie, KS 20177 is Shawnee, KS

20085 is Jackson, KS 20197 is Wabaunsee, KS

20131 is Nemaha, KS 20087 is Jefferson, KS

20117 is Marshall, KS Other is All other counties



OP TOT223E - 2011 Annual Hospital - 171354

Total Outpatient Visits and Market Share by Revenue Category and Patient County Code

																All
	Total	20149		20085		20117		20131		20177		20197		20087		Other
Revenue Category	Visits	Visits	%	Visits	%	Visits	%	Visits	%	Visits	%	Visits	%	Visits	%	Visits
1 Emergency Dept (45x)	1,777	1,059	72.8	204	6.1	184	7.3	151	10.1	81	0.1	39	4.7	1	0.0	58
2 Surgery (36x, 49x)	515	189	18.2	155	11.0	78	9.0	50	3.7	26	0.2	9	2.0	1	0.1	7
3 Observation (762)	261	127	9.8	56	7.5	43	7.9	29	6.8	1	0.0					5
11 Radiology-Diag (32x ex 322&323)	3,666	1,658	48.7	1,003	22.8	344	8.8	265	11.4	196	0.4	92	8.2	22	0.5	86
14 Nuclear Medicine (34x)	204	55	13.4	93	15.8	24	7.6	24	8.8	4	0.1			2	0.3	2
15 CT Scan (35x)	871	340	31.1	267	19.4	88	8.5	104	15.2	34	0.2	11	2.3	3	0.2	24
16 Mammography (401, 403)	585	279	15.8	91	8.6	105	7.5	98	15.3	3	0.0	1	0.2			8
17 Ultrasound (402)	854	355	36.9	239	27.5	88	9.4	81	14.9	49	0.7	15	7.5	4	0.5	23
19 Magnetic Resonance Tech (61x)	337	167	25.2	63	8.2	47	11.2	24	6.2	22	0.2	7	2.6	1	0.1	6
23 Pulmonary Function (46x)	50	22	12.0	7	2.9	11	6.2	5	3.5			1	1.5	1	0.3	3
25 Stress Test (482)	175	46	16.8	76	18.2	23	8.9	22	25.0	4	0.1			2	0.5	2
26 Echocardiology (483)	2			1	2.2	1	0.2									
35 Treatment Room (76x excl. 762)	552	146	17.1	263	15.8	38	4.2	50	3.7	20	0.1	8	1.6	5	0.4	22
36 Respiratory Services (41x)	21	15	46.9	1	5.6	3	2.5	1	4.6							1
37 EKG/ECG (73x)	953	352	51.5	287	18.9	128	12.6	80	11.3	58	0.4	19	5.9	5	0.4	24
38 Cardiology (48x excl. 481-483)	270	87	28.8	110	16.7	26	15.5	30	16.5	7	0.1	2	1.5	2	0.5	6
42 Physical Therapy (42x)	1,354	526	45.7	431	48.2	204	26.5	125	16.9	16	0.6	22	9.8	4	1.2	26
43 Occupational Therapy (43x)	309	154	51.5	82	45.8	21	23.3	19	17.8			12	11.9			21
44 Speech-Language Pathology (44x	118	74	25.6	13	21.7	8	12.3	14	15.6			9	5.6			
Actual visits in report	10,622	4,566	34.7	3,017	10.0	1,134	9.1	916	9.6	462	0.3	212	5.1	47	0.3	268
Actual unclassified visits	18,671	7,462	56.5	5,380	31.4	2,020	12.3	1,887	14.7	906	0.9	453	16.5	150	2.0	413
Actual total visits	29,293	12,028	45.6	8,397	17.8	3,154	10.9	2,803	12.5	1,368	0.5	665	9.7	197	0.9	681
ED visits admitted; not included	38	13	5.1	10	3.6	9	10.3	6	7.7							

20149 is Pottawatomie, KS 20177 is Shawnee, KS

20085 is Jackson, KS 20197 is Wabaunsee, KS

20117 is Marshall, KS 20087 is Jefferson, KS

20131 is Nemaha, KS Other is All other counties

Town Hall Attendees Notes & Feedback

[VVV Research & Development INC]

£	IRS Cat	Name	Title	Organization	Address/City/ST/Zip	
1	City/Comm planners	Rob Cole	Director	Pottawatomie Economic Development	PO Box 288, 1004 Lincoln, Wamego 66547	
	City/Confin planners	DOD Cole	Director	Emergency Management,	207 N. 1st Street, PO Box 288,	
2	City/Comm planners	Chris Trudo	Director	Pottawatomie County	Westmoreland 66549	
3	Providers	Christy Koelzer	Fitness supervisor	CHCS	Onaga, KS	
4	Board members.	Dan Peters		Onaga Community Foundation	301 Leonard St., Onaga 66521	
5	Local clergy	Deb Kiker	CEO	Community Health Ministries	903 6th Street, Wamego 66547	
6	Political officials	Elizabeth Patton	District rep	Senator Moran	Topeka, KS	
7	Local clergy	Father John Reynolds	Catholic priest	St. Vincent DePaul	Box 396, 809 Clifton Street 66521	
8	Commissioners	Gary Yenzer	Commissioner District 1	Pottawotomie Co	PO Box 288, 207 N 1st Street, Westmoreland 66551	
9	Business rep	Jim Mees	Vice President	The St. Marys State Bank	905 East Bertrand, St. Marys 66536	
10	Providers	Joely Jellison	RN	CHCS	Topeka, KS	
11	Press	John D		Newspaper	Wheaton, KS	
12	Providers	John Matt Home health supervisor		CHCS	Bellvue, KS	
13	Board members.	Justin Boswell	Boswell CHCS Board Chair CHCS		17215 Onaga Road, Onaga	
14	Board members.	Karen Harder	en Harder CHCS Board member CHCS		17755 Golden Belt Rd, Wheaton 6655	
15	Public health official	Karen Matson	Grant coordinator	Pottawatomie County HD	Westmoreland, KS	
16	Education	Kristi Huttles	HH RN & USD 322 school nurse	CHCS	Centralia, KS	
17	Public health officials	Leslie Campbell	Director	Pottawatomie County HD	Westmoreland, KS	
18	Providers	Lois Lourdes	Director	CHCS	Onaga, KS	
19	Board members.	Mark Bouton	CHCS Board member	CHCS	15607 Hwy 63, Havensville 66432	
20	Providers	Monica Holthaus	CFO	CHCS	Centralia, KS	
21	Providers	Pam Bachman	Director	CHCS	Onaga, KS	
22	Providers	Paul Zidek	IT Director	CHCS	Onaga, KS	
23	Providers	Rosalind Lewis	CNO	CHCS	Onaga, KS	
24	Providers	Shelly Suther	Social Services	CHCS	808 Chestnut, Frankfort 66427	
25	Commissioners	Stan Hartwich	Commissioner District 3	Pottawotomie Co	PO Box 288, 207 N 1st Street, Westmoreland 66550	
26	Political officials	Terry Force	Mayor	Wheaton	342 Main, Wheaton 66521	
27	Public safety officials	Terry Seiver-Becker		Pawnee Mental Health	2001 Claflin Road, Manhattan 66502	
28	Providers	Theresa Dressman	Director of nursing	CHCS	Frankfort, KS	
20	Providers	Tonya Bush	Office Manager	CHCS	St. Mary's, KS	

Community Health Needs Assessment - Town Hall Activity Pottawatomie, KS (White cards) N=29

Today: What are the strengths of our community that contribute to health?

- 1 4 fitness/wellness centers
- 2 Access
- 3 Access and quality of care and providers
 - 4 Active kids and adults
 - 5 Adequate number of doctors
 - 6 Care available in all sections of county
 - 7 CHCS full service
 - 8 CHCS continues to grow and expand open new clinics
 - 9 Clinical care, 21 out of 100
- 10 Close knit community that cares about each other
- 11 Collaboration of care
- 12 Communities willing to assist those with health issues
- 13 Community health initiatives are accepted
- 14 Continuity of care
- 15 Economics Low unemployment & population
- 16 Elder care is excellent
- 17 Emergency access
- 18 Emergency responders in each area of the county.
- 19 Emergency response/911 system
- 20 EMS
- 21 EMS emergency preparedness
- 22 EMS system county wide
- 23 EMS system and ER access
- 24 ER
- 25 ER access is excellent
- 26 Faith based access
- 27 Fitness center
- 28 Fitness centers
- 29 Good ambulance/EMS
- 30 Good doctors
- 31 Good facilities
- 32 Good mix of young/old in population
- 33 Good partnerships
- 34 Good physicians
- 35 Good quality providers
- 36 Good resources
- 37 Great access to physician care in a timely manner
- 38 Great dedicated PCP
- 39 Growing more clinics
- 40 Growth in services (future)
- 41 Health care availability/choices available.
- 42 Health care providers well educated
- 43 Health department
- 44 Healthy living low mental, physical health needs less issues than other counties
- 45 Hospitals active in community

Community Health Needs Assessment - Town Hall Activity Pottawatomie, KS (White cards) N=29

Today: What are the strengths of our community that contribute to health?

- 46 Information system ehr process
- 47 Local hospital availability & quality.
- 48 Local pharmacies/fitness centers
- 49 Local physician availability, specialists and GP
- 50 Low unemployment
- 51 Mainly affordable care
- 52 Many providers (physicians) including specialists that are available to communities ac
- 53 Multiple sites from CHCS that have clinics
- 54 Number of primary care physicians to population
- 55 Nursing care
- 56 Outpatient services that allow patients to remain in their home town environment for t
- 57 Over 65 live at home
- 58 Patient care hospital get great reviews
- 59 People feel they are taken care of well by their providers/hospitals.
- 60 Personal attention
- 61 Pharmacies in communities
- 62 Pneumonia cases lower than CAH group
- 63 Preventative health is excellent here
- 64 Primary care abilities
- 65 Primary care available.
- 66 Progressiveness (forward thinking).
- 67 Providers who are active in their communities
- 68 Quality
- 69 Quality of care
- 70 Quick access
- 71 School nurse screenings & education
- 72 Schools interested in health
- 73 Three hospitals.
- 74 We have health care facilities in four of the county's nine communities.

Community Health Needs Assessment - Town Hall Activity Pottawatomie, KS (White cards) N=29

Today: Are there healthcare services in your community / neighborhood that you feel need to be improved and / or changed?

- 1 Addiction
- 2 Assistance program for uninsured
- 3 Assisted living capacity locally
- 4 Availability to complete more comprehensive school screenings need more time
- 5 Behavioral health
- 6 Charity care

Continue improving preventive education - doing well with fitness, need nutrition,

- 7 obesity, suicide
- 8 Counseling on obesity, smoking, drinking, exercise
- 9 diabetes
- 10 Diabetes screenings
- 11 Drugs and alcohol

Educational programs - expand or implement in the community targeting areas in

- 12 need obesity, nutrition, substance abuse, diabetes, & heart disease education
- 13 Elderly living alone
- 14 Flu shot/immunizations
- 15 Flu shots
- 16 Flu shots only 38%

Follow through - doctor recommends patient increase or begin exercise program - are

- 17 we making sure people take action?
- 18 Food assistance
- 19 Food assistance
- 20 Food assistance trending up
- 21 Get the marginally disabled back to work
- 22 Health education classes
- 23 Health fair screening testing
- 24 Healthier food choices in rural setting
- 25 Heart disease mortality trend
- 26 Lack of mental health services
- 27 Mammography screenings
- 28 Mammography/preventative care
- 29 Mental health
- 30 Mental health
- 31 mental health/behavioral care
- 32 More counseling
- 33 More needing food assistance
- 34 More pt education
- 35 Need assisted living
- 36 New facilities
- 37 New health facilities
- 38 Nursing home availability/affordability
- 39 Obesity
- 40 obesity
- 41 Obesity
- 42 Obesity

Community Health Needs Assessment - Town Hall Activity Pottawatomie, KS (White cards) N=29

Today: Are there healthcare services in your community / neighborhood that you feel need to be improved and / or changed?

- 43 People 65+ living alone
- 44 Percent of low weight births
- 45 Percentage of free lunch at schools
- 46 Physical exercise
- 47 Physical inactivity
- 48 Preventive care wellness education
- 49 Preventive health education
- 50 Program/education to encourage maternal health
- 51 School nurse
- 52 Senior care
- 53 Smoking cessation program
- 54 Social support
- 55 Stronger preventative services
- 56 Stronger support of food pantry
- 57 Suicide mortality trend
- 58 Suicide rates
- 59 Transportation
- 60 Transportation services
- 61 Unemployment
- 62 Uninsured
- 63 uninsured
- 64 Uninsured charity care
- 65 Uninsured number too high
- 66 universal coverage in future
- 67 Wellness education for general population
- 68 Wellness program at school
- 69 Wellness promotion
- 70 WIC
- 71 WIC

With aging population in home, more access to trained services to keep them in

72 home.

Pottawatomie County Town Hall Meeting Notes – 5/10/12 N=31

Intro from Greg & Leslie, Vince and all attendees

Background from Vince

Red – environmental quality, why 89 out of all the counties? Hard time believing that.

Positive Things:

- People over 65 are well enough to be living at their homes alone
- 4 facilities 3 hospitals in the county of the 9 communities, great access
- Great partnerships with the county, eachother, EMS
- Affordability
- Quality EMS and ER
- One doctor for every 1236 people
- Healthy living
- Schools interested in health; programs
- 21 out of 100 critical care?
- Creatively solve any issues that come up
- Very forward thinking board of directors for CHCS, looking into the future for the next 25 years
- Self assessment, 90% of people felt they were well
- People living alone, home health program
- Low unemployment, young people, great economy
- Faith based
- Access to pharmacies Onaga, st marys, Wamego, Westmoreland, manhattan
- Close knit communities that care about one another, general public
 - o Help each other with transportation
- Access to fitness centers, just about every community has one
 - o Onaga hospital, Wamego, St marys, Westmoreland,

Weaknesses:

- Availability of assisted living, expand it
- Infant immunization, room for improvement, some cultural
- Access to specialist care, have it but a lot of times it might have to be a certain day or certain week
- Availability for more school screenings, wellness preventative programs, budget has been cut back
- Uninsured number is really high, or underinsured
- Getting the marginally disabled back to work
- Resources for repair and replacement of facilities and equipment
- Funding for increased early childhood education and intervention

- Eating out, only choice in this community area is fried food or fattening access to healthy food when you eat out
- Increasing number of folks going on food assistance
- Underemployment rate?
- Employment but wages aren't high enough
- Breadwinner employment
- Not a lot of childcare facilities for working moms, drive out of the way to drop off kids
- Food assistance, a lot of need for help and it's no longer poverty, it's middle income
- Economic impact of health care assistance in this county is huge, compared to size of overall economy. Not recorded. K-12 health care... Congress and insurance companies to keep financing it.
- Social determinants of health, living conditions
- Over age 65 living alone, more services to continue to keep them in their home as long as possible; encourage home care and community based services
- Suicide rates too high demographic?
- Level of free care at hospitals higher than it needed to be
- Number of low birthweight babies and babies born before 37 weeks
- Moms that smoke
- More counseling and education to help people who are obese, mental health
 - o There's a lot of need

Notes:

- Different local numbers for county
- Explore Telehealth and Telemedicine

Public Notice & Invitation

[VVV Research & Development INC]

CHCS LOGO

NEWS

Date: April 23, 2012 For Immediate Release Media Contact: XXX

In order to gauge the overall health needs of XXX County residents, XXX Hospital is working together with the XXX County Department of Health to conduct a community wide health needs assessment. To ensure that all county residents have an opportunity to participant, the deadline to complete this assessment has been extended to **Friday May 4th, 2012.**

If you would like to participate and did not receive a mailed paper survey, please either complete assessment online by entering the following link into your browser https://www.surveymonkey.com/s/FWX6YY5log or drop by XXX Hospital and/or XXX Health Department to pick up a paper survey.

Again it is important that all assessment surveys be completed and returned by Friday May 4th, 2012. All survey responses are anonymous and completing the survey takes less than 10 minutes.

In addition, residents interested in discussing and prioritizing XXX County future health initiatives will have their chance on Thursday, May 10th, 2012. Currently, a Town Hall lunch meeting is being organized on that date at the XXX Community Center from 11:30 -1 pm. More information on how to participate will be released in a few weeks.

Community HealthCare System (CHCS) and Pottawatomie County Health Department are conducting an assessment to understand community health needs and desires in healthcare delivery in our county and CHCS service areas. In addition, we want to make sure that community members are involved in this process and would like to extend an invitation for your participation.

We are inviting you to a town hall meeting where we will discuss the current health care trends and needs of our communities. This town hall meeting will be an opportunity for you to share your experiences and suggestions regarding improvements to health care within Pottawatomie County and greater northeast Kansas region. Community HealthCare System and Pottawatomie County Health Department has retained the services of VVV Research and Development, Inc. from Olathe, KS to facilitate the meeting. Your input will be integrated into the final report and recommendations that will be CHCS and the Health Department. Please remember that this is your chance to join us for this very important community discussion and tell us what you think.

If your schedule permits, here are the details for the meeting that we are asking you to attend:

Community HealthCare System and Pottawatomie County Health Department Town Hall Meeting:

Where: Onaga Community Center, 100 Union Pacific Road

When: Thursday, May 10th

Time: 11:30 am – 1:00pm; lunch will be provided

If you have any questions or concerns, please contact Lorraine Meyer at 785-889-4657 ext. 1100. Again, we look forward to seeing you at this meeting and thank you for your participation.

Community HealthCare System and Pottawatomie CountyHealth Department announce a county-wide community health needs assessment

Community HealthCare System, working with Pottawatomie County Health Department announces plans to conduct a community health needs assessment for Pottawatomie County. The results of the survey will provide guidance to address identified health care needs and fulfill both federal and state mandates.

Information will be gathered using a comprehensive survey, both paper- and web-based. The survey is designed to measure Pottawatomie County residents' perceptions of health care delivery, access, and health practices. The week of April 9, 2012, surveys were mailed to 1,000 randomly selected Pottawatomie County residents. Residents who did not receive a paper survey, can pick up a copy at Community HealthCare System, Onaga and/or St. Marys campuses or Pottawatomie CountyHealth Department, or cantake the survey online by visitinghttps://www.surveymonkey.com/s/FWX6YY5

VVVResearch and Development, an independent research firm from Olathe, Kan., has been retained to conduct this county-wide research. All surveys must be completed and returned by <u>May 4th, 2012.</u> All survey responses are anonymous and the survey <u>takes less than 10 minutes</u> to complete.

A town hall meeting is planned for community members, May 10th from 11:30 to 1:00pm at the Onaga Community Center, 100 Union Pacific Road. Lunch will be provided. The purpose of this meeting is to discuss and prioritizefuturePottawatomie County health initiatives.

Primary Research Detail

[VVV Research & Development INC]

2012 Community Health Needs Assessment: Pottawatomie County, KS

We need your input. Community HealthCare System Onaga and Pottawatomie County Health Department are working together to conduct a community health needs assessment. (For more info www.chcs-ks.org or www.pottcounty.org)

With U.S. Health Reform, comes legislation to collect public opinion regarding community health care needs & preferences. In order to gather this information a confidential survey has been developed (for research purposes only). Thank you for your participation.

If you prefer, you can complete this same survey online by copying the following link into your browser: https://www.surveymonkey.com/s/FWX6YY5 Survey returns are due on Monday April 30th, 2012.

Part I: HEALTHCARE PERCEPTIONS & SATISFACTION

	Very Good	Good		Fair	Poor	Very Poor
OVERALL Quality of Care	O	0	(O	0	•
How satisfied are yo	u with each o	f the following	j? (Che	eck one box	per row)	
	Very Good	Good	Fair	Poor	Very Poor	N/A
a) Ambulance Service	•	•	•	0	•	0
b) Child Care	•	•	•	0	•	•
c) Chiropractor	•	•	•	0	•	0
d) Dentists	•	•	0	0	•	0
e) Emergency Room	•	•	0	0	•	0
f) Eye Doctor / Optometrist	•	•	0	0	•	0
g) Family Planning Services	•	•	•	•	•	O
h) Home Health	•	•	•	•	•	O
i) Hospice	•	•	•	•	•	•
j) Inpatient Services	•	•	•	0	•	•
k) Mental Health Services	•	•	0	0	•	0
I) Nursing Home	•	•	0	0	•	0
m) Outpatient Services	•	•	0	0	•	0
n) Pharmacy	•	•	0	0	•	0
o) Primary Care	•	•	0	0	•	0
p) Public Health Department	•	•	•	0	•	0
q) School Nurse	0	0	•	0	0	0
r) Specialist Physician Care	0	0	•	0	0	0
Other (please specify)						

a Problem O O O O O O O O O O O O O O O O O O O	Somewhat of	a Problem	Major Proble O O O O O O O O O O O O O O O O O O O	em D	on't Know
					0 0 0 0 0 0 0
					0 0
	0 0 0		0		0 0
	0		0		0
0	0		0		0
0	0		0		0
0	0		0		
0	0		_		Q
0			0		•
	•		0		0
0			•		0
	0		•		0
ncal health	care provid	ers are do	ning in addr	essing the b	nealth ne
s? (Check	one box per	row)			
					N/A
_		_		_	0
			_	_	0
_		_	_	_	0
_				_	0
_		_	_	_	0
_				_	0
0	•	0	0	0	0
	s? (Check	S? (Check one box per bod Good F	s? (Check one box per row) ood Good Fair O O O O O O O O O O O O O O O O O O O	s? (Check one box per row) ood Good Fair Poor O	Good Fair Poor Very Poor O O O O O O O O O O O O O O O O O O O O O O O O O O O O O O O O O O O O

(Check all that apply)					
a) Abuse / Violence	i) Mental Illness	☐ _{q)} Sexu	ally Transmitted Diseases		
b) Aging (Dementia)	j) Neglect	☐r) Suicid	r) Suicide		
c) Alcohol	k) Nutrition	s) Teen	s) Teen Pregnancy		
d) Alternative Medicine	☐I) Obesity	t) Tobac	co Use		
e) Child Care	m) Ozone	☐u) Unins	sured		
f) Chronic Diseases	n) Pain Management	Гv) Vacci	nations		
g) Family Planning / Birth Control	o) Poverty	w) Wate	r Quality		
h) Lead Exposure	p) Preventative Healthcare	x) Welln	ess Education		
Other (please specify)					
O Very Good O. Compared to a year ago	O Fair , how would you rate you	O Poor ur overall health in	Very Poor general now?		
O Much better than a year ago 11. Does your household ha O Yes	O About the same Ve a provider you use for O No		n a year ago		
f Yes, Please give Physician's name / Sp	ecialty / City				
12. Have you had a physica O Yes	l in the past 12 months?	•			
f no, why not? (Be specific)					
B					
. Do you follow these health	practices? (Check on Yes	ne box per row) No	N/A		
If over 50, have you had a colonoscopy?		0	9		
If male over 50, do you have annual	0	0	•		
prostate exams?					
If female over 40, do you have annual mammograms?	0	0	0		
If female, do you have a pap smear every other year?	•	0	0		
Do you get 2.5 hours a week of	Q	Q	O		

Moderately intense physical activity?

8. In your opinion, what areas need additional education or attention in our community?

	Yes		No	N/A
a) Eating right (Daily5+serving	gs-fruits/veg/wheat)		O	0
b) Using tobacco products v	veekly		O	•
c) Exercising 2-3 times week	cly 🔾		•	•
d) Consuming alcohol (more t	than 1 drink daily)		O	•
e) Receiving an annual flu sh	not O		O	•
art III: A LITTLE	MORE ABOUT	YOU		
5. What is your age	?			
O Under 18	O 18 - 44	Q 45 - 64	O 65 - 74	Over 75
6. Your gender?				
O Male O Fema	ale			
7. How would you	identify yourself	ř ?		
() a) Caucasian / White Am	nerican	0	d) American Indian / Native A	Maskan
O b) African American / Bl	ack American	0	e) Asian American / Pacific Is	slander
O c) Latino / Hispanic Ame	erican	Q f	f) Multicultural / Multiracial	
Other (please specify)				
8. How would you d	lescribe vour ho	usehold?		
○ Single	,		Married with children no lon	ger at home
Q Married		O!	Divorced	
Married with children at	t home	0	Other	
9. Regarding your I		coverage Wh	at type of health c	overage is you
primary plan? (Cho	ose one)			
O Private Insurance you p	urchased	00	Covered by Employer (emplo	yer pays total cost)
○ Medicare		0	Covered by Employer (you &	employer share cost)
		0.1	No Coverage (Uninsured)	
Medicaid		O i	3 (

Community Health						
	Pott CO Sample	Pott CO	Pott Ponk		CHCS Dist	CHCS Di
What is your home zip code?	N=244	Reply N=244	Pott Reply Rate		N=52	Reply Ra
Totals	906	3.098			52	
66422 - Emmett	18	4	22.2%		4	22.2
66432 - Havensville	20	9	45.0%		9	45.0
66521 - Onaga	67	39	58.2%		39	58.2
66540 - Soldier	7	0	0.0%		0	0.0
66407 - Belvue	19	6	31.6%			
66415 - Centralia	11	5	45.5%			
66416 - Circleville	5	1	20.0%			
66417 - Corning	5	2	40.0%			
66427 - Frankford	17	2	11.8%			
66436 - Holton	73	3	4.1%			
66509 - Mayetta	30	3	10.0%			
66520 - Olsburg	25	3	12.0%			
66535 - St. George	104	13	12.5%			
66536 - St. Marys	119	34	28.6%			
66544 - Vermillion 66547 - Wamego	5 315	2	40.0%			
66547 - Wamego 66549 - Westmoreland	315	50 24	15.9% 36.4%			
	66	44	36.4% NA			
Not given Totals	906	244 244	26.9%			
i utais	900	244	∠∪.570			
	KS CHNA					
	NORM		Pott CO		CHCS	
What is your age?	N=1984	%	N=244	%	Dist N=52	%
Jnder 18 (omit)	1	0.1%	0	0.0%	0	0.0
8 - 44	514	28.5%	59	27.6%	14	26.9
15 - 64	808	44.8%	102	47.7%	28	53.8
	045	12 60/	22	15.4%	8	15
	245	13.6%	33			
Over 75	234	13.0%	20	9.3%	2	3.8
65 - 74 Over 75 Totals	234 1802					15.4 3.8 100.0
Over 75 Fotals Your gender?	234 1802 KS CHNA NORM N=1984	13.0% 100.0%	20 214 Pott CO N=244	9.3% 100.0%	2 52 CHCS Dist N=52	3.8
Over 75 Fotals Your gender? Male	234 1802 KS CHNA NORM N=1984 338	13.0% 100.0% % 25.5%	20 214 Pott CO N=244 55	9.3% 100.0% % 26.3%	2 52 CHCS Dist N=52	3.8 100.0 % 23.1
Over 75 Fotals Your gender? Male Female	234 1802 KS CHNA NORM N=1984 338 987	13.0% 100.0% % 25.5% 74.5%	20 214 Pott CO N=244 55 154	9.3% 100.0% % 26.3% 73.7%	2 52 CHCS Dist N=52 12 40	3.8 100.0 % 23.76.9
Over 75 Totals Your gender? Male Female	234 1802 KS CHNA NORM N=1984 338	13.0% 100.0% % 25.5%	20 214 Pott CO N=244 55	9.3% 100.0% % 26.3%	2 52 CHCS Dist N=52	3.8 100.6 % 23.76.9
Over 75 Fotals Your gender?	234 1802 KS CHNA NORM N=1984 338 987	13.0% 100.0% % 25.5% 74.5%	20 214 Pott CO N=244 55 154	9.3% 100.0% % 26.3% 73.7%	2 52 CHCS Dist N=52 12 40	3.8 100.0 % 23.76.9
Over 75 Totals Your gender? Male Temale Totals How would you identify yourself?	234 1802 KS CHNA NORM N=1984 338 987 1325 KS CHNA NORM N=1984	13.0% 100.0% % 25.5% 74.5% 100.0%	20 214 Pott CO N=244 55 154 209	9.3% 100.0% % 26.3% 73.7% 100.0%	2 52 CHCS Dist N=52 12 40 52	% 23. 76. 100.
Over 75 Totals Your gender? Male Female Totals How would you identify yourself? A) Caucasian / White American	234 1802 KS CHNA NORM N=1984 338 987 1325 KS CHNA NORM N=1984 1308	13.0% 100.0% % 25.5% 74.5% 100.0%	Pott CO N=244 55 154 209 Pott CO N=244 206	9.3% 100.0% % 26.3% 73.7% 100.0%	CHCS Dist N=52 40 52 CHCS Dist N=52 51	% 23. 76. 100. % 98.
Over 75 Totals Tour gender? Male Temale Totals How would you identify yourself? D) Caucasian / White American D) African American / Black American	234 1802 KS CHNA NORM N=1984 338 987 1325 KS CHNA NORM N=1984 1308 6	13.0% 100.0% % 25.5% 74.5% 100.0% % 96.9% 0.4%	Pott CO N=244 55 154 209 Pott CO N=244 206 2	9.3% 100.0% % 26.3% 73.7% 100.0% % 96.3% 0.9%	CHCS Dist N=52 40 52 CHCS Dist N=52 51 1	% 23. 76. 100. % 98.
Over 75 Totals Your gender? Male Temale Totals How would you identify yourself? D) Caucasian / White American D) African American / Black American D) Latino / Hispanic American	234 1802 KS CHNA NORM N=1984 338 987 1325 KS CHNA NORM N=1984 1308 6	13.0% 100.0% % 25.5% 74.5% 100.0% % 96.9% 0.4% 1.0%	Pott CO N=244 55 154 209 Pott CO N=244 206 2	9.3% 100.0% % 26.3% 73.7% 100.0% % 96.3% 0.9%	CHCS Dist N=52 40 52 CHCS Dist N=52 51 1 0	% 23. 76. 100. % 98.
Over 75 Totals Your gender? Male Temale Totals How would you identify yourself? A) Caucasian / White American A) African American / Black American C) Latino / Hispanic American A) American Indian / Native Alaskan	234 1802 KS CHNA NORM N=1984 338 987 1325 KS CHNA NORM N=1984 1308 6 13	% 25.5% 74.5% 100.0% % 96.9% 0.4% 1.0% 0.2%	Pott CO N=244 55 154 209 Pott CO N=244 206 2 0	9.3% 100.0% % 26.3% 73.7% 100.0% % 96.3% 0.9% 0.0%	CHCS Dist N=52 40 52 CHCS Dist N=52 51 1 0	% 23. 76. 100. % 98. 1.3 0.0
Over 75 Fotals Fotals Fotals Fomale Fotals Fotals How would you identify yourself? A) Caucasian / White American B) African American / Black American C) Latino / Hispanic American A) American Indian / Native Alaskan A) Asian American / Pacific Islander	234 1802 KS CHNA NORM N=1984 338 987 1325 KS CHNA NORM N=1984 1308 6 13 3	% 25.5% 74.5% 100.0% % 96.9% 0.4% 1.0% 0.2% 0.2%	Pott CO N=244 555 154 209 Pott CO N=244 206 2 0 1	9.3% 100.0% % 26.3% 73.7% 100.0% 96.3% 0.9% 0.0% 0.5%	CHCS Dist N=52 40 52 CHCS Dist N=52 51 1 0 0	% 23. 76.: 100 % 98. 1.: 0
Fotals Fotals Fotals Fotals Formule Fotals Fotals	234 1802 KS CHNA NORM N=1984 338 987 1325 KS CHNA NORM N=1984 1308 6 13 3 3 4	% 25.5% 74.5% 100.0% % 96.9% 0.4% 1.0% 0.2% 0.2% 0.3%	Pott CO N=244 555 154 209 Pott CO N=244 206 2 0 1 1	9.3% 100.0% % 26.3% 73.7% 100.0% 96.3% 0.0% 0.5% 0.5% 1.4%	CHCS Dist N=52 40 52 CHCS Dist N=52 51 1 0 0 0	% 23. 76.9 100.0 % 98. 1.9 0.0 0.0
Fotals Fotals	KS CHNA NORM N=1984 338 987 1325 KS CHNA NORM N=1984 1308 6 13 3 4 13	% 25.5% 74.5% 100.0% % 96.9% 0.4% 1.0% 0.2% 0.2% 0.3% 1.0%	Pott CO N=244 555 154 209 Pott CO N=244 206 2 0 1 1 1 3	9.3% 100.0% % 26.3% 73.7% 100.0% 96.3% 0.9% 0.0% 0.5% 1.4% 0.5%	CHCS Dist N=52 40 52 CHCS Dist N=52 51 1 0 0 0	% 23. 76.: 100 % 98. 1.: 0 0 0
over 75 fotals four gender? fale female fotals fotal	234 1802 KS CHNA NORM N=1984 338 987 1325 KS CHNA NORM N=1984 1308 6 13 3 3 4	% 25.5% 74.5% 100.0% % 96.9% 0.4% 1.0% 0.2% 0.2% 0.3%	Pott CO N=244 555 154 209 Pott CO N=244 206 2 0 1 1 1 3	9.3% 100.0% % 26.3% 73.7% 100.0% 96.3% 0.0% 0.5% 0.5% 1.4%	CHCS Dist N=52 40 52 CHCS Dist N=52 51 1 0 0 0	% 23. 76.: 100 % 98. 1.: 0 0 0
Over 75 Totals Totals Totals Tour gender? Male Temale Totals How would you identify yourself? D) Caucasian / White American D) African American / Black American D) Latino / Hispanic American D) American Indian / Native Alaskan D) Asian American / Pacific Islander D) Multicultural / Multiracial Other (please specify)	KS CHNA NORM N=1984 338 987 1325 KS CHNA NORM N=1984 1308 6 13 3 4 13	% 25.5% 74.5% 100.0% % 96.9% 0.4% 1.0% 0.2% 0.2% 0.3% 1.0%	Pott CO N=244 555 154 209 Pott CO N=244 206 2 0 1 1 1 3	9.3% 100.0% % 26.3% 73.7% 100.0% 96.3% 0.9% 0.0% 0.5% 1.4% 0.5%	CHCS Dist N=52 40 52 CHCS Dist N=52 51 1 0 0 0	% 23. 76.: 100 % 98. 1.: 0 0 0
Fotals	234 1802 KS CHNA NORM N=1984 338 987 1325 KS CHNA NORM N=1984 1308 6 13 3 4 13 1350	% 25.5% 74.5% 100.0% % 96.9% 0.4% 1.0% 0.2% 0.3% 1.0% 100.0%	Pott CO N=244 555 154 209 Pott CO N=244 206 2 0 1 1 1 214	9.3% 100.0% % 26.3% 73.7% 100.0% 96.3% 0.9% 0.5% 0.5% 1.4% 0.5% 100%	CHCS Dist N=52 40 52 CHCS Dist N=52 51 1 0 0 0 0 52 CHCS	% 23. 76.9 100.0 % 98. 1.9 0.0 0.0 0.0
Fotals	KS CHNA NORM N=1984 338 987 1325 KS CHNA NORM N=1984 1308 6 13 3 4 13 1350 KS CHNA NORM N=1984	13.0% 100.0% % 25.5% 74.5% 100.0% 96.9% 0.4% 0.2% 0.2% 0.3% 1.0% 100.0%	Pott CO N=244 555 154 209 Pott CO N=244 206 2 0 1 1 3 1 214	9.3% 100.0% % 26.3% 73.7% 100.0% 96.3% 0.0% 0.5% 1.4% 0.5% 100%	CHCS Dist N=52	% 23. 76.9 100.0 % 98. 1.9 0.0 0.0 0.0 100.0
Over 75 Fotals Fotals Four gender? Male Female Fotals How would you identify yourself? A) Caucasian / White American D) African American / Black American E) Latino / Hispanic American American Indian / Native Alaskan A) Asian American / Pacific Islander Multicultural / Multiracial Other (please specify) Fotals How would you describe your household? Single	KS CHNA NORM N=1984 338 987 1325 KS CHNA NORM N=1984 1308 6 13 3 4 13 1350 KS CHNA NORM N=1984 303	13.0% 100.0% % 25.5% 74.5% 100.0% 96.9% 0.4% 1.0% 0.2% 0.3% 1.0% 100.0%	Pott CO N=244 555 154 209 Pott CO N=244 206 2 0 1 1 1 214 Pott CO N=244 38	9.3% 100.0% % 26.3% 73.7% 100.0% 96.3% 0.0% 0.5% 1.4% 0.5% 100%	CHCS Dist N=52 CHCS Dist N=52 CHCS Dist N=52 51 1 0 0 0 52 CHCS Dist N=52 CHCS Dist N=52	% 23. 76.9 100.0 % 98. 1.9 0.0 0.0 0.0 100.0
Over 75 Fotals Fotals Four gender? Male Female Fotals Fotals How would you identify yourself? A) Caucasian / White American B) African American / Black American C) Latino / Hispanic American American Indian / Native Alaskan A) Asian American / Pacific Islander Multicultural / Multiracial Other (please specify) Fotals How would you describe your household? Single Married	234 1802	13.0% 100.0% 25.5% 74.5% 100.0% 96.9% 0.4% 1.0% 0.2% 0.2% 1.0% 100.0%	Pott CO N=244 55 154 209 Pott CO N=244 206 2 0 1 1 3 1 214 Pott CO N=244 38 42	9.3% 100.0% % 26.3% 73.7% 100.0% 96.3% 0.9% 0.5% 1.4% 0.5% 100% ** ** ** ** ** ** ** ** ** ** ** ** *	CHCS Dist N=52 CHCS Dist N=52 CHCS Dist N=52 51 1 0 0 0 52 CHCS Dist N=52 CHCS Dist N=52 CHCS Dist N=52	% 23. 76.9 100.0 % 98. 1.9 0.0 0.0 100.0 %
Fotals Fotals Fotals Four gender? Male Female Fotals Fo	KS CHNA NORM N=1984 338 987 1325 KS CHNA NORM N=1984 1308 6 13 3 4 13 1350 KS CHNA NORM N=1984 303 435 440	13.0% 100.0% 25.5% 74.5% 100.0% 96.9% 0.4% 1.0% 0.2% 0.2% 100.0%	Pott CO N=244 55 154 209 Pott CO N=244 206 2 0 1 1 3 1 214 Pott CO N=244 38 42 70	9.3% 100.0% % 26.3% 73.7% 100.0% 96.3% 0.9% 0.5% 1.4% 0.5% 1100% 4% 17.8% 19.6% 32.7%	CHCS Dist N=52 CHCS Dist N=52 CHCS Dist N=52 51 1 0 0 0 52 CHCS Dist N=52 CHCS Dist N=52 1 1 1 1 1 1 1 1 1 1 1 1 1	% 23.: 76.9 100.0 % 98.: 1.9 0.0 0.0 100.0 % 19.: 32.: 32.:
Fotals Fotals Fotals Fotals Four gender? Male Female Fotals Fo	KS CHNA NORM N=1984 338 987 1325 KS CHNA NORM N=1984 1308 6 13 3 4 13 1350 KS CHNA NORM N=1984 303 435 440 382	13.0% 100.0% 25.5% 74.5% 100.0% 96.9% 0.4% 1.0% 0.2% 0.2% 0.2% 100.0%	Pott CO N=244 55 154 209 Pott CO N=244 206 2 0 1 1 3 1 214 Pott CO N=244 38 42 70 43	9.3% 100.0% % 26.3% 73.7% 100.0% 96.3% 0.9% 0.5% 1.4% 0.5% 1100% 4% 17.8% 19.6% 32.7% 20.1%	CHCS Dist N=52 CHCS Dist N=52 CHCS Dist N=52 51 1 0 0 0 52 CHCS Dist N=52 CHCS Dist N=52 CHCS Dist N=7 10 17 14	% 23. 76.9 100.0 % 98. 1.9 0.0 0.1 100.0 % 19.2 26.9
Fotals Fotals Fotals Fotals Four gender? Male Female Fotals Fo	KS CHNA NORM N=1984 338 987 1325 KS CHNA NORM N=1984 1308 6 13 3 4 13 3 4 13 1350 KS CHNA NORM N=1984 303 435 440 382 112	13.0% 100.0% % 25.5% 74.5% 100.0% 96.9% 0.4% 1.0% 0.2% 0.2% 0.3% 100.0% 16.9% 24.2% 24.5% 21.3% 6.2%	Pott CO N=244 55 154 209 Pott CO N=244 206 2 0 1 1 1 214 Pott CO N=244 38 42 70 43 8	9.3% 100.0% % 26.3% 73.7% 100.0% % 96.3% 0.9% 0.5% 1.4% 0.5% 100% ** ** ** ** ** ** ** ** ** ** ** ** *	CHCS Dist N=52 CHCS Dist N=52 CHCS Dist N=52 51 1 0 0 0 52 CHCS Dist N=52 CHCS Dist N=52 1 1 1 1 1 1 1 1 1 1 1 1 1	% 23. 76.9 100.0 % 98. 1.9 0.0 0.0 100.0 % 19.2 26.9 0.0
Over 75 Fotals Fotals Fotals Fomale Fotals How would you identify yourself? a) Caucasian / White American b) African American / Black American c) Latino / Hispanic American d) American Indian / Native Alaskan e) Asian American / Pacific Islander	KS CHNA NORM N=1984 338 987 1325 KS CHNA NORM N=1984 1308 6 13 3 4 13 1350 KS CHNA NORM N=1984 303 435 440 382	13.0% 100.0% 25.5% 74.5% 100.0% 96.9% 0.4% 1.0% 0.2% 0.2% 0.2% 100.0%	Pott CO N=244 206 21 214 Pott CO N=244 206 2 0 1 1 3 1 214 Pott CO N=244 38 42 70 43 8 13	9.3% 100.0% % 26.3% 73.7% 100.0% % 96.3% 0.9% 0.5% 1.4% 0.5% 100% 17.8% 19.6% 32.7% 20.1% 3.7% 6.1%	CHCS Dist N=52 CHCS Dist N=52 CHCS Dist N=52 51 1 0 0 0 52 CHCS Dist N=52 CHCS Dist N=52 CHCS Dist N=7 10 17 14	% 23. 76.9 100.0 % 98. 1.9 0.0 0.0 0.0 100.0

Community Healthcar	e Need	ls Ass	essme	nt 20°	12	
Regarding your health insurance coverage	KS CHNA NORM N=1984	%	Pott CO N=244	%	CHCS Dist N=52	%
Private Insurance you purchased	266	14.1%	33	14.6%	5	9.6%
Medicare	386	20.5%	42	18.6%	9	17.3%
Medicaid	23	1.2%	2	0.9%	2	3.8%
Covered by Employer (employer pays total cost)	204	10.8%	23	10.2%	5	9.6%
Covered by Employer (you & employer share cost)	821	43.6%	102	45.1%		59.6%
No Coverage (Uninsured)	73	3.9%	8	3.5%		0.0%
Other (please specify)	111	5.9%	16	7.1%		0.0%
Totals	1884	100.0%	226	100.0%	52	100.0%

	CHNA 2	012 Prim	ary Re	search	ı - Pottaw	atomie County KS N=244
						Over the past 2 years, did you or your
ID	Area HC rating	Your HC status	c1	c2	с3	household receive health care services outside of your county?
1068	Good	Good	ALL	OBG	SPEC	allergist gyn, Gl
1210	Good	Fair	ALT			Natural Health Care
1122		Good	CANC			Cancer
						Cardiology & Lung Specialists Staff Infestion
1048	Good	Poor	CARD	SPEC		treatment
1162	Good	Good	CARD	MAMO	OBG	Heart doctor mammogram pap test
1199	Good	Fair	CARD	ENDO	DENT	heart, kidney, periodiontal doctors
						Topeka, KS. Heartpacemaker, foot surgery,
	Good	Fair	CARD	FOOT	DENT	dental manhattan
	Very Good	Very Good	CHIR			Chiropractic
1107	Good	Good	CHIR	DENT	EYE	Chiropractor, dentist, optometrist
						(Three below) Periodontal care Primary
1106	Good	Good	DENT	PRIM	SPEC	physician care Specialty diagnostics
	Good	Good	DENT			Dental
-	Good	Good	DENT			dental
						Dental , Orthopedic, Orthodontist,
1089	Very Good	Good	DENT	ORTH	CHIR/EYE	Chiropractic, Optometrist
1019	Good	Very Good	DENT			Dental care
1136	Very Good	Good	DENT			Dental care
1139	Very Good	Good	DENT			dental services
1142	Good	Good	DENT			Dental services.
1194	Fair	Fair	DENT	GEN		Dental, General Medical
	Very Good	Very Good	DENT	OBG	FP	Dental, Gynecological, Family Practice
	Good	Good	DENT	OP		Dental, OP services
1100	Good	Good	DENT	ORTH		Dental, Orthopedic
1170	Good	Good	DENT	PEDS	OBG/CHIR	dental, pediatric, obstetrics, chiropractic
	Good	Good	DENT	PEDS	OBG/OTHIT	Dental, pediatrics
	Good	Good	DENT	LDC		dentist
	Very Good	Good	DENT			Dentist
11/3	very Good	Good	DENT			Dontat
1004	Very Good	Very Good	DENT			dentist in Silver Lake, KS shawnee
1185	Poor	Fair	DENT			Dentist OBGYN
	Good	Good	DENT	EYE		Dentist, Eye Doctor
1129	Fair	Good	DENT	EYE	SPEC/OBG	Dentist, Optometrist, Specialist Physician Care, Functional/Integrative care Women's Health
1093		Good	DENT		5. E5. GBG	Dentist, Primary Care
	Very Good	Good	DENT	SPEC		Dentist, specialist
11/0	very Good		DENT	J. LU		
1031	Very Good	Very Good	DENT	OBG	ORTH	Dentist, Well-woman care, ortho surgeon
1114	Good	Good	DENT	CHIR	FP	Many: Dental, Chiropractic, Family Physician.
1034	Good	Very Good	DERM	ENT		Dermatology, ENT
1182	Very Good	Fair	DIAB			Diabetic
	Very Good	Very Good	EMRM			ER
1078	Good	Good	EMRM			ER Care
1037	Fair	Very Good	EMRM			Er visits
1214	Good	Fair	EMRM			Mercy ER
1159	Good	Good	EMRM	GEN		Mercy Health Center Emergency Room, Doctors practice in Manhattan

	CHNA 2	012 Prim	ary Re	search	- Pottawa	atomie County KS N=244
	Area HC	Your HC				Over the past 2 years, did you or your household receive health care services
ID	rating	status	c1	c2	с3	outside of your county?
1052	Good	Good	ENT			ENT
1004	Cood	Cood	ENT	ENDO	LIBL/OBC	ENT, Tokeka, Renal, Manhattan/ Urology, Manhattan/ OB Hiawalta by choice
	Good	Good	ENT	ENDO	URL/OBG	·
	Very Good	Very Good	EYE			caterac surgery Eve Care
	Poor	Fair Fair	EYE	SUR		Eye Care, Topeka. Surgery, Topeka
	Very Poor		EYE		PAIN	eye,dermatology,pain management
	Very Good Good	Good Good	EYE	DERM	PAIN	Lasik surgery
	Very Good	Very Good	EYE			ongoing care for retinal occlusion.
	Very Good	Very Good	EYE			Optometrist
1005	very Good	very Good	ETE			Optometry - Dr. Carlye Williams - he has
1023	Very Good	Very Good	EYE			offices in Topeka, in between Stormont Vail and St. Francis, and in Junction City at the WalMart. We see him in Topeka.
1148	Very Good	Good	EYE			Retina associates in Topeka, St. Francis Hospital
1090	Fair	Good	FP			Family doctor in Topeka and Dentist in Wassego
	Very Good	Good	GAS			Endoscopy
1206	Good	Fair	GAS			gastrologist
1006	Very Good	Very Good	GAS			screening colonoscopy
1100	Dave	04	OFN	OTUD	DENT/DEDO	Annual physical & exam, blood work,
1109		Good	GEN	OTHR	DENT/PEDS	laboratory services, dental, pediatrician
1184	Fair	Fair	GEN			Doctors in KU Med KC Office visit, Dr. Raddi (neurologist) Tests at
1040	Very Good	Very Good	GEN	NEU		Mercy Hospitals
1039	Good	Very Good	GEN	DENT		Regular check-ups dental and medical
1011	Good	Very Good	IM	SUR	ова	Internal medicine, outpatient surgery, OB/Gy
	Good	Fair	IP			Hospital
1119		Good	IP			Hospital Care in Shawnee, Co.
1013	Very Good	Very Good	MAMO	OTHR		Mammogram and bone density testing.
1181	Good	Fair	MAMO			Mammogram, Riley Co.
1180	Fair	Fair	MAMO	DENT		mammography, orthodontist
1168	Very Good	Good	NEP			Nephrology
1029		Very Good	NEU			Dr. Divine Neurologist
1049	Fair	Poor	NEU			Neuro - KUMED
1147	Very Good	Good	OBG			A womans specialist
1155	Good	Good	OBG	EYE		Cervical bx. / check for possible detached retina.
1069	Good	Good	OBG	PEDS	ALL	GYN services, Pediatric Services, Immunizations
1003	Very Good	Very Good	OBG	PAIN		gyn, pain care/ESI
1053	Good	Good	OBG			ОВ
1061	Good	Good	OBG			OB- GYN
1046	Very Good	Poor	OBG	CARD	MAM/SPEC/G	OBGYN, Heart, Stroke, Mamogram, Genera Services
1161	Good	Good	OBG			Well Woman appt.
	Good	Good	ONC			oncology
1196	Fair	Fair	OP			Doctor in Manhattan
1110	Good	Good	OP			referred to doctor in Manhattan

I	Area HC					
ין טו	rating	Your HC status	c1	c2	с3	Over the past 2 years, did you or your household receive health care services outside of your county?
1				CZ.	CO .	
	Very Good	Good	OPT			Optometrist
1137 (Good	Good	ORTH			Hip replacement
	Very Good	Good	ORTH	ОРТН		Knee Surgery at Manhattan Surgurical Clinic and cataract surgery in Topeka
1101		Good	ORTH			ORTHOPEDIC
1070		Good	ORTH			Orthopedic in Manhattan, KS
1144 (Good	ORTH	CEN	CHID	orthopedic surgery Orthopedic Surgery and Seeing Physician Chiropracter Care
1002 0		Very Good	ORTH	GEN	CHIR	-
1166	Good	Good	ORTH	IFD		Orthopedics/Infecious Disease Surgery on hip in Topeka, we see dentist
1085	Good	Good	ORTH	DENT	CHIR/EYE	chriropractor and eye care in Holton, Jackson Co.
1123	Good	Good	ORTH	RAD		total hip replacement, MRI-CAT scan, tests.
	Verv Good	Good	OTHR			ESI TOPEKA
1110	voly dood	acca	O 11 II C			
1216 F	Fair		OTHR			I go to Cotton O'Neal all my Drs are there. I JUST MOVED HERE A FEW MONTHS
1143 \	Very Good	Good	OTHR			AGO
	Very Good	Very Good	OTHR			Inek Army Hospital, Ft Riley, KS
1083 F		Good	OTHR			Irwin Army Hospital, Ft. Riley, KS
1160 \	Very Good	Good	OTHR			Manhattan
1095		Good	OTHR	ОРТН		Radical Protatectomy, Ophtamologist care
	Very Good	Good	OTHR			Referred to Doctors in Topeka
_	Very Good	Very Good	OTHR			Riley
1073 F		Good	OTHR			Riley
1092		Good	OTHR			Riley, Shawnee
1115		Good	OTHR			Staff Infection caare
1099	Good	Good	OTHR			We doctor in Topeka
1120 F	Fair	Good	OTHR			We go to Manhattan Su Health Care
1016		Very Good	OTHR			We have to go to Manhattan (Riley Co) for all our health care, everything marked very poor in #2 above
1205 F		Fair	PAIN	ORTH	DENT	pain management, orthopedic specialist, dentist
1203	Good	Fair	PEDS			Childrens Murcy KC
1018 F		Very Good	PEDS	CHIR		College Student out of area hurt football. Pedis and Chiro.
1126	Good	Good	PEDS			Pediatric care in Riley Co.
1178 F	Fair	Good	PEDS	вн	DENT/EYE/OB	Pediatric services, behavioral counseling, dental, eye care, OB/GYN
1132	Good	Good	PEDS	SPEC		Pediatrician, Specialty Drs (childrens mercy)
1183		Fair	PHAR	J. 25		Wal Mart Pharmacy , Holten, KS
	Very Good	Very Good	PHY	NUTR		Physical Therapy- Riley Co.; Mercy Light weight loss program- Riley Co.
1032 \	Very Good	Very Good	PNEO			Newborn had to go to Topeka for jaundice. Just some lights did the trick and a big hospital bill.

	CHNA 2	012 Prim	ary Re	search	ı - Pottawa	atomie County KS N=244
ID	Area HC rating	Your HC status	c1	c2	с3	Over the past 2 years, did you or your household receive health care services outside of your county?
1193	Fair	Fair	PRIM	SPEC	RAD	Primary & specialist care as well as hospitalization, tests, and x-rays and scans.
1082	Good	Good	PRIM	DENT	EYE	Primary Care, Dental, Vision (Riley Co.)
1215	Fair	١	PRIM	DENT		Primary care, dentist
1077	Good	Good	PRIM	DENT	SPEC	Primary Care, Dentist, Specialist
1081		Good	PRIM			Primary care, Manhattan, Westmoreland, Clinic closed
1164	Good	Good	PRIM	OBG		Primary doctor, and Women's Health Group
1079	Good	Good	PRIM	DENT	EYE/CHIR	Primary, Dentist, Optometrist, Chiropractic
1165	Very Good	Good	RAD			Radiation treatment in Topeka, Ks
1025	Very Good	Very Good	RHE			Rheumatologist from Topeka
1145	Very Good	Good	RHE			Rheumatologist in Topeka
1201	Fair	Fair	SPEC	CHIR		lab work in topeka, cost in 66536 is too high chiropractor in manhattan - don't like the ones in 66536
1056	Very Good	Good	SPEC	ORTH		specialist-orthopedic
	Good	Poor	SPEC	CARD		Specialized health care as recommended by local care: cardlologist. Care for staff infection
1105	Very Good	Good	SPEC	NEU	RHE/FOOT/SF	Specialty providers- Neurologists, Rheumatologist, Podiatrist, Nuclear stress test, MRI. MRI truck comes to town but specialist have said not good quality.
1167	Very Good	Good	SPEC			Specialty visit
1149	Very Good	Good	SUR			Major Surgery
1154	Good	Good	SUR			Surgery
1173	Good	Good	SUR			surgery
1212	Good	Fair	SUR			surgery
	Good	Good	SUR	OTHR		Surgery and Acute care stay in hospital
1151		Good	SUR			Surgery.
	Very Good	Very Good	URL			Urologic care Manhattan
	Very Good	Good	URL			Urology consult to Mercy
	Good	Good	URL			Urology Services
1038	Good	Very Good	URL			vasectomy

	CHNA F	Prima	ry R	esearcl	1 - Pottsawatomie County KS N=244
ID	Area HC rating	c1	c2	с3	Are there healthcare services in your community / neighborhood that you feel need to be improved and / or changed? (Please be specific)
1006	Very Good	ACC			Availability of physicians
1081		ACC			Be nice to have Westy Center reopen.
1048	Good	ACC	FAC		Emergency treatment area - size and newest equipment available Computer Health records
1012	Very Good	ACC	DOCS		It would be nice to have doctors in one place instead of only in onaga one or 2 days of the week (our doctor) we don't want to see others if possible.
1162	Good	ACC	DOCS	SPEC	Its hard to get into see the doctor. We must need more doctors in the area Maybe more specialists.
1109	Poor	ACC			Services are neither advertised or promoted in the community. I have no idea what services are available, if any.
1126	Good	ACC			Urgent Care. In todays world, it's difficult to schedule an appointment with a doctor, 2-3 weeks out. If I have an issue to address, I don't have the time to wait.
. 120	3004	, 133			Would like to see more access to physicians and dentist for the
1161	Good	ACC	DOCS	DENT/INS	
					Public Immunizations at the Public Health Department- Bill private
1069	Good	ALL	DOH		insurance
1023	Very Good	ALT	PEDS		I hear a lot of people consult Dr. Rhoades in Topeka for alternative medicine. There are also those who see pediatric care in Topeka/Manhattan, though we love Dr. Carroll.
1150	Good	вн			mental health
1174	Good	вн			mental health
1121	Good	вн			Mental Health.
1025	Very Good	DEN	INSU		More dentists that take medicaid and uninsured.
1049	Fair	DENT	FINA		Dental care on a sliding scale
1158	Good	DENT	ACC	EMRM	dentist options people should know which doctor is available after hours at the hospital if it is an emergency situation and local hospital is unable to handle entire care, person should start at hospital that can handle all
1111	Very Good	DENT			I believe there could be dental care in Westmoreland
1106	Good	DENT	FIT		Wamego could use another dentist Pott Co could use a periodontist We could all use new trails; opportunities for hiking, biking, running, etc Wamego desperately needs a large, indoor, heated year-round pool with a major exercise facility included
1210	Good	DENT	CHIR	ALT/BH	We need a local dentist, chiropractor and a natural healthcare provider and mental health care provider.
1167	Very Good	DERM	OBG		No dermatology, No gynecology
1002	Good	DERM	вн		Not access to all specialities such as Dermatology Mental Health Services need to be available locally
	Very Good Good	DIAB DOCS	CARD	SPEC/NUT	Physicians Specializing in Diabetes for both old and children so don't have to travel to Topeka for a Specialist Need Cardiac Rehal availability Need Bariatric Physicians specializing in weight loss programs Need Dermatogist availability Need Chiropracter similar to Alternative Medicine in Wamego and Manhattan to be in Onaga Need more expertised providers
					Need more female internists. Need better dentists since mine is
1151	Fair	DOCS	IM	DENT	the best & he is getting ready to retire.
1208	Poor	DOCS			Yes all, physicians need to be more attentive and act like they actually care about the people they are caring for.

	CHNA I	Prima	ry R	esearcl	1 - Pottsawatomie County KS N=244
	A 110				Are there healthcare services in your community /
TD	Area HC	61	62	62	neighborhood that you feel need to be improved and / or changed? (Please be specific)
ID	rating	c1	c2	c3	
1018	Poor	DOCS			Yes to listen to the patient and confidentiality
1027	Fair	EMRM			The ER 'S in this county are horrible. We go to manhattan for our healthcare needs.
	1				
1005	Very Good	EYE			Optometry ER update; In-patient rooms amd computerized records. I would
					like to see a way to be able to see the same Doctor or Doctor
					Technician, not a different one each time I have to have an
1047	Good	FAC	DOCS		appointment.
1083	Fair	FAC	DOCS	DENT	Need more Physician Clinics, Dentists
					Onaga and Holton Hospital are a joke. Might as well go to
1188	Very Poor	FAC	DOCS		graveyard.
1115	Good	FAC			Update hospital
1101	Good	FAM	ORTH		FAMILY PLANNING SERVICES, ORTHOPEDIC CARE
					Family planning. Access for high school students to comprehensive
					sex education including contraception. Women's health and
					wellness services. Home health care & in home help for aged to
					avoid rest homes. Increased access to hospice. In every case car
					that is affordable. And help to reduce the amount of money that
1193	Fair	FAM	WELL	OBG/HH/H	goes to health insurance and the drug companies instead of care.
					We need to have compone in St. Manya who will address Family
1063	Fair	FAM			We need to have someone in St. Marys who will address Family Planning issues on a daily basis instead of once a month!!!
	Good	FINA			cost needs lowered
1000	Good	I IIVA			COST NOCOS IONOCOS
					fitness center, assisted living ,gyn and obstetrics,
					orthopedics,improved and updated out patient clinics esp. physical
1068	Good	FIT	NH	OBG/ORT	therapy occupational therapy and speech therapy
1166	Good	FIT			Need a fitness center/pool
1041	Good	FIT			We need a community fitness center, badly!!
					More family practice physicians. No assisted living facility very
1180	Fair	FP	NH		close. Residents have to move away from family, friends.
					If childcare is considered healthcare, it definitely needs to be
1170	Cood	KID			improved and there are no preschool services in Westmoreland at all.
	Good		DI.		
	Good	KID	ВН		More Daycare, Mental Health Services
	Good	KID			We need day care centers in Onaga for our Children
	Good	MAMO			digital manography
1116	Good	NH			Assisted living facility!
					I feel that the number home in Onese peeds to be improved.
					I feel that the nursing home in Onaga needs to be improved. I do not feel comfortable putting any of my family members there. We have
1060	Good	NH			used the nursing home in another county.
	Very Good	NH			Nursing Home
114/	Tery Good				nursing home is not worth the cost - patients don't get bathes more
					than once maybe twice a week - and that's just one example of poo
1201	Fair	NH			service
1165	Very Good	NH			Onaga needs a better nursing home.
	Good	NH			We desperately need assisted living.
	1				-
1070	Good	ORTH	DERM		Would like to see different orthpedic providers and dermatology
1207	Very Poor	OTHR			All
	Good	OTHR			Demathology
	Fair	PEDS			Pediatric care - more thorough, learning disabilities

	CHNA Primary Research - Pottsawatomie County KS N=244					
ID	Area HC rating	c1	c2	с3	Are there healthcare services in your community / neighborhood that you feel need to be improved and / or changed? (Please be specific)	
1108	Good	PHAR			We need a better pharmacy	
1073	Fair	PRIM			more primary care doctors	
1129	Fair	PRIM			Shortage of Primary care physicians and no available functional medicine/integrative care, available here (only in KC)	
1181	Good	RAD	ACC		Yes, I wish there could be more leniency on X-rays, etc	
1113	Good	REC	OTHR		athletic training service to area school athletes needs to be expanded	
1084	Good	SNUR			school nurse for alma schools	
1067	Very Good	SPEC			more specialists on regular basis	
1043	Good	SPEC			Specialist are not available very often or are out of town.	
1122		SPEC	GEN		Specialist, Medical	
1033	Very Good	SPEC	ORTH		We're a small community so I know it's hard to get specialist here. Having orthodontic care closer to home would be nice - or at least the 6 mo check up visits that only take 10 min but we have to drive 60 min one way to get to the appt.	
1141	Very Good	SUR			Like to see more surgery services.	
1194	Fair	WAIT	ACC	EMRM	Better Emergency Service, Faster	
1019	Good	WELL	STRK	DIAB/OBE	Education for the community on Stroke, diabetes, obesity, heart disease, smoking	

	CHNA Prin	nary F	Resea	rch - P	ottawatomie County KS N=244
ID	Area HC rating	c1	c2	с3	Does our community need any additional healthcare providers? If Yes
1081		ACC	DOCS	АМВ	A doctor near area. Was 20 miles from any westy 22 miles - Wamego 20+, Manhattan 20. Ambulance service quick to reach us in need. let have 1st alert near by walk daily away from our aerea.
	Very Good	ACC			Takes a long time to get an appointment even when sick.
1012	Very Good	ACC	FAC	DOCS	They are spread out over different clinics, would be nice to stay in one area so can see your own doc when needed.
1194	Fair	ALT			Alternative Medicine
1210	Good	ALT	INSU		Natural Health Care - in all areas, from education of this kinder & more self managed alternative, to Drs specializing in the different areas, available in other places. For people without insurance, this is a far less expensive alternative & it is very empowering to people like me who choose other avenues of healing.
1037	Fair	AMB			It needs four fully staffed ambulances instead of 3
1178	Fair	вн			Assistance with behavioral health issues and learning disabilities for children.
	Very Good	CHIR	DENT	EYE	Chiro, Dentist, Eye Doctor
	Very Good	DENT			Dental
1170	Good	DENT	PEDS		dental, pediatric
1020	Very Good	DENT			dentists
1205	•	DENT	SPEC		dentists, more options for speciality "out reach"
1111	Very Good	DENT			More local dentists
	Good	DENT	SPEC	FIT/NUTF	periodontist dentist specialists personal trainers dietitians smoking cessation (inpatient)
1042	Very Good	DERM			Dermatology
1002	Good	DERM	MENT		Dermatology Mental Health
1167	Very Good	DERM	OBG		Dermatology, Gynecology
1139	Very Good	DERM	OPTH	ORTH	dermatology, ophthamology, orthopedics
1149	Very Good	DIAB	NEU	DERM	Availability in Specialists in Diabetes, Weight Loss, Dermatology
1027	Very Good	DOCS			If there were more, few people would go to Riley Co.
1115	Good	DOCS			More Doctors in Onaga Clinic/Hospital. Never know what provider you are going to have to see -not continuity with same healthcare provider.
1172	Good	DOCS			More doctors.
1105	Very Good	DOCS	ACC		Most of the providers are full, there are a couple of providers that are but they are accepting only by application. New faces with the love for medicine. Still are fresh to the
1018	Poor	DOCS			system and have not gotten under the polictical control of state issues.
1016		DOCS			Oroburg has no healthcare practice of any kind.
	Good	DOCS			The doctors in the area have a full case load and don't take new patients.
	Very Good	DOCS			The share our local providers with 2 others area clinics
	Very Good	DOCS			We can always use more doctors in these small communities

	CHNA Prin	nary F	Resea	rch - P	ottawatomie County KS N=244
					Does our community need any additional healthcare
	Area HC rating	c1	c2	с3	providers? If Yes
	Very Good	DOCS			we can always use more.
1063		FAM			Full time Family Planning
	Good	FIT	REC		expand athletic training service
1049		FP			family health providers
	Good	GEN			gen practioner
	Good	GEN			general practioner
1008	Good	GEN			general practioners
1100	Good	нн			Better care home in the Onaga community for the elderly
1028	<u> </u>	НН			More home health care providers
	Good	HOSP			Hospice
	Good	NEU			Nuerologist
	Good	NH			Assisted living facility.
	Good	NH			More nursing home space.
	Good	ONC			Oncologist
	Good	ONC	DERM		oncology, dermatology
	Good	ORTH	DERM		orthopedic and dermatology
1070	<u> </u>				,
					Since we live in a very rural area and the baby boomers
					are aging, the need for specialty in geriatrics is, in my
1180		OTHR	SPEC		opinion, greatly needed.
1158	Good	PEDS	CARD		pediatrician cardiologist
1071	Very Good	PEDS	ALT		Pediatrician, Alternative Medicine - Dr. Rhodes
1083		PEDS	OTHR		Pediatrician, Geratrician
1090		PEDS	OTHR	SPEC	Pediatricians and Geriatric providers
-	Good	PEDS	O TTILL	0. 20	pediatrics
	<u> </u>				F - 1 - 1 - 1 - 1 - 1 - 1 - 1 - 1 - 1 -
1023	Very Good	PEDS	ALT		Perhaps a pediatrician. Access to alternative medicine.
1173	Good	PEDS	SPEC	OTHR	Specialists-geriatric, pediatric
	., .				I would love to see a CNM who does prenatal
1031	Very Good	PNEO	OBG		appointments and well-woman care.
					If I have to wait 2-3 weeks to see my primary care
1126	Good	PRIM			physician, than we are short on healthcare providers.
	Very Good	PRIM			more choice in primary care
	•				
1073	Fair	PRIM	SPEC		More primary care physicians, acess to specialists
1010	Cood	DDIA.	ENDO	CAS	More primary care. Could use endocrinology and GI specialties
1019	Good	PRIM	ENDO	GAS	Primary care doctors or Physician Assistants or Nurse
1193	Fair	PRIM	DOCS	STFF	Practioners
1109		PRIM	PEDS	DENT	primary care, pediatrician, dentist,
					, ,
					Shortage of primary care physicians and specialists, could
	Fair	DD!!	0050		not find any functional medicine/integrative care physicians
1129	rair	PRIM	SPEC		providers anywhere in surround area (had to go to KC)
					So a person doesn't have to see a different provider when
					need health care needs arise,. Very glad someone is
					always able to see me, but would have a better flow, if had
1047	Good	PRIM	ACC	DOCS	one main provider that knows your past history.
					Would be so nice to have a primary doctor you could see
					when needed, not have providers traveling around so
1048	Good	PRIM			much, you never know who you may have help you.

	CHNA Primary Research - Pottawatomie County KS N=244								
ID	Area HC rating	c1	c2	с3	Does our community need any additional healthcare providers? If Yes				
1056	Very Good	SPEC	OTHR		geriatrician				
1200	Good	SPEC			I AM SURE THERE ARE MORE SPECIALIZED SERVICES THAT COULD BE PROVIDED IF POSSIBLE, BUT I CAN'T THINK OF THEM AT THE MOMENT				
1151	Fair	SPEC	IM	DENT	Need specialized care for geriatrics. Need more female internists. Need better dentists.				
1188	Very Poor	SPEC	OTHR		Someone that cares and knows need of elderly. I heard a local doctor say "They are old and going to die anyway" Most people I know goes to Topeka for health care because that's where they end up after local care bleeds them dry of there money and problem still not solved. So they send you to Topeka or KC. Might as well go here first.				
1144	Good	SPEC			specialist				
1122		SPEC	DOCS		Specialist, Medical.				
1103	Good	SPEC			Specialists to see patints at local clinic				
1208	Poor	SPEC	OTHR	вн	We need a geriatric specialist, physicians who care about their patients, and better mental health providers.				

	KEY - CHNA Op
Code	HC Themes
ACC	Access to Care
AGE	Aging (Senior Care / Assistance)
AIR ALC	Air Quality
ALC	Alcohol
ALCU	Underage Drinking
ALT	Alternative Medicine
ALZ	Alzheimers
AMB	Ambulance Service
AUD	Auditory
BACK BD	Back / Spine Blood Drive
BH	Mental Health Services
BIRT	Low Birth Weight
BRST	Breastfeeding
CANC	Cancer
CHEM	Chemotherapy
CHIR	Chiropractor
CHRON	Chronic Diseases
СОММ	Communication
DENT	Dentists
DIAB	Diabetes
DIAL	Dialysis
DOCS	Physicians
DOH	Public Health Department
DRUG	Substance Abuse (Drugs / Rx)
ECON	Economic Development
EMRM	Emergency Room
EMS	EMS
EYE	Eye Doctor / Optometrist
FAC FAM	Facility Family Planning Services
FINA	Financial Aid
FIT	Fitness / Exercise
FLU	Pneumonia / Flu
FOOT	Podiatrist
GEN	General Practioner
GOV	Government
H2O	Water Quality
HEM	Hemotologist
HH	Home Health
HIV	HIV / AIDS
HIV HOSP	Hospice
HRT	Heart Care
INSU	Uninsured/Underinsured
IP	Inpatient Services
KID	Child Care
LEAD	Lead Exposure
MAMO	Mammogram
NEG	Neglect
NH	Nursing Home
NUTR	Nutrition
OBES	Obesity Output Services
OP	Outpatient Services
OTHE	Oral Surgery Other
OTHR OZON	Ozone
PAIN	Pain Management
PHAR	Pharmacy
PNEO	Prenatal
POV	
PREV	Preventative Healthcare
I I LL V	

CODE	Physician Specialty
OODL	Primary Care:
FP	Family Practice
IM	Internal Medicine
OBG	Obstetrics/Gynecology
PEDS	Pediatrics
PEDS	Pediatrics
	Madiaina Chaoialiata
A11	Medicine Specialists: Allergy/Immunology
ALL	
CARD	Cardiology
DERM	Dermatology
ENDO	Endocrinology **
GAS	Gastroenterology
ONC	Oncology/RADO
IFD	Infectious Diseases
NEP	Nephrology **
NEU	Neurology
PSY	Psychiatry
PUL	Pulmonary
RHE	Rheumatology
	Surgery Specialists:
SUR	General Surgery
NEUS	Neurosurgery
ОРТН	Ophthalmology
ORTH	Orthopedics
ENT	Otolaryngology (ENT)
PLAS	Plastic/Reconstructive
VAST	Thoracic/Cardiovascular/Vascular
URL	Urology
	, ,
	Hospital Based:
AES	Anesthesia/Pain
EMER	Emergency
RAD	Radiology
PATA	Pathology
NEO	Neonatal/Perinatal * ABP 06
PHY	Physical Medicine/Rehab
	y siem meatemen tollab
	Adll Cadaa.
	Ad'l Codes:
PRIM	Primary Care
PROS	Prostate
REC	Recreation
RESP	Respiratory Disease
SMOK	Smoking
SNUR	School Nurse
SPEC	Specialist Physician care
SS	Social Services
STD	Sexually Transmitted Diseases

Primary Care
Prostate
Recreation
Respiratory Disease
Smoking
School Nurse
Specialist Physician care
Social Services
Sexually Transmitted Diseases
Medical Staff
Stroke
Suicide
Thyroid
Tobacco Use
Teen Pregnancy
Transportation
Trauma
Vaccinations
Abuse / Violence
Wait Times
Wellness Education
WIC Progam

CHNA report questions contact :



Vince Vandehaar, MBA

VVV Marketing & Development INC.

Adjunct Professor / Professional Consulting
Services

601 N Mahaffie, Olathe, KS 66061
(913) 302-7264 (C)
vmlvandehaar@aol.com
LinkedIn: vandehaar
http://sites.google.com/site/vvvresearchdevelo
pment/